

text

pic

text



pic

pic



The diagram illustrates two separate components. Each component consists of a rectangular box labeled 'pic' in red text, positioned above a black text label 'text'. The two components are positioned side-by-side, with no connecting lines between them.

pic




text	text	text
------	------	------


text	text	text
------	------	------

text	text	text
------	------	------

pic



pic



A diagram showing a single row of a table. The row is represented by a horizontal rectangle divided into three equal-width sections by two vertical lines. Each section contains the word "text" centered within it.

text	text	text
------	------	------

text	text	text
------	------	------

text

footer