

Version 2.0



Q.A.C.F.

Card Game Suite

User's Guide

Contents

ABOUT P.A.C.E CARD GAME SUITE.....	4
MINIMUM SYSTEM REQUIREMENTS	4
INSTALLATION AND SETUP	4
CONTRIBUTORS	4
P.A.C.E CARD GAME SUITE MAIN MENU	5
THE CARD GAMES	5
WAR.....	6
The Objective	6
How to Play.....	6
BLACKJACK	8
The Objective	8
How to Play.....	8
CONCENTRATION.....	10
The Objective	10
How to Play.....	10
HIGH OR LOW.....	11
The Objective	11
How to Play.....	11
THIRTY-ONE.....	12
The Objective	12
How to Play.....	12
Solitaire	13
The Objective	13
How to Play.....	13
IN-GAME MENUS.....	14
Menu Options	14
New Game.....	14
Save Game	14
Load Game	14
How to Play.....	15
High Scores	15

Return to main menu	15
CONTACT US	15

Table of Figures

Figure 1 - P.A.C.E Card Game Suite Main Menu	5
Figure 2 - P.A.C.E. War Battles.....	6
Figure 3 - P.A.C.E. It's War!	7
Figure 4 - The Blackjack Table	9
Figure 5 - Concentration Board.....	10
Figure 6 - High or Low	11
Figure 7 - Thirty-One Table.....	12
Figure 8 - Solitaire Table.....	13
Figure 9 - In-game Menu.....	14

ABOUT P.A.C.E CARD GAME SUITE

P.A.C.E Card Game Suite is a compilation of classic card games sure to provide many hours of entertainment! The suite contains the full versions of War, Concentration, Black Jack, High or Low, Thirty-One, and Solitaire.

MINIMUM SYSTEM REQUIREMENTS

Operating System:	Windows 7 / 8 / 10, 64-bit
CPU:	Celeron (2 GHz) or better
Software:	Java SE Runtime Environment (8u101 or later)
Memory	65 KB for game file; 10 KB for High Scores file
Input/Output:	Mouse (required), keyboard (optional)

INSTALLATION AND SETUP

The P.A.C.E Card Game Suite is delivered as an executable Java (Jar) file. There is no installation required – just click on the game to get started!

CONTRIBUTORS

GROUP 3:

Alexander Burch – Requirements Lead, Coding

Christy Gilliland – Project and Documentation Lead, Coding

Erik Freburger – Testing Lead

Patrick Smith – Coding and Requirements Lead

P.A.C.E CARD GAME SUITE MAIN MENU

The main menu contains a list of games available in the P.A.C.E Card Game Suite. Click on the game you want to play and a new game window will open. When you are ready to play a different game, simply close the game window and you will be returned to the Main Menu!

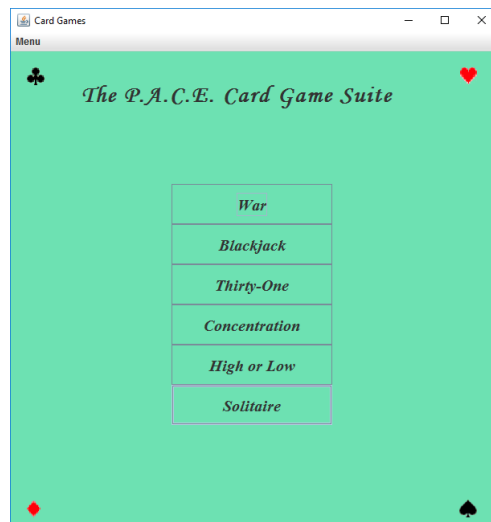


Figure 1 - P.A.C.E Card Game Suite Main Menu

THE CARD GAMES

The P.A.C.E Card Game Suite contains the following games:

- War
- Black Jack
- Concentration
- High or Low
- Thirty-One
- Solitaire.

Each of the games has its own customized window and menus.

WAR

The Objective

The objective of War is to get all 52 cards by winning battles against your opponent. In P.A.C.E Card Game Studio, your AI opponent is customized to be a random player.

How to Play

Card Rank, from the highest to the lowest: K, Q, J, 10, 9, 8, 7, 6, 5, 4, 3, 2, Ace

The deck is split evenly between you and your opponent. Both players will play the top card in their deck at the same time (in P.A.C.E, all you have to do is click the “Battle” button to play your cards and your opponent’s cards). If your card is higher than your opponent’s card, you win that match and the two cards are automatically returned to the bottom of your deck. If you lose, your opponent gets to keep the cards!

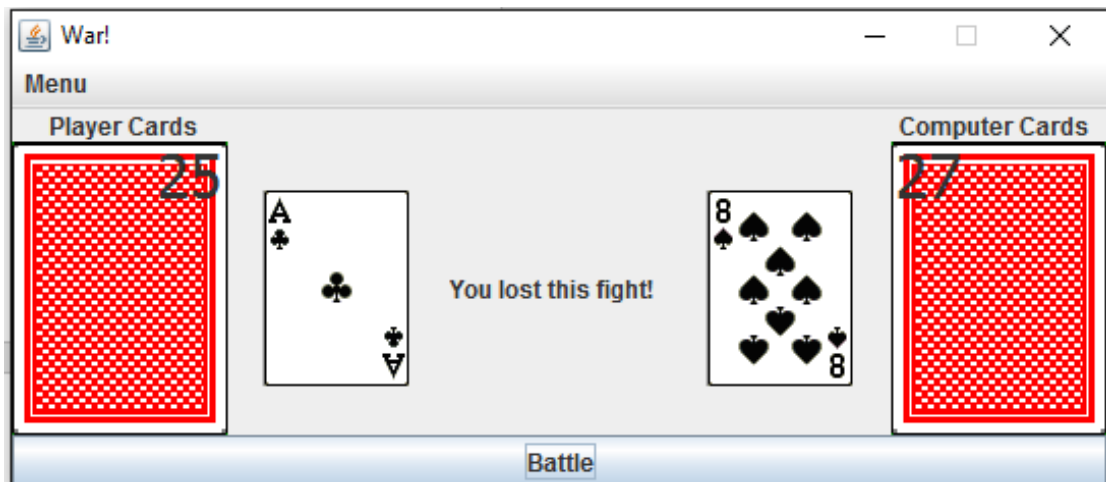


Figure 2 - P.A.C.E. War Battles

In the event of a “tie”, a War is declared! Both players will then play the next three cards in their deck (face down) and a fourth card (known as the “Draw!”) is played face up. If

your Draw card is higher than your opponent's Draw card, you won the battle and you get to keep all of the cards in play. If it is not, your opponent keeps all of the cards.

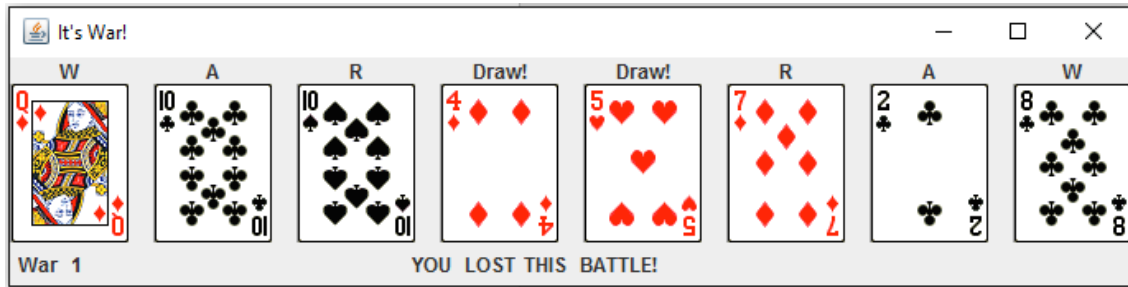


Figure 3 - P.A.C.E. It's War!

In the event of a tie, a War Battle is repeated. If War is declared and a player does not have enough cards to battle with, the game will automatically determine how many cards are left and customize the number of cards drawn.

When one player succeeds in getting all 52 cards, they win!

BLACKJACK

The Objective

The objective of Blackjack is to beat the dealer by getting the highest scoring hand without exceeding 21. In P.A.C.E Card Game Studio, your AI dealer is customized to be a random player.

How to Play

Card Values: Aces can have a value of either one or eleven. Face cards are worth 10, and all other cards are worth their face value.

You will start with a \$1,000 bank balance for each new game. Possible bet amounts are: \$1, \$5, \$25, and \$100.

The dealer and the player will be dealt two cards: one up, one down. The player goes first. If you choose to “Hit”, you will receive another card. Continue to do this until you get 21 (or as close as possible without going over 21). If the value of your cards exceeds 21, it is a bust and the hand is over. If you choose to “Stand”, the dealer must hit if the dealers hand value is less than 17. In the case of a tie, the dealer wins.

In P.A.C.E Black Jack, you have the option to “split” your hand if you are initially dealt two of the same cards. Your bet is doubled and you will receive two more cards to form two separate hands. The basic rules still apply for each hand.

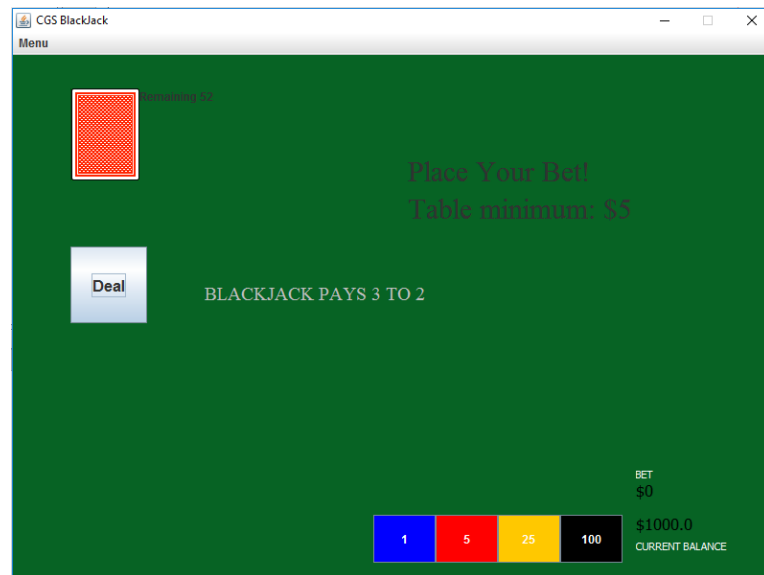


Figure 4 - The Blackjack Table

If your initial hand has a ten-card and an ace, and the dealer's hand does not, you automatically win the hand! This is called "Blackjack".

CONCENTRATION

The Objective

The object of Concentration is to turn over pairs of matching cards. There is no AI opponent in a game of Concentration.

How to Play

Concentration is played with 30 cards (15 pairs). To play, click on any two cards. If the two cards match, they will be highlighted in gray. If they do not, they will flip back over. Continue until you have matched all 15 pairs. See if you can beat your high score by matching all pairs in the least number of moves!

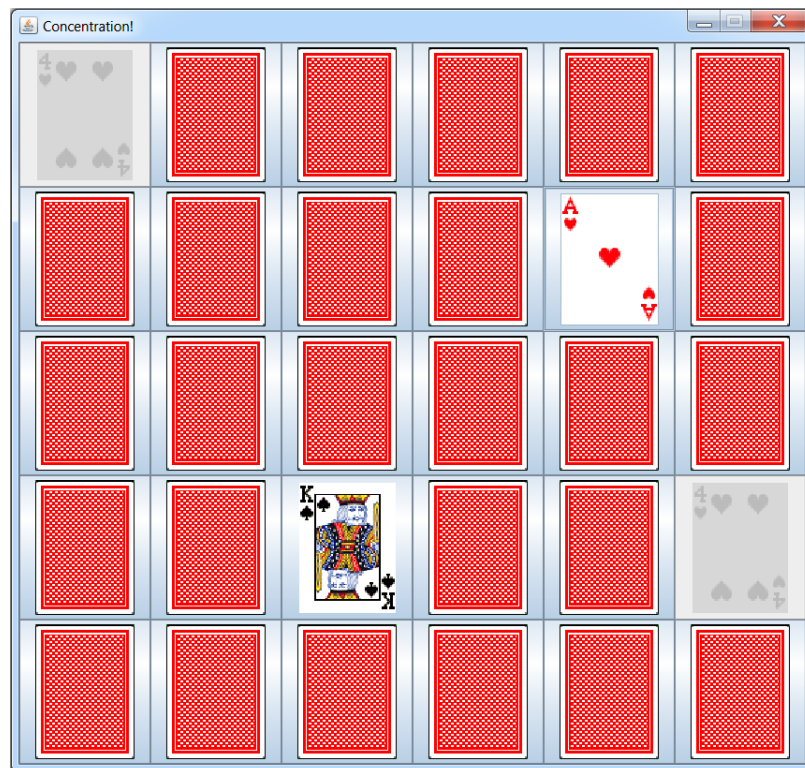


Figure 5 - Concentration Board

HIGH OR LOW

The Objective

The objective of High or Low is to guess whether the next card is higher or lower than the current face up card. There is no AI opponent in a game of High or Low.

How to Play

Card Rank, from the highest to the lowest: Ace, K, Q, J, 10, 9, 8, 7, 6, 5, 4, 3, 2

High or Low is played with 52 cards. Guess whether the next card is higher or lower than the current face up card. If the next card is equal to the current card, it is counted as a wild and you get the point! Can you score a perfect 51?

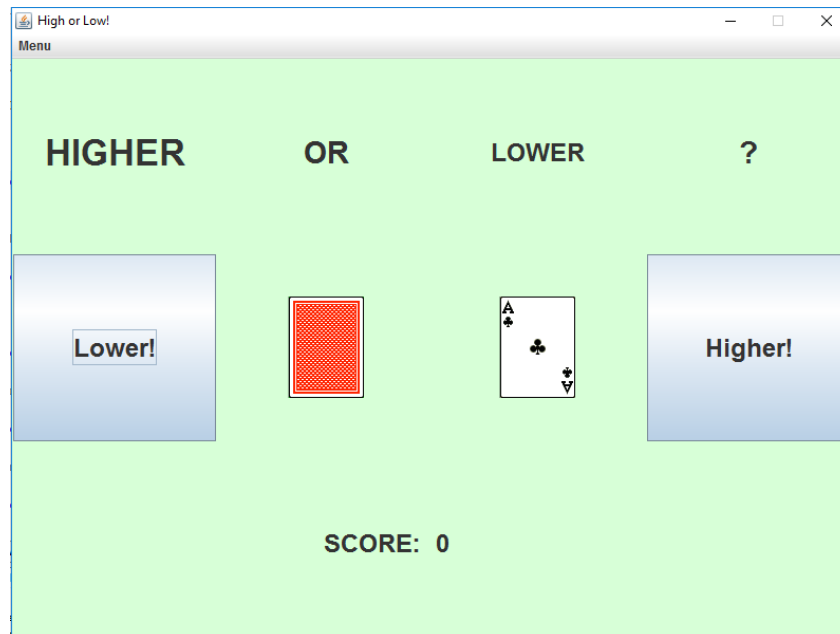


Figure 6 - High or Low

THIRTY-ONE

The Objective

The objective of Thirty-One is to obtain a hand with a value as close as possible to 31 in the same suit. In P.A.C.E Card Game Studio, your AI opponent is customized to be a random player.

How to Play

Card values: Aces are worth 11, face cards are worth 10, and all other cards are worth their face value.

Both players are dealt a hand of 3 cards. When it is your turn, you may choose to pick up from either the stock pile or the discard pile, and then choose a card to discard. At the start of any turn, if you believe you have a winning hand, you may choose to “knock” instead of drawing a card. Your opponent will then have one more chance at picking up and discarding before the hand is scored.

If you have 31, or the closest to 31 without going over, in the same suit...you win!



Figure 7 - Thirty-One Table

SOLITAIRE

The Objective

The objective of Solitaire is build four foundation piles: one for each suit, from the lowest to the highest. In P.A.C.E Card Game Studio, Solitaire is a single player game.

How to Play

Card Rank, from the highest to the lowest: K, Q, J, 10, 9, 8, 7, 6, 5, 4, 3, 2, Ace

P.A.C.E Card Game Studio automatically sets up the same as shown below:

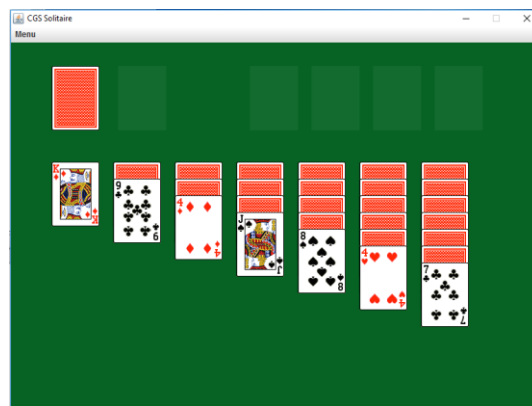


Figure 8 - Solitaire Table

You may start the foundation piles as soon as you uncover the ace of a suit. Continue rearranging the cards, moving only the face up cards. To place a card on top, it must be a different color than the card you are placing it on top of and have a value of one less. As play continues, you may move a card to a foundation pile if it is the next card (in rank order). When you run out of moves, you can use the reserve deck. Three cards will be dealt from the reserve deck and you must use them in order.

Build all four foundation piles to win the game!

IN-GAME MENUS

Every game in the P.A.C.E Card Game Suite has the same menu.

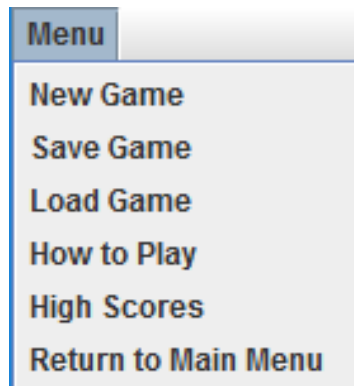


Figure 9 - In-game Menu

Menu Options

New Game

It's simple enough! Click on "New Game" in any game window to start a new game.

Save Game

Clicking on "Save Game" will save your current game. Keep in mind that you can only have one saved state for each game in the P.A.C.E Card Game Suite.

Load Game

Clicking on "Load Game" will load the most recently save game. Keep in mind that you can only have one saved state for each game in the P.A.C.E Card Game Suite.

How to Play

Clicking on “How to Play” will display the basic rules of the game you are currently playing.

High Scores

Clicking on “High Scores” will display the list of your high scores for the game you are currently playing. To see your high scores for another game, access this menu option within that game window.

Return to main menu

Clicking on “Return to main menu” will close the current game screen and return to the main menu. Clicking on the “X” in the upper right corner will also close the current game screen and return to the main menu.

CONTACT US

For more information or to report a bug, please contact us at PACE@notarealemail.com.