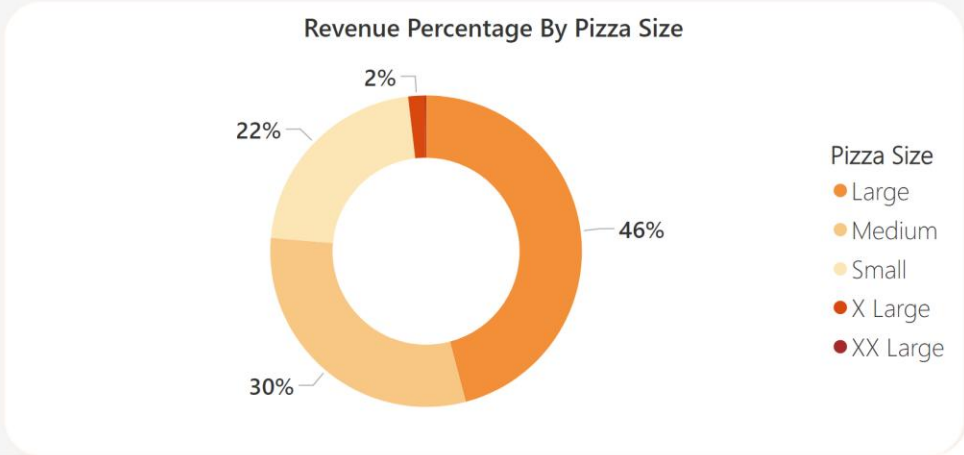
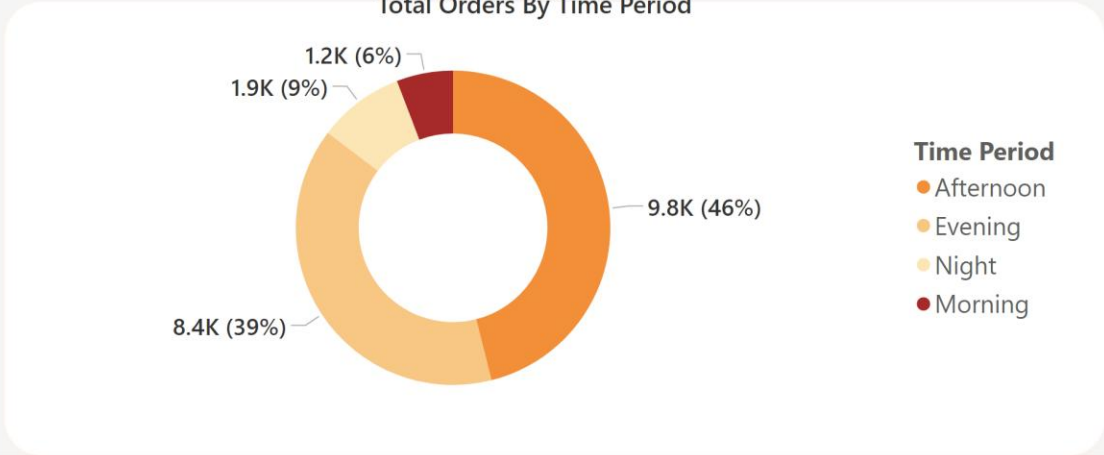
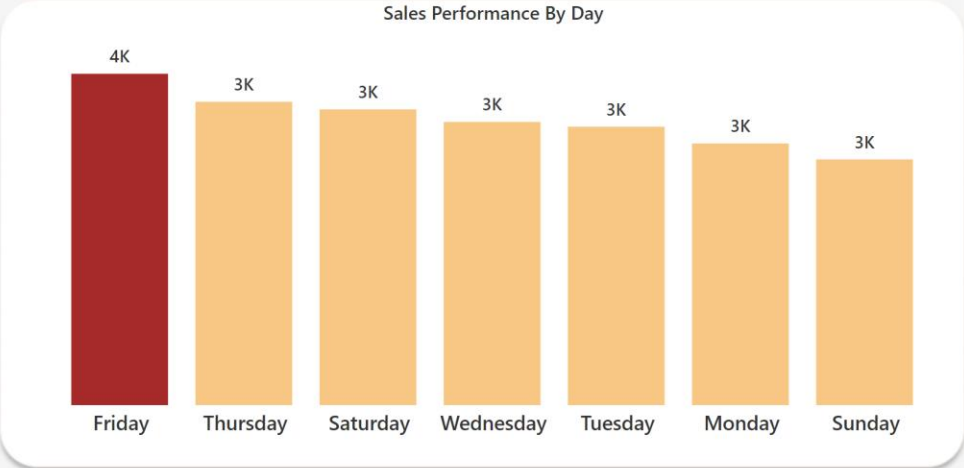
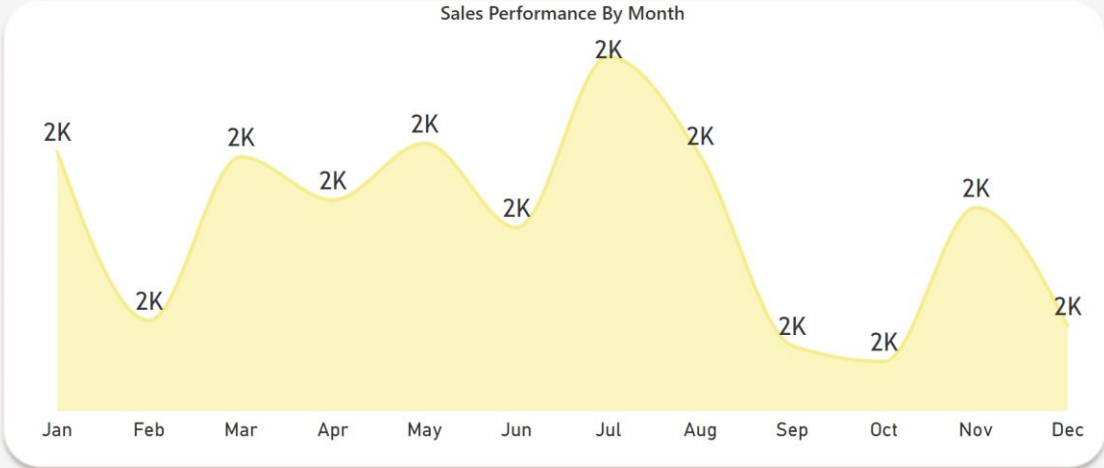
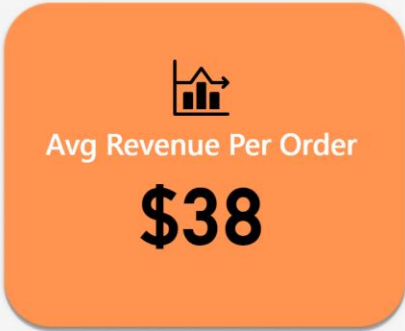



Pizza Sales Dashboard

Total Revenue	Total Quantity	Total Orders
---------------	----------------	--------------



Pizza Analysis



Total Transition

49K



Avg Pizza Sold

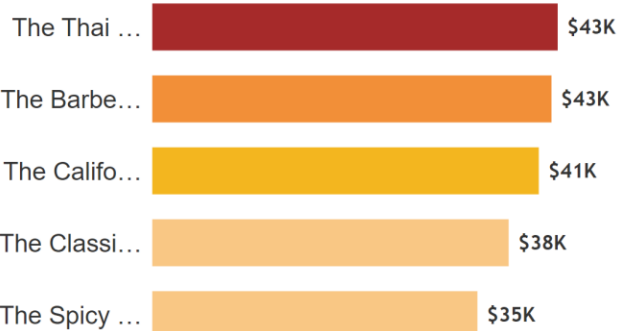
2



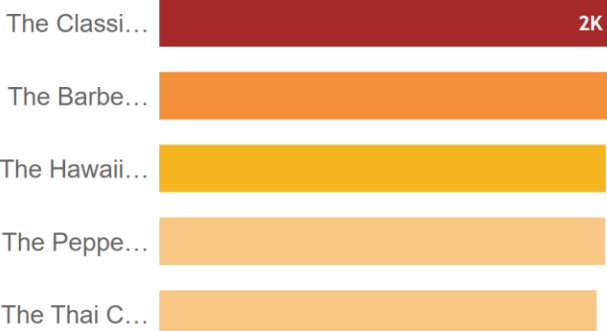
Avg Unit Price

\$16.49


Top 5 Pizza By Revenue



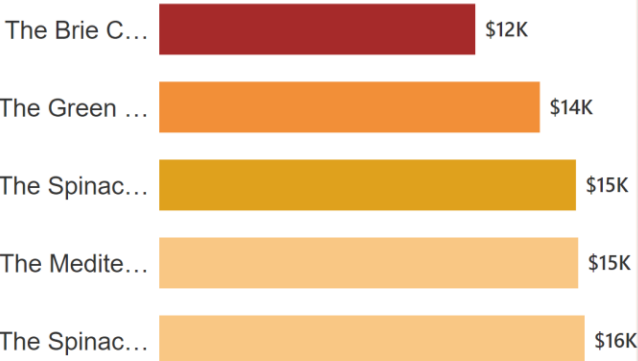
Top 5 Pizza By Quantity



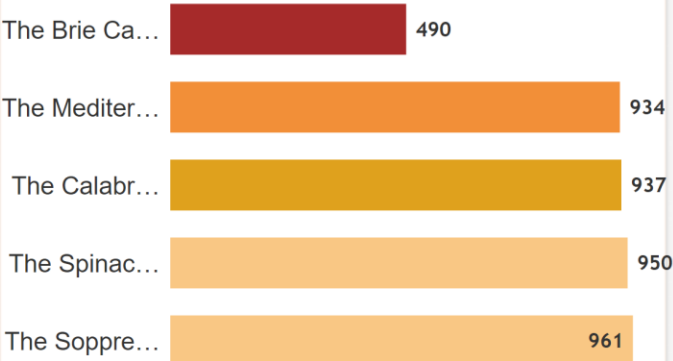
Top 5 Pizza By Order



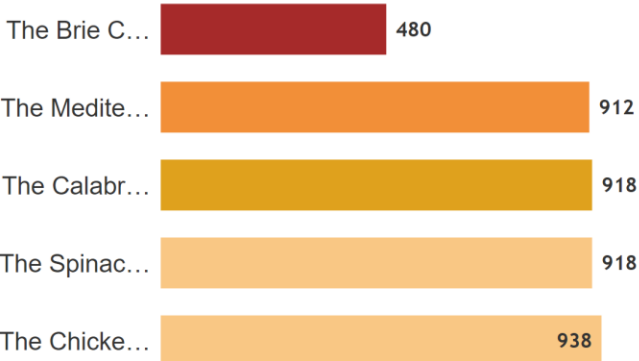
Bottom 5 Pizza By Revenue



Bottom 5 Pizza By Quantity

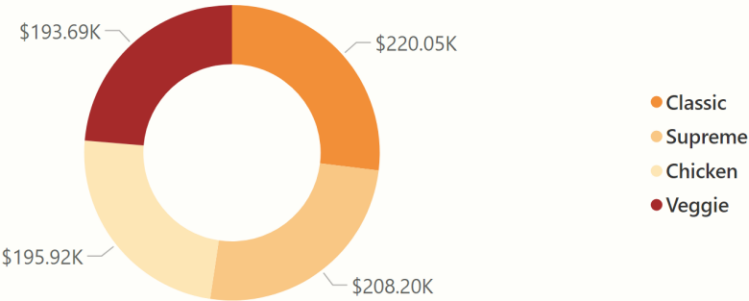


Bottom 5 Pizza By Orders



Product Level Analysis

Total Revenue by Pizza Category



Time Period

- ☐ Night
- ☐ Morning
- ☐ Evening
- ☐ Afternoon

Pizza Size

- ☐ Large
- ☐ Medium
- ☐ Small
- ☐ X Large
- ☐ XX Large

Pizza Category		Total Revenue	Total Quantity	Total Orders	% Total revenue
<input type="checkbox"/>	Chicken	\$196K	11K	9K	23.96%
<input type="checkbox"/>	The Barbecue Chicken Pizza	\$43K	2K	2K	5.23%
	Large	\$21K	1K	1K	2.52%
	Medium	\$16K	1K	1K	1.96%
	Small	\$6K	0K	0K	0.75%
<input type="checkbox"/>	The California Chicken Pizza	\$41K	2K	2K	5.06%
<input type="checkbox"/>	The Chicken Alfredo Pizza	\$17K	1K	1K	2.07%
<input type="checkbox"/>	The Chicken Pesto Pizza	\$17K	1K	1K	2.04%
<input type="checkbox"/>	The Southwest Chicken Pizza	\$35K	2K	2K	4.24%
<input type="checkbox"/>	The Thai Chicken Pizza	\$43K	2K	2K	5.31%
<input type="checkbox"/>	Classic	\$220K	15K	11K	26.91%
<input type="checkbox"/>	The Big Meat Pizza	\$23K	2K	2K	2.81%
<input type="checkbox"/>	The Classic Deluxe Pizza	\$38K	2K	2K	4.67%
<input type="checkbox"/>	The Greek Pizza	\$28K	1K	1K	3.48%
<input type="checkbox"/>	The Hawaiian Pizza	\$32K	2K	2K	3.95%
<input type="checkbox"/>	The Italian Capocollo Pizza	\$25K	1K	1K	3.07%
<input type="checkbox"/>	The Napolitana Pizza	\$24K	1K	1K	2.95%
<input type="checkbox"/>	The Pepperoni Pizza	\$30K	2K	2K	3.69%
<input type="checkbox"/>	The Pepperoni, Mushroom, and Peppers Pizza	\$19K	1K	1K	2.30%
<input type="checkbox"/>	Supreme	\$208K	12K	9K	25.46%
<input type="checkbox"/>	The Brie Carre Pizza	\$12K	0K	0K	1.42%
<input type="checkbox"/>	The Calabrese Pizza	\$16K	1K	1K	1.95%
<input type="checkbox"/>	The Italian Supreme Pizza	\$33K	2K	2K	4.09%
<input type="checkbox"/>	The Borneo Salami Pizza	\$22K	1K	1K	2.73%
	Total	\$818K	50K	21K	100.00%