

HR Analytics - Employee Overview Dashboard



257
Male



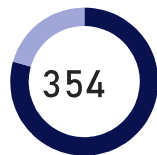
189
Female

Total Employee's



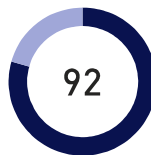
446

Active Employee's



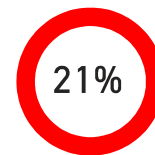
354

Attrition



92

Attrition Rate



21%

Employee's Average Age

37

Average Monthly Income

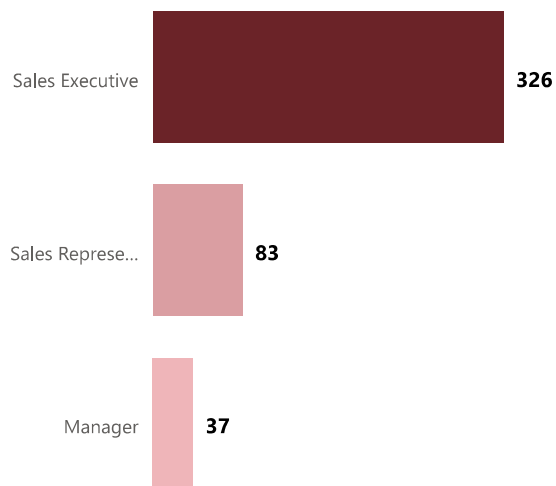
6959

Filter By Gender


Female

Male

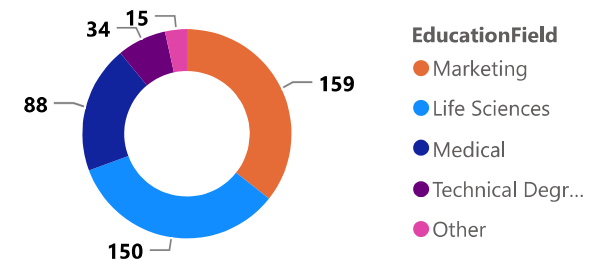
Count of Employee's by JobRole



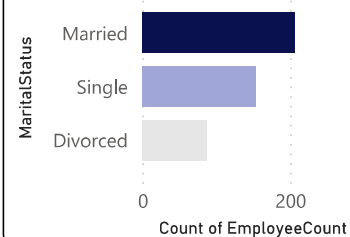
Count of Active Employee's by Department



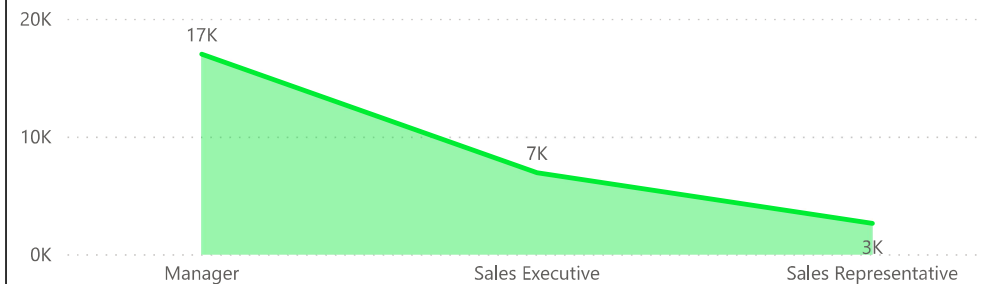
Count of Employee's by EducationField



Count of Employee's by Marital Status



Average Monthly Income by Job Role



Filter By Department

Human Resources

Research & Development

Sales

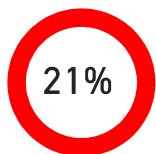


HR Analytics -Attrition Analysis Dashboard

Attrition



Attrition Rate



54

Male



38

Female

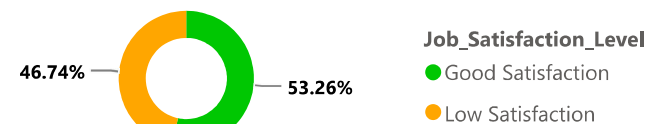
Average Year's At Company

6

Average Monthly Salary

6K

Attrition by Job_Satisfaction




Attrition Count by Department

92

Sales

Attrition Count by JobRole

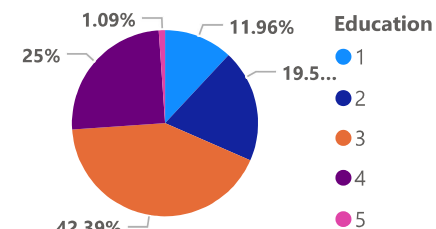


Sales Executive

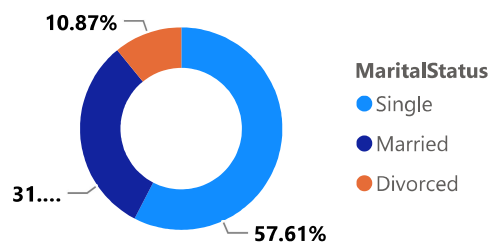
Sales Representative

Manager

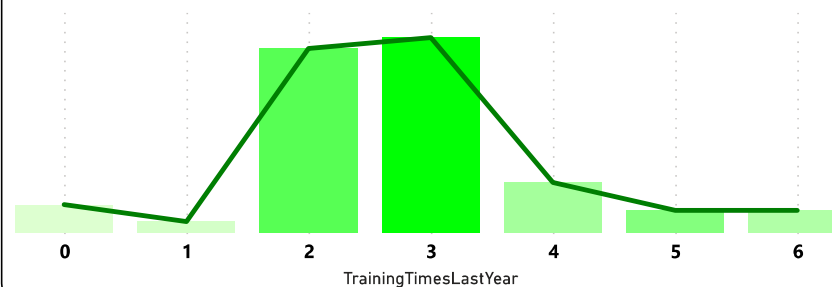
AttritionCount by Education



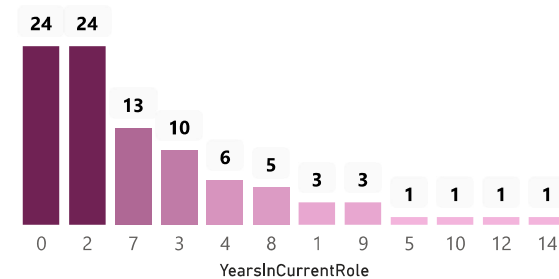
Attrition Count by MaritalStatus



Attrition by TrainingTimesLastYear



AttritionCount by YearsInCurrentRole



Filter By Department

Human Resources

Research &
Development

Sales

Filter By Gender

Female

Male