

# Overview of Sales Report 2014-2017

Record Count  
**1,634**  
No data

Total Sales  
**449.5K**  
No data

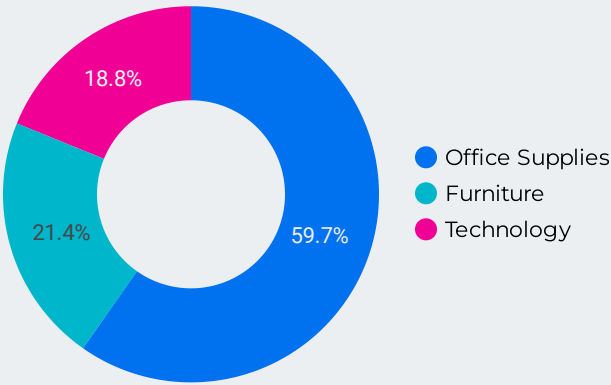
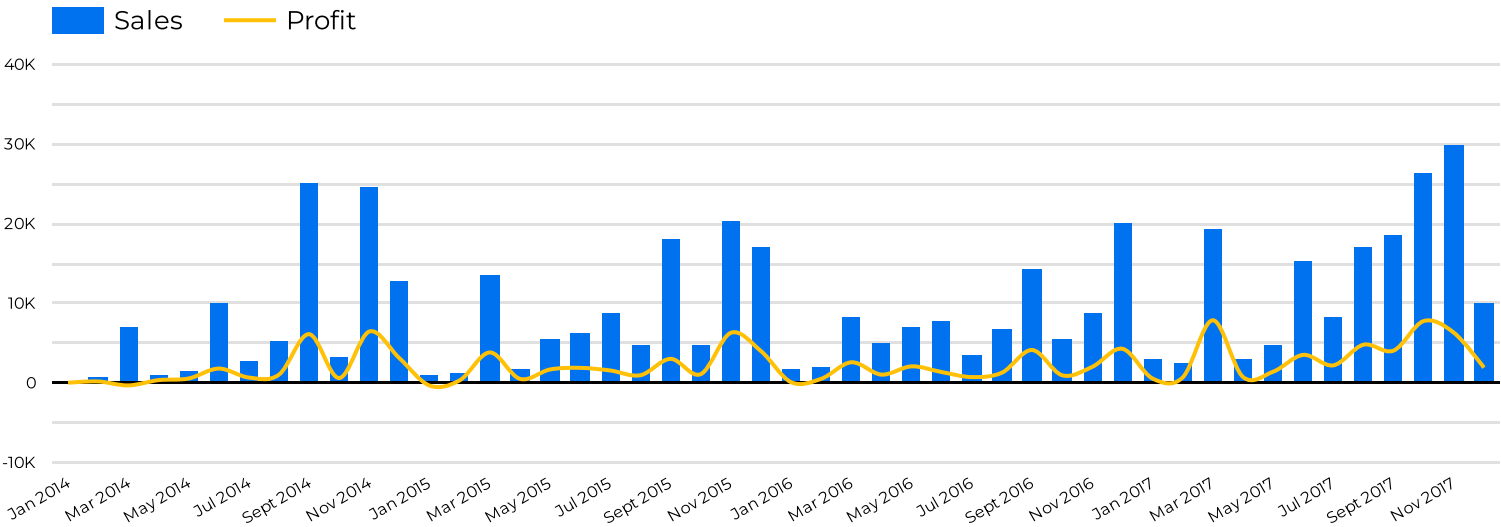
Total Profit  
**107.4K**  
No data

%Profit  
**23.9%**  
No data

Total Quantity  
**6,107**  
No data

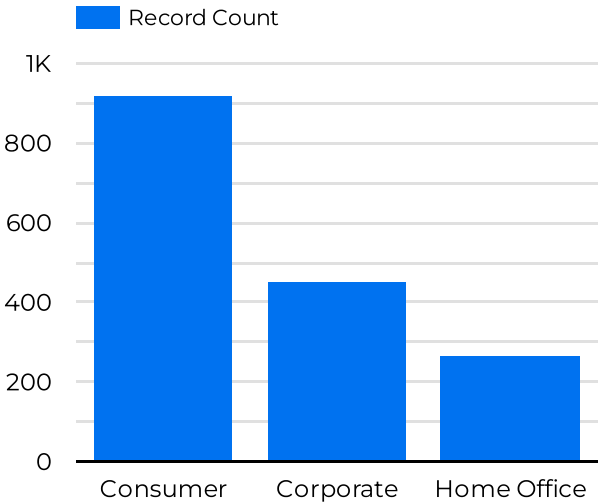
Select date range ▾

State: Washington, New Y... (2) ▾



	Custom...	Post...	State	City	Sales	Record Count	Avg Sales	Avg Profit
1.	Irene Ma...	98103	Washi...	Seattle	407.976	1	407.98	132.59
2.	Janet M...	10024	New Y...	New ...	15.26	1	15.26	6.26
3.	Janet M...	10024	New Y...	New ...	1029.95	1	1,029.95	298.69
4.	Ted Butt...	12180	New Y...	Troy	208.56	1	208.56	52.14
5.	Ted Butt...	12180	New Y...	Troy	32.4	1	32.4	15.55
6.	Ted Butt...	12180	New Y...	Troy	319.41	1	319.41	7.1
7	Ted Butt	12180	New Y	Trov	14.56	1	14.56	6.99

1 - 100 / 1634 < >



# Overview of Sales Report 2014-2017

Segment ▼

