

BANK LOAN REPORT | SUMMARY



Summary

Overview

Details

Address St...

All

Grade

All

Purpose

All

<div>Total Loan Applications</div> <div>38.6K</div> <div>MTD 4.31K MoM 6.91%</div>	<div>Total Funded Amount</div> <div>\$435.8M</div> <div>MTD \$54.0M MoM 13.04%</div>	<div>Total Amount Received</div> <div>\$473.1M</div> <div>MTD \$58.1M MoM 15.84%</div>	<div>Avg Interest Rate</div> <div>12.05%</div> <div>MTD 12.36% MoM 3.47%</div>	<div>Avg DTI</div> <div>13.33%</div> <div>MTD 13.67% MoM 2.73%</div>
--	--	--	--	--

GOOD LOAN ISSUED

Good Loan Applications

33.2K

Good Loan Funded Amount

\$370.2M

Good Loan Total Received

\$435.8M

BAD LOAN ISSUED

Bad Loan Applications

5.3K

Bad Loan Funded Amount

\$65.5M

Bad Loan Total Received

\$37.3M

LOAN STATUS							
Loan Status	Total Loan Applications	Total Funded Amount	Total Amount Received	MTD Funded Amount	MTD Amount Received	Avg Interest Rate	Avg DTI
Current	1098	\$1,88,66,500	\$2,41,99,914	\$39,46,625	\$49,34,318	15.1%	14.7%
Charged Off	5333	\$6,55,32,225	\$3,72,84,763	\$87,32,775	\$53,24,211	13.9%	14.0%
Fully Paid	32145	\$35,13,58,350	\$41,15,86,256	\$4,13,02,025	\$4,78,15,851	11.6%	13.2%
Total	38576	\$43,57,57,075	\$47,30,70,933	\$5,39,81,425	\$5,80,74,380	12.0%	13.3%

BANK LOAN REPORT | OVERVIEW



Summary

Overview

Details

Select Mea... ▾

Total Funded... ▾

Address St... ▾

All ▾

Grade ▾

All ▾

Purpose ▾

All ▾

Total Loan Applications

38.6K

MTD
4.31K

MoM
6.91%

Total Funded Amount

\$435.8M

MTD
\$54.0M

MoM
13.04%

Total Amount Received

\$473.1M

MTD
\$58.1M

MoM
15.84%

Avg Interest Rate

12.05%

MTD
12.36%

MoM
3.47%

Avg DTI

13.33%

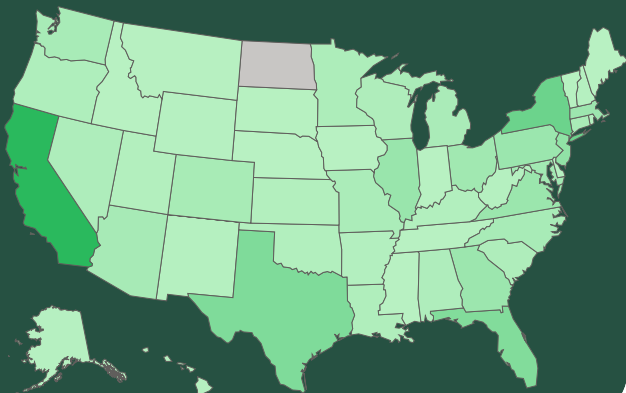
MTD
13.67%

MoM
2.73%

Total Funded Amount by Month

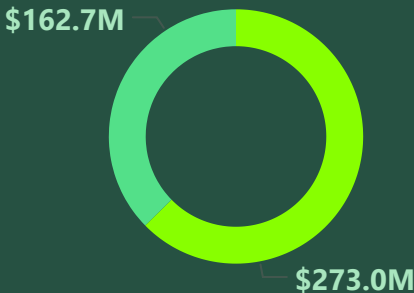


Total Funded Amount by State




Total Funded Amount by Term

● 36 months ● 60 months



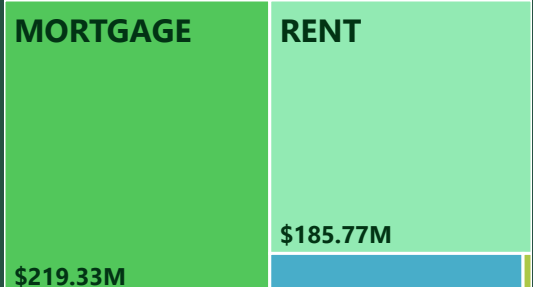
Total Funded Amount by Employee Length



Total Funded Amount by Purpose



Total Funded Amount by Home Ownership



BANK LOAN REPORT | DETAILS



Summary

Overview

Details

Select Mea... ▾

Total Funded... ▾

Address St... ▾

All ▾

Grade ▾

All ▾

Purpose ▾

All ▾

Total Loan Applications

38.6K

MTD
4.31K

MoM
6.91%

Total Funded Amount

\$435.8M

MTD
\$54.0M

MoM
13.04%

Total Amount Received

\$473.1M

MTD
\$58.1M

MoM
15.84%

Avg Interest Rate

12.05%

MTD
12.36%

MoM
3.47%

Avg DTI

13.33%

MTD
13.67%

MoM
2.73%

ID	Purpose	Home Ownership	Grade	Sub Grade	Issue Date	Total Funded Amount	Interest Rate	Sum of Installment	Total Amount Received
164346	other	RENT	A	A4	07 November 2021	\$500	8.07%	\$15.69	\$565
312505	other	MORTGAGE	B	B2	08 March 2021	\$500	9.76%	\$16.08	\$579
216698	small business	MORTGAGE	B	B5	08 January 2021	\$500	10.46%	\$16.25	\$526
242695	vacation	MORTGAGE	B	B5	08 January 2021	\$500	10.71%	\$16.31	\$580
211133	other	RENT	C	C3	08 January 2021	\$500	11.41%	\$16.47	\$583
520264	other	RENT	A	A3	10 May 2021	\$1,000	7.14%	\$19.87	\$1,180
555777	Debt consolidation	MORTGAGE	A	A5	10 July 2021	\$1,000	7.88%	\$20.22	\$1,213
667850	Debt consolidation	MORTGAGE	B	B2	11 February 2021	\$1,000	10.00%	\$21.25	\$1,151
832773	car	MORTGAGE	B	B3	11 August 2021	\$1,000	10.99%	\$21.74	\$1,236
547294	Debt consolidation	MORTGAGE	B	B3	10 July 2021	\$1,000	11.12%	\$21.81	\$1,200
787054	car	MORTGAGE	B	B4	11 June 2021	\$1,000	11.49%	\$21.99	\$1,264
872700	credit card	MORTGAGE	B	B5	11 September 2021	\$1,000	11.99%	\$22.24	\$1,243
311591	credit card	RENT	A	A1	08 March 2021	\$725	7.37%	\$22.51	\$777
724995	vacation	MORTGAGE	C	C1	11 April 2021	\$1,000	12.68%	\$22.59	\$1,355
725372	small business	RENT	C	C2	11 April 2021	\$1,000	13.06%	\$22.79	\$1,007
629484	Debt consolidation	MORTGAGE	C	C4	10 December 2021	\$1,000	13.35%	\$22.94	\$1,376
687877	moving	RENT	C	C4	11 March 2021	\$1,000	13.80%	\$23.17	\$1,211
585462	Debt consolidation	RENT	C	C3	10 September 2021	\$1,000	13.98%	\$23.26	\$1,378
551116	Debt consolidation	RENT	C	C5	22 May 2021	\$700	12.50%	\$22.55	\$810