

118.73M

Sum of Sales

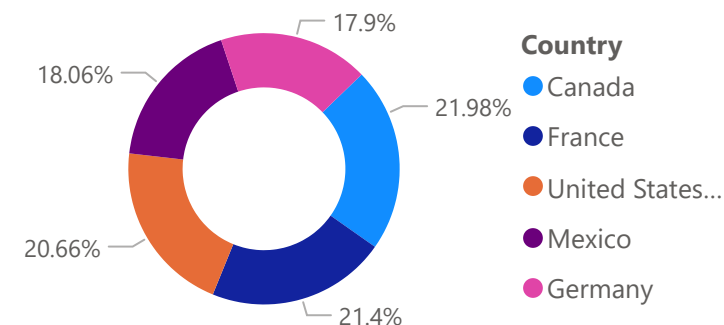
1.13M

Sum of Units Sold

16.89M

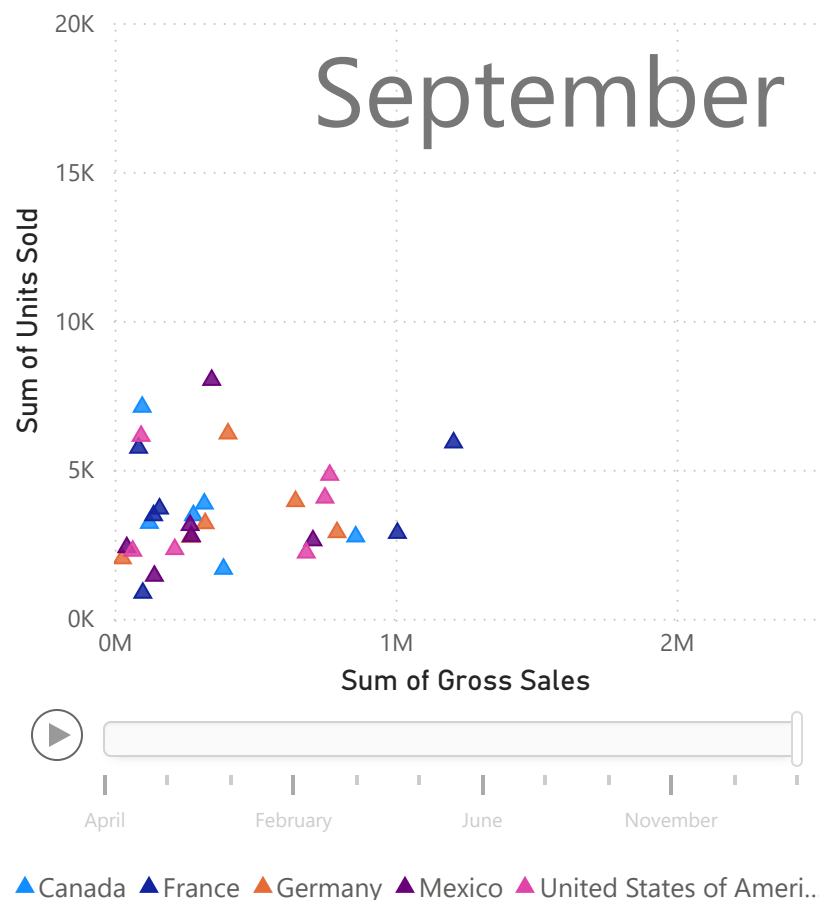
Sum of Profit

Sum of Units Sold by Country

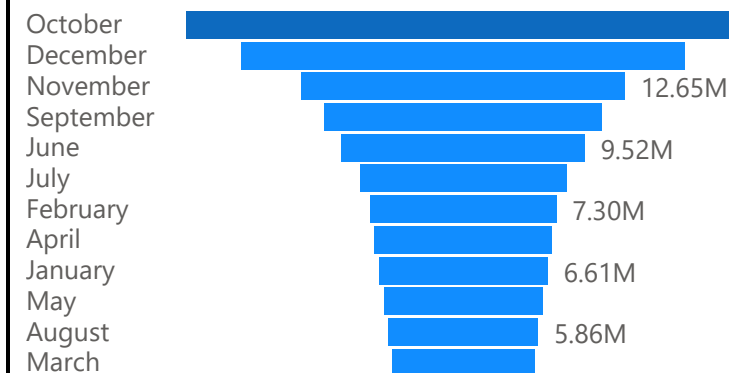


Product Sold by Country

Month Number	Canada	France	Germany
12	9,86,723.63	5,38,652.52	5,47,166.2
11	2,75,550.36	2,65,150.89	2,51,528.4
10	5,03,298.76	9,13,352.52	12,16,931.8
9	2,19,449.82	5,11,762.58	4,18,650.0
8	1,64,931.04	91,657.09	97,093.1
7	2,53,011.29	1,31,731.08	1,24,518.7
6	3,32,921.40	3,33,537.98	3,07,875.2
5	80,499.67	1,56,518.97	2,02,718.0
4	2,39,706.45	1,36,497.20	1,77,399.4
3	83,898.50	1,31,492.75	84,851.5
2	2.50.474.98	3.23.158.46	1.91.747.8
Total	35,29,228.89	37,81,020.78	36,80,388.8



Sum of Sales by Month Name



Sum of Sales by Product and Month

