









































Grade Book												Fired Employee		
		Safety Test	Company	Financial	Drug test	Safety Test	Company	Financial	Drug test					
Points possible		10	20	100	1									
Last Name	First Name													
Gupta	Sukritan		10		19		93		1	100.00%	95.00%	93.00%	100.00%	FALSE
Mahajan	Aman		9		20		24		1	90.00%	100.00%	24.00%	100.00%	TRUE
Srivastava	Ruchika		8		18		100		1	80.00%	90.00%	100.00%	100.00%	FALSE
Bose	Rohan		10		17		90		1	100.00%	85.00%	90.00%	100.00%	FALSE
Andotra	Vari		4		16		98		0	40.00%	80.00%	98.00%	0.00%	TRUE
Gupta	Amu		8		19		99		1	80.00%	95.00%	99.00%	100.00%	FALSE
Sharma	Pranjal		3		20		100		1	30.00%	100.00%	100.00%	100.00%	TRUE
Singh	Rahul		2		13		100		1	20.00%	65.00%	100.00%	100.00%	TRUE
Das	Rajat		7		20		99		0	70.00%	100.00%	99.00%	0.00%	TRUE
Yadav	Rahul		6		18		95		0	60.00%	90.00%	95.00%	0.00%	TRUE
Max			10		20		100		1	100.00%	100.00%	100.00%	100.00%	
Min			2		13		24		0	20.00%	65.00%	24.00%	0.00%	
Average			6.7		18		89.8		0.7	67.00%	90.00%	89.80%	70.00%	

