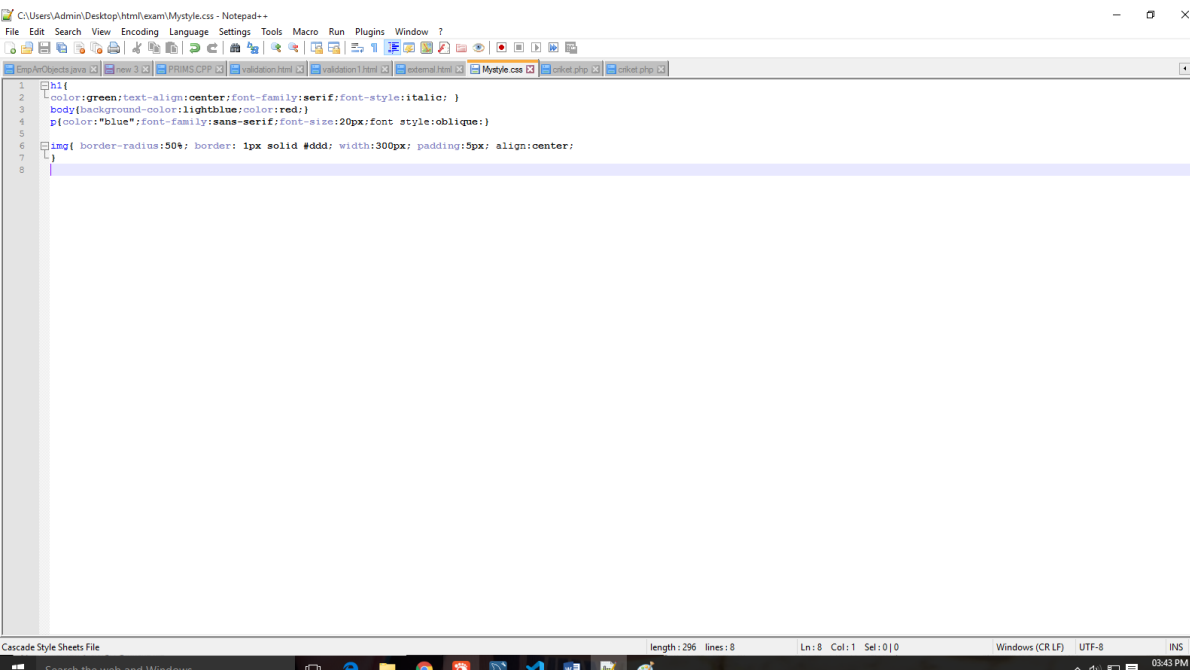


1.create a HTML file by applying the different styles using the external style sheet.

The screenshot shows the Notepad++ application window titled "external.html - Notepad++". The menu bar includes File, Edit, Search, View, Encoding, Language, Settings, Tools, Macro, Run, Plugins, Window, and Help. The toolbar contains various icons for file operations and editing. The tab bar at the top shows several open files: EmpPerObjects.java, new 3, PRMS CPP, validation.html, validation1.html, external.html (active), Mystyle.css, criket.php, and criket.php. The main text area displays the following HTML code:

```
1 <html>  
2 <head>  
3   <title>ICET</title>  
4   <link rel="stylesheet" type="text/CSS" href="mystyle.CSS">  
5 </head>  
6 <body>  
7   <div style="text-align:center"><br>Ilahia College Of  
8 Engineering&Technology</div></div></body></html>  
9 <p>Ilahia College Of Engineering AND Technology is a state-of-the-art engineering college conforming to  
10 international standards. This model engineering college is approved by AICTE vide  
11 and affiliated to APJ Abdul Kalam Technological University.In few years ICET has evolved and achieved recognition as a notable School of Engineering with its competent and committed faculty  
12 a serene atmosphere that complements academic life. ICET has a holistic approach to education where academic training goes hand in hand  
13 with offerings that develop the body,mind and soul to prepare its graduates to be future leaders.</p></div></div>  
14 <a href="table.html"><b>COURSES</b></a>  
15 </div>  
16 </div>  
17 </body>  
18 </html>  
19  
20
```

The status bar at the bottom indicates "Hyper Text Markup Language file", "length : 1,099 lines : 20", "Ln: 16 Col: 11 Sel: 0 | 0", "Windows (CR LF)", "UTF-8", and "INS". The system tray at the very bottom shows the date and time as "03:43 PM 01-07-2020".

C:\Users\Admin\Desktop\html\exam\Mystyle.css - Notepad++

File Edit Search View Encoding Language Settings Tools Macro Run Plugins Window ?

EmpArObjects.java new 3 PRIMS CPP validation.html validation1.html external.html MyStyle.css cricket.php cricket.php

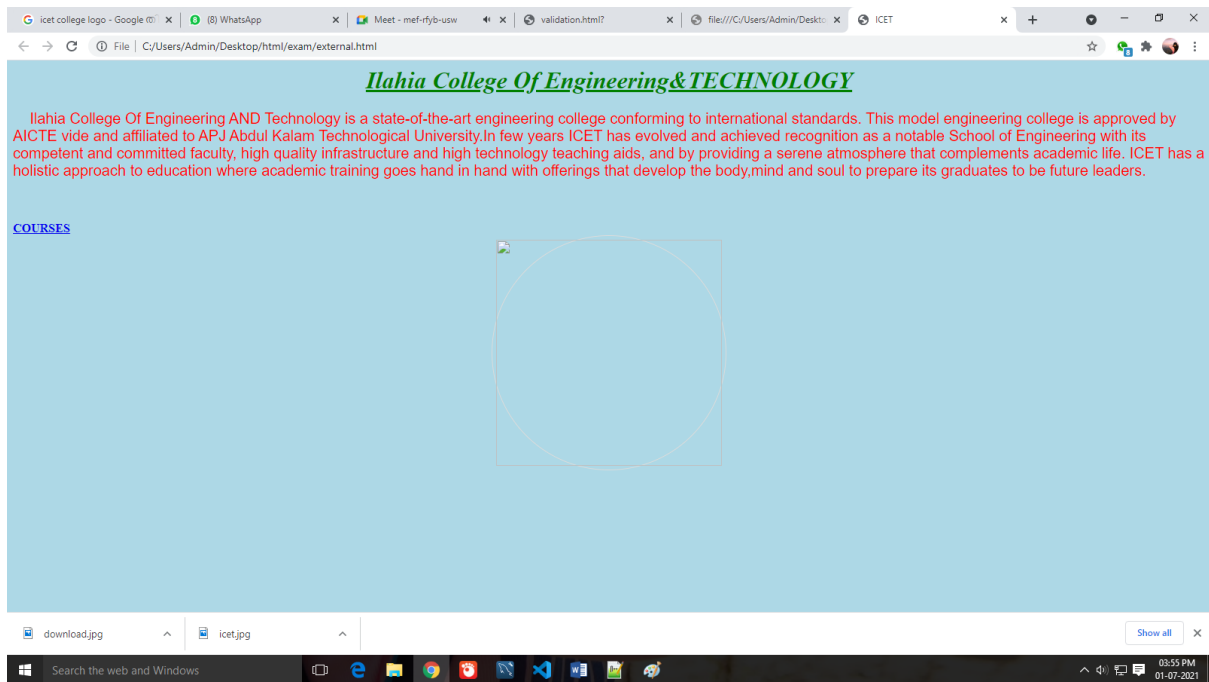
```

1  h1{
2    color:green;text-align:center;font-family:serif;font-style:italic; }
3  body{background-color:lightblue;color:red;}
4    p{color:"Blue";font-family:sans-serif;font-size:20px;font style:oblique;}
5
6  img{ border-radius:50%; border: 1px solid #ddd; width:300px; padding:5px; align:center;
7
8

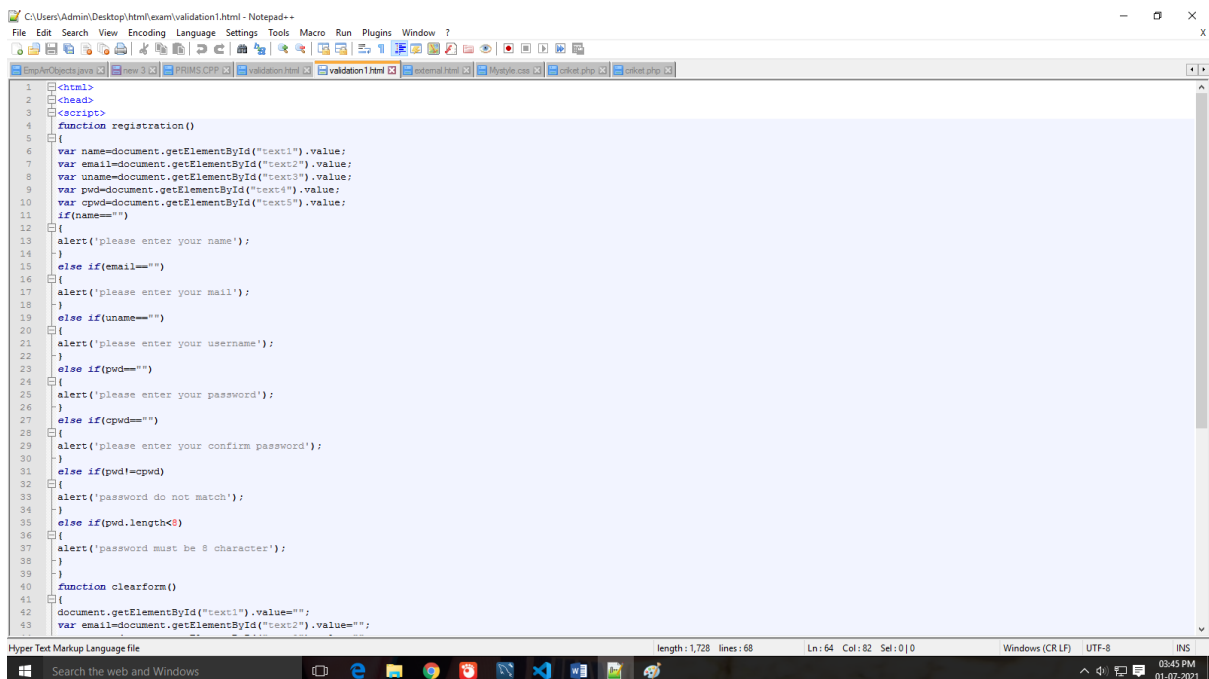
```

Cascade Style Sheets File length: 296 lines: 8 Ln: 8 Col: 1 Sel: 0 | 0 Windows (CR LF) UTF-8 INUS

Search the web and Windows 03:43 PM 01-07-2024



2.create a HTML registration form to validate the form using javascript.



```
C:\Users\Admin\Desktop\html\exam\validation1.html - Notepad++
File Edit Search View Encoding Language Settings Tools Macro Run Plugins Window ?
Empire/Objects.java | new 3 | PRIMS.CPP | validation.html | validation1.html | external.html | mystyle.css | criket.php | criket.php |
26 }
27 else if(cpwd=="")
28 {
29 alert('please enter your confirm password');
30 }
31 else if(pwd!=cpwd)
32 {
33 alert('password do not match');
34 }
35 else if(pwd.length<8)
36 {
37 alert('password must be 8 character');
38 }
39 }
40 function clearform()
41 {
42 document.getElementById("text1").value="";
43 var email=document.getElementById("text2").value="";
44 var uname=document.getElementById("text3").value="";
45 var pwd=document.getElementById("text4").value="";
46 var cpwd=document.getElementById("text5").value="";
47 }
48 </script>
49 </head>
50 <body>
51 <h2 align="center">Create your account</h2>
52 <form align="center">
53 Name:
54 <input type="text" placeholder="enter name" id="text1"/><br><br>
55 EMAIL ID:
56 <input type="email" placeholder="enter email" id="text2"/><br><br>
57 USER NAME:
58 <input type="text" placeholder="enter username" id="text3"/><br><br>
59 PASSWORD:
60 <input type="password" placeholder="enter password" id="text4"/><br><br>
61 CONFIRM PASSWORD:
62 <input type="password" placeholder="enter password" id="text5"/><br><br>
63 <input type="reset" value="Clear Form" onclick="clearform()" id="text6"/>
64 <input type="submit" value="Create Account" onclick="registration()" id="text7"/>
65 </form>
66 </body>
67 </html>
Hyper Text Markup Language file length: 1,728 lines: 68 Ln: 64 Col: 82 Sel: 0 | 0 Windows (CR LF) UTF-8 INS
03:45 PM 01-07-2021
```

icet college logo - Google | (11) WhatsApp | validation.html? | file:///C:/Users/Admin/Desktop/ | ICET | + | 03:46 PM 01-07-2021

Registration Form

Name:

EMAIL ID:

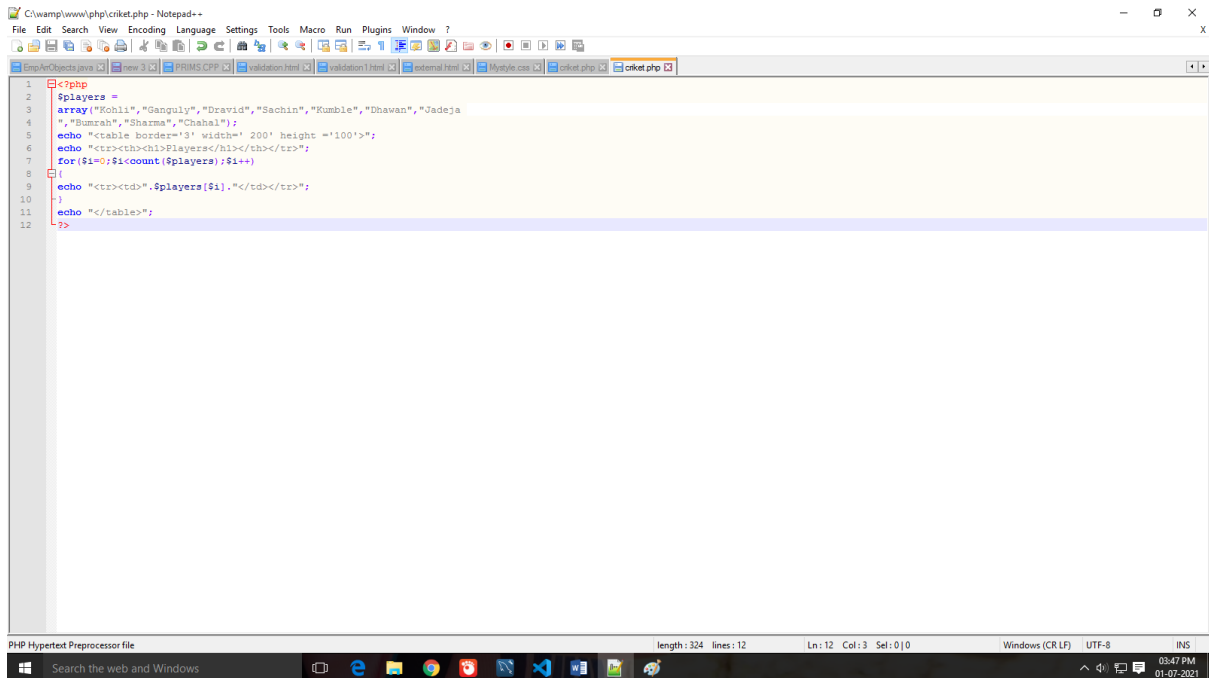
USER NAME:

PASSWORD:

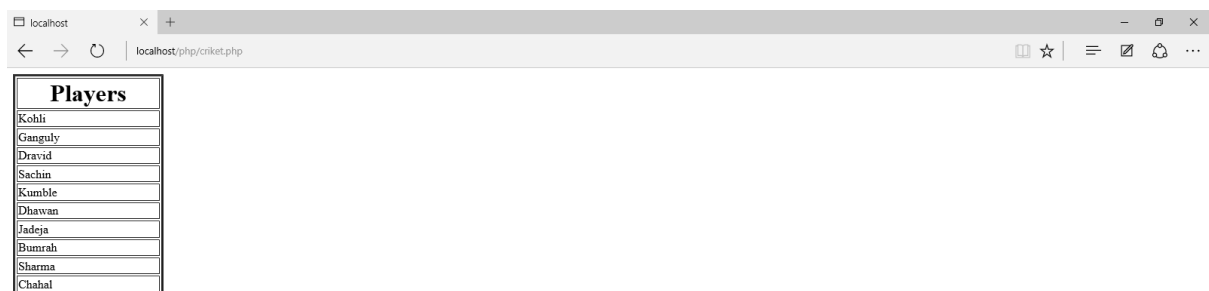
CONFIRM PASSWORD:

download.jpg | icet.jpg | Show all | 03:46 PM 01-07-2021

3. Build a PHP code to store name of indian cricket players in an array and display the same in HTML code.



```
1 <?php
2 $players =
3 array("Kohli","Ganguly","Dravid","Sachin","Kumble","Dhawan","Jadeja
4 ","Bumrah","Sharma","Chahal");
5 echo "<table border='3' width=' 200' height ='100'>";
6 echo "<tr><th>Players</th></tr>";
7 for($i=0;$i<count($players);$i++)
8 {
9 echo "<tr><td>".$players[$i]."</td></tr>";
10 }
11 echo "</table>";
12 ?>
```



Players
Kohli
Ganguly
Dravid
Sachin
Kumble
Dhawan
Jadeja
Bumrah
Sharma
Chahal