

Batch - III

FIRST SEMESTER MCA (2020 SCHEME) Practical Examination.

20MCA:33 - web programming lab

Date: 1-08-2021

Time: 9:30 to 12:30

Submitted by

Anjana.V

ICE 20MCA2012

1. Create a HTML file to link different HTML page which contains images, tables and also link within a page.
2. create an HTML page to change the background colour of every click of the button using javascript event handling.
3. Prepare a electricity bill using php.

Answer

1. Program code

```
<html>
<head>
<title> Home </title>
</head>
<body> <h1 align="center">
<u> Ilahia College of Engineering and Technology </u> <h1> <br> <u>
<p> Ilahia college of Engineering and Technology is a State of the  

    ant engineering college conforming to international standards .  

    It's approved by AICTE and affiliated to APJ Abdul Kalam  

    Technology university . </p>
<h3> i) <u> <a href = "table.html"> Course offered </a> </u> <br>
    ii) <u> <a href = "Image.html"> Photo Gallery </a> </u> </h3>
```

</body>

</html>

Table.html

<html>

<head>

</head>

<body> <table border="1">

<tr>

<th> B.Tech Programmes </th>

<th> Post graduation Programmes </th>

</tr>

<tr> <td> Civil Engineering </td>

<td> Master of Computer application </td> </tr>

<td> MBA </td> </tr>

<tr> <td> Embedded system </td> </tr>

</table>

</body>

</html>

Image.html

<html>

<body>

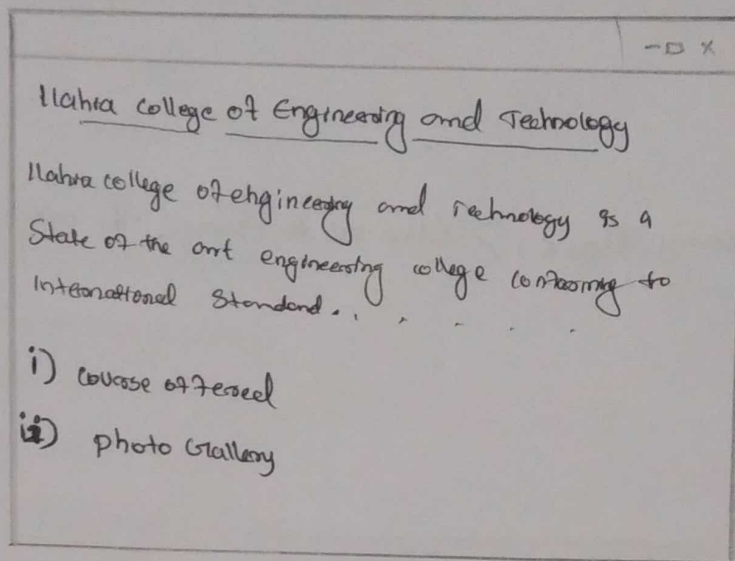
<h1> <u> <i> <center> PHOTO GALLERY </i> </u> </h1> </body>

</center>


</body>

</html>

output



Courses	
B.Tech Programmes	Post Graduate Programs
Civil Engineering	MCA
Computer Science Eng	MBA
Electrical & Electronics Eng	Computer Science Eng
Mechanical Eng.	Embedded system



2.

Program code

```

<html>
<head>
<script>
var n=0;
function changeColor()
{
var colorList = ["red", "blue", "yellow", "violet", "green"];
document.body.style.backgroundColor = colorList[n];

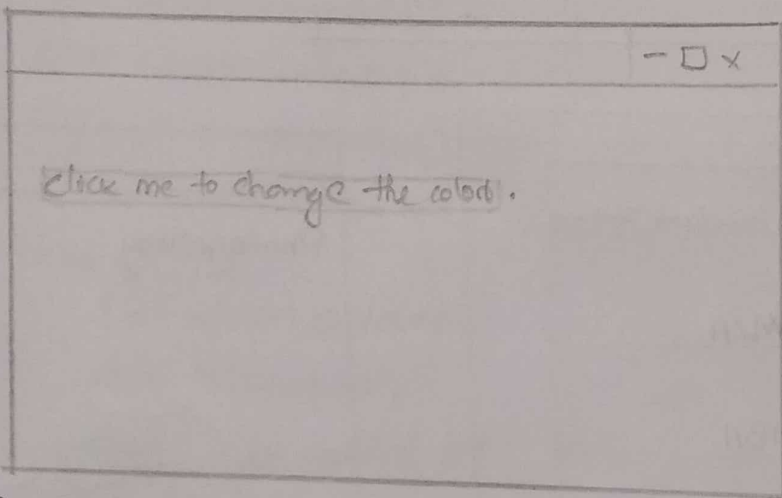
```

```

n++;
if(n > colorList.length - 1)
    n = 0;
}
</script>
</head>
<body>
<button onclick = "changeColor()" > Click me to change the color </button>
</body> </html>

```

output



Program Code

3.

Current bill.html

```

</html>
<body>
<form name = 'form' method = 'post' action = "currentbill.php">
    <center>
        <h2> Electricity Bill </h2>
        Enter the monthly reading: <input type = "text" name = "num_units"> </body>
        <input type = "submit" name = "submit" value = "Submit">
    </center>
</form>
</body>
</html>

```

Current bill.php

<? php

```
$numUnites = $_POST['num-units'];
```

```
if ($numUnites > 500)
```

```
    $bill = $numUnites * 7.50;
```

```
elseif ($numUnites > 400)
```

```
    $bill = $numUnites * 6.70;
```

```
elseif ($numUnites > 350)
```

```
    $bill = $numUnites * 6.50;
```

```
elseif ($numUnites > 300)
```

```
    $bill = $numUnites * 6.20;
```

```
elseif ($numUnites > 250)
```

```
    $bill = $numUnites * 5.5;
```

```
else
```

```
    $bill = $numUnites * 4;
```


```
    echo "<center>";
```

```
    echo "Your current bill: ", $bill;
```

```
    echo "</center>";
```

```
?>
```

output



Electricity Bill

Enter the monthly reading:

Your comment bill 400