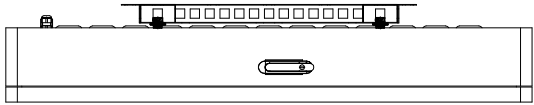
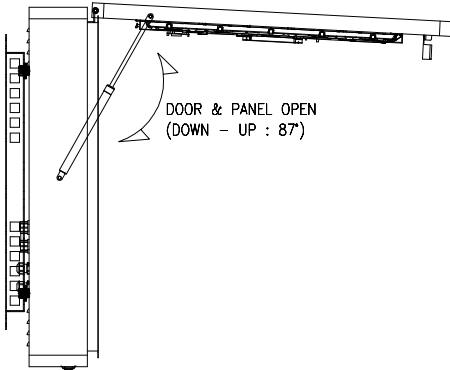
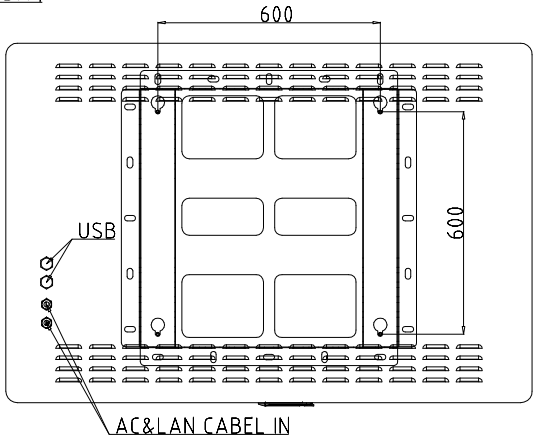
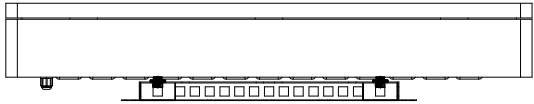
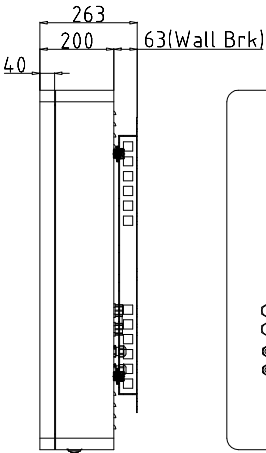
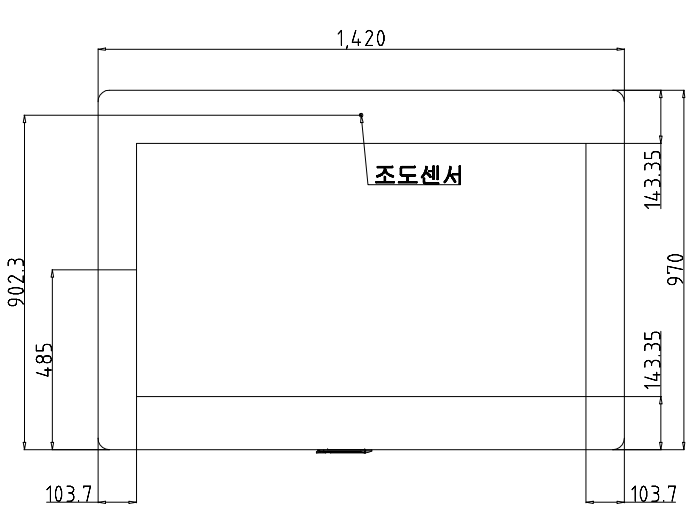


GENERAL TOLERANCE UNIT				
DIM	GRD	A	B	C
1~10		±0.05	±0.1	±0.2
10~100		±0.1	±0.2	±0.3
100~500		±0.2	±0.3	±0.5
500~1000		±0.3	±0.5	±1.5

REV	DATE	REASON OF MODIFY	MODIFIER
△			
△			
△			



DESIGNED	CHECKED	APPROVED	SCALE	1:1	MODEL	TMN550
YJ JEONG			ANGLE	⊕ ⊞	PART NAME	ASSY
<div>WEDS</div> <div>WORLDWIDE ENGINEERING DESIGN SERVICE</div>			UNIT	mm	DATE	ISSUE
			CODE NO.		DWG NO	φ