

Mini Stats API

Upload CSV files and analyze your data


1. Upload CSV File

 Drag and drop a CSV file here, or click to browse

3. Statistical Summary


Load Summary

4. View Column Data

Select a column... 

View Column


5. Filter Data

Select column... 

Enter value to filter

Filter

6. Generate Histogram

Select numeric column... 

Generate Histogram