



Imaging Biomarker Report



Subject ID

URT100



Date

2021-08-04



Clinical Data

Age: 58 Sex: 0 UPDRS: 36



Diagnostic Result

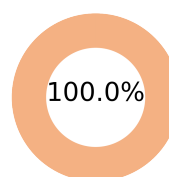
1 Parkinsonism vs. Control

2 PD vs. Atypical Parkinsonism

3 MSA vs. PSP

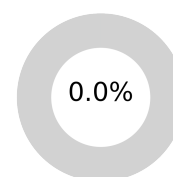
PD · MSA · PSP

Control



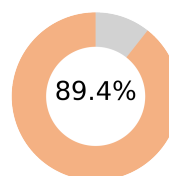
100.0%

PD



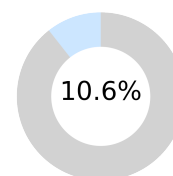
0.0%

MSA · PSP



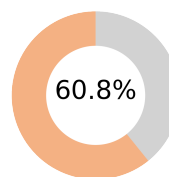
89.4%

MSA

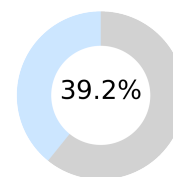


10.6%

PSP



60.8%



39.2%



Biomarker levels

