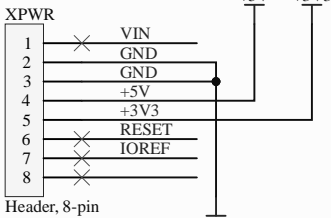
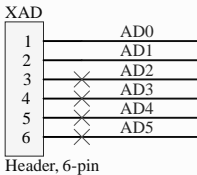




Kit Connector

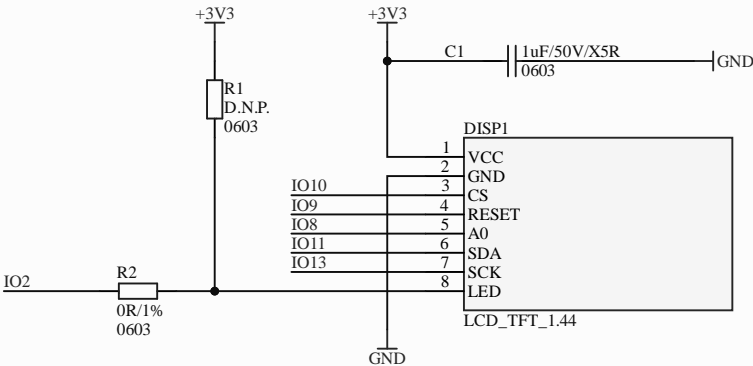


Kit Connector Mapping

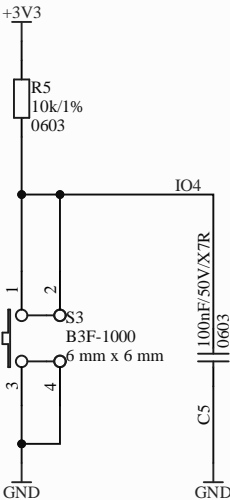
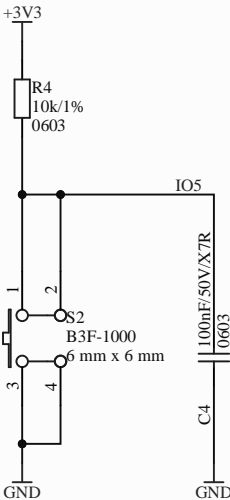
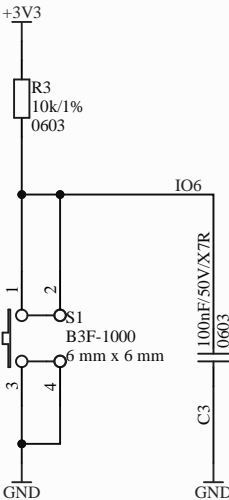
IO0 - PA3  
IO1 - PA2  
IO2 - PA10  
IO3 - PB3  
IO4 - PB5  
IO5 - PB4  
IO6 - PB10  
IO7 - PA8  
IO8 - PA9  
IO9 - PC7  
IO10 - PB6 - CS  
IO11 - PA7 - MOSI  
IO12 - PA6 - MISO  
IO13 - PA5 - SCK  
SDA - PB9  
SCL - PB8

AD0 - PA0  
AD1 - PA1  
AD2 - PA4  
AD3 - PB0  
AD4 - PC1  
AD5 - PC0

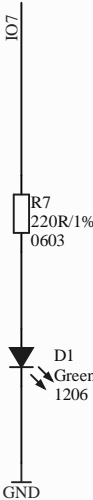
SPI Display



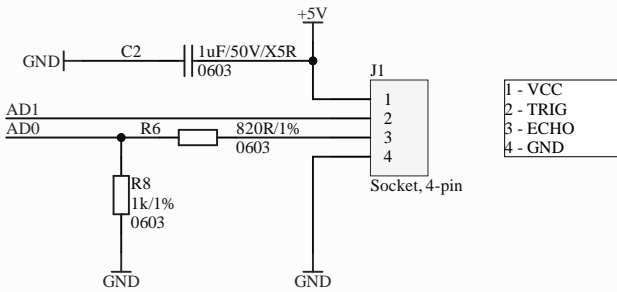
User Buttons



User LED



Ultrasonic Sensor Socket (HC-SR04)



Size: A3	Date: 13.04.2023	Title: [TITLE]
Time: 20:23:30	Subtitle: [SUBTITLE]	
Author: [NAME]	Revision: [REVISION]	
Notes:	Sheet: 1 of 1	