

Sales Report

Selecione a

01/09/2013

01/12/2014



Total de Vendas

118,73 Mi

Unidades Vendidas

1,13 Mi

Soma de Discounts

9,21 Mi

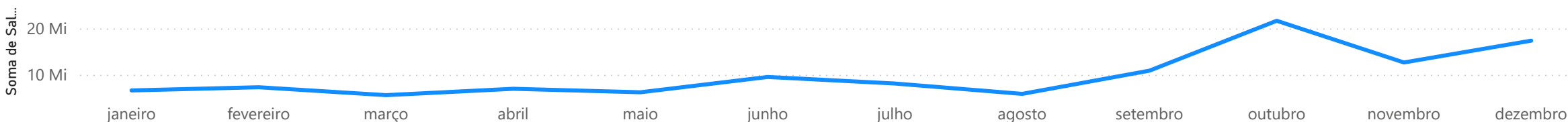
Soma de Discounts

9,21 Mi

Soma de COGS

101,83 Mi

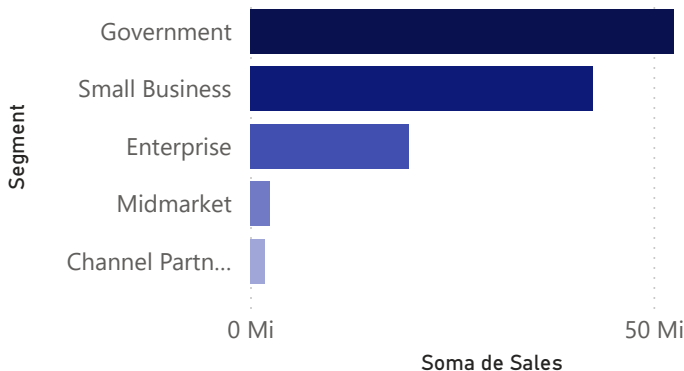
Soma de Sales por Mês



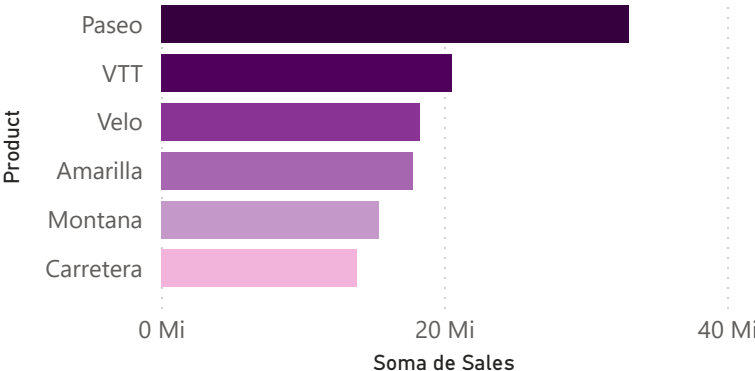
Sales x Segmento

Bar

Donut



Soma de Sales por Product



Sales x Country

Treemap

Maps



Report de Lucro Detalhado

Ano

2013

2014

Soma de Profit
16.893.702,26

Ano

2014

Country

Canada
2.725.557,11

France
2.969.688,61

Germany
2.562.169,35

Mexico
2.314.852,85

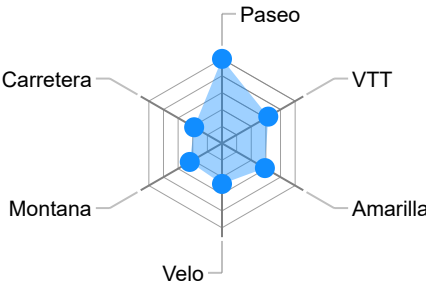
United States of Ameri...
2.442.969,84

2013
3.878.464,51

2014
13.015.237,75

Soma de Profit por Product

Axis ● Soma de Profit



Soma de Profit por Segment

Government

Small Busine...

Chann...

Soma de Profit por Trimestre

● Aumentar ● Diminuir ● Total

