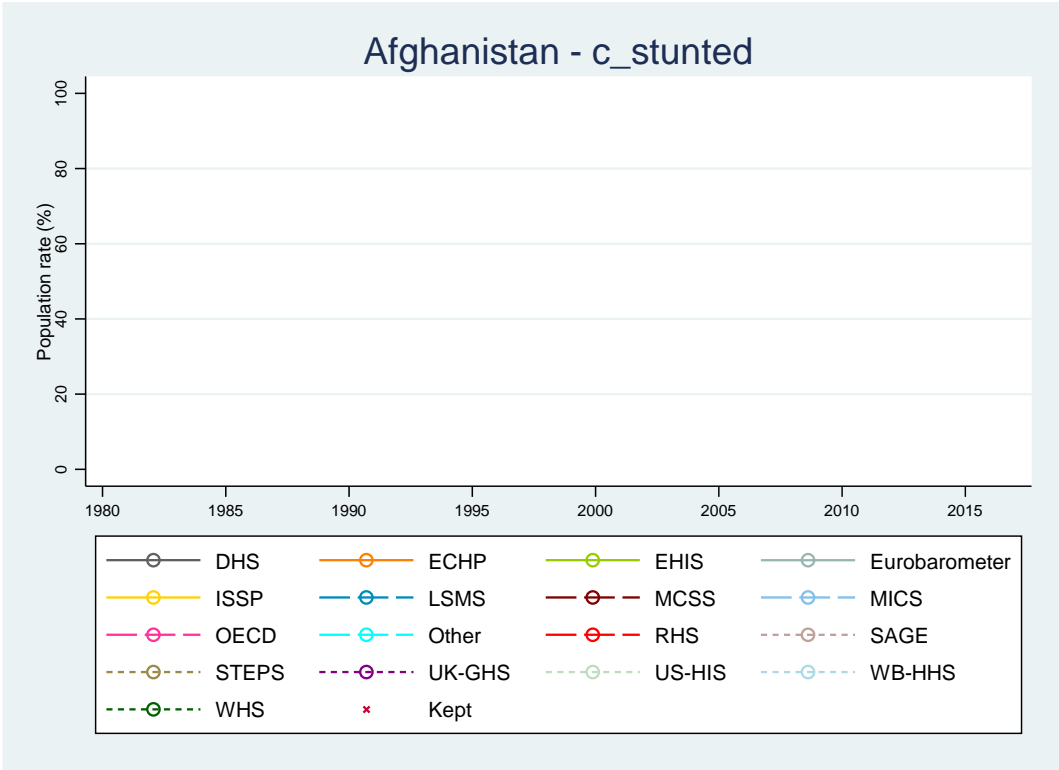


TRENDS IN c_stunted

Afghanistan

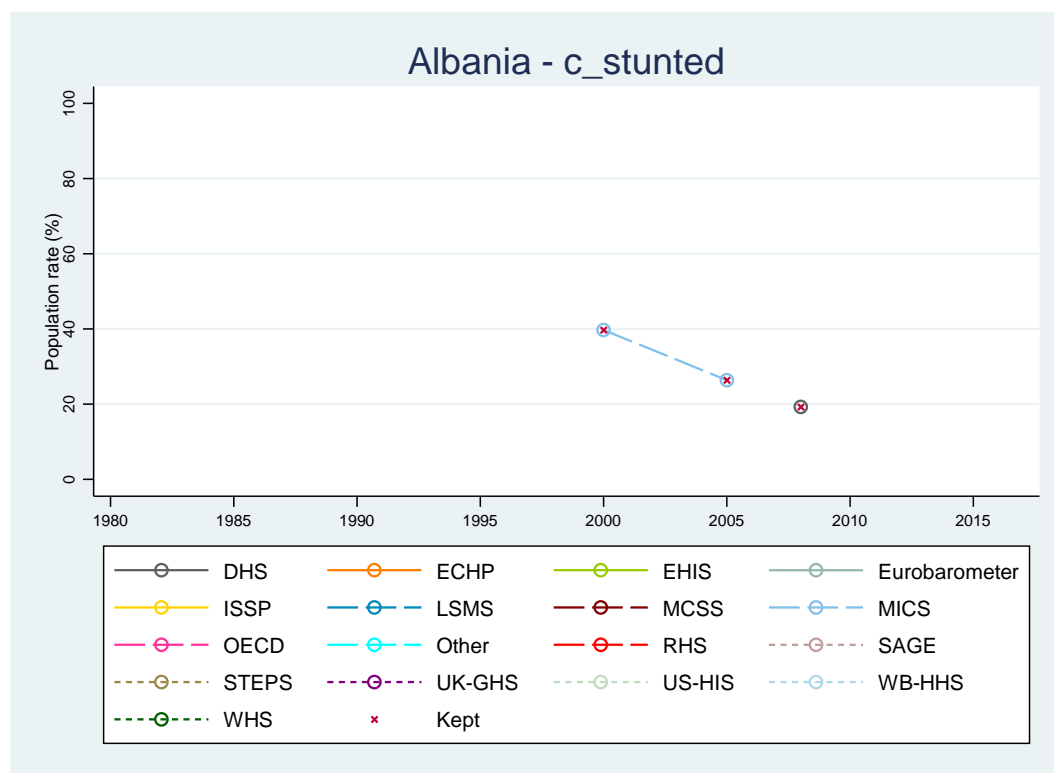


Note: see note to data table for explanation of legend.

Surveys for Afghanistan

Year	Coll.	Ref ID.	Recall period	N	Kept	Pop
------	-------	---------	---------------	---	------	-----

Note: A note.

Albania

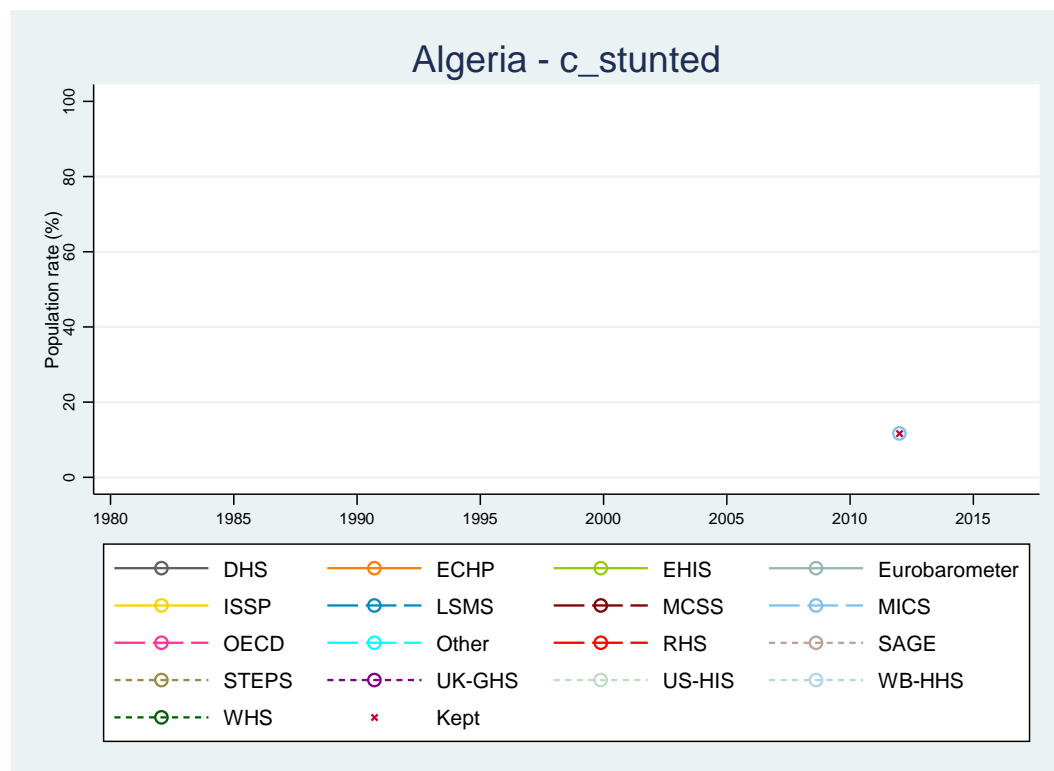
Note: see note to data table for explanation of legend.

Surveys for Albania

<i>Year</i>	<i>Coll.</i>	<i>Ref ID.</i>	<i>Recall period</i>	<i>N</i>	<i>Kept</i>	<i>Pop</i>
2000	MICS	ALB_2000_MICS_v01_M	.	1167	1	39.73
2005	MICS	ALB_2005_MICS_v01_M	.	1081	1	26.38
2008	DHS	ALB_2008_DHS_v01_M	.	1273	1	19.27

Note: A note.

Algeria



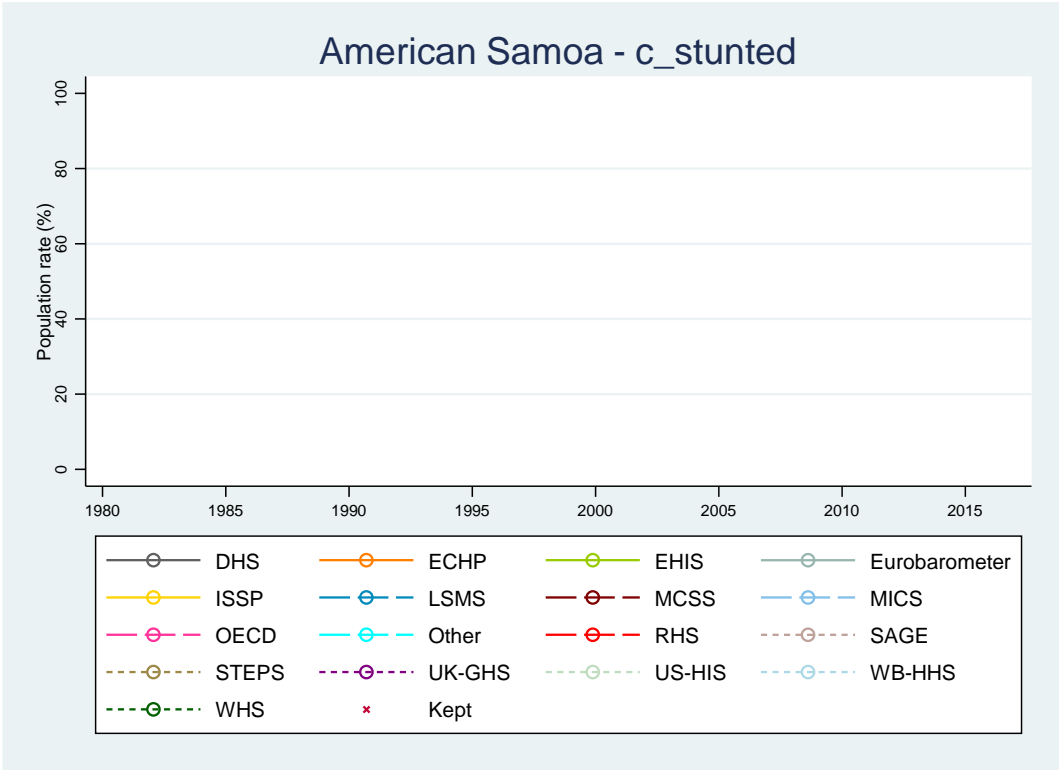
Note: see note to data table for explanation of legend.

Surveys for Algeria

Year	Coll.	Ref ID.	Recall period	N	Kept	Pop
2012	MICS	DZA_2012_MICS_v01_M	.	13693	1	11.68

Note: A note.

American Samoa



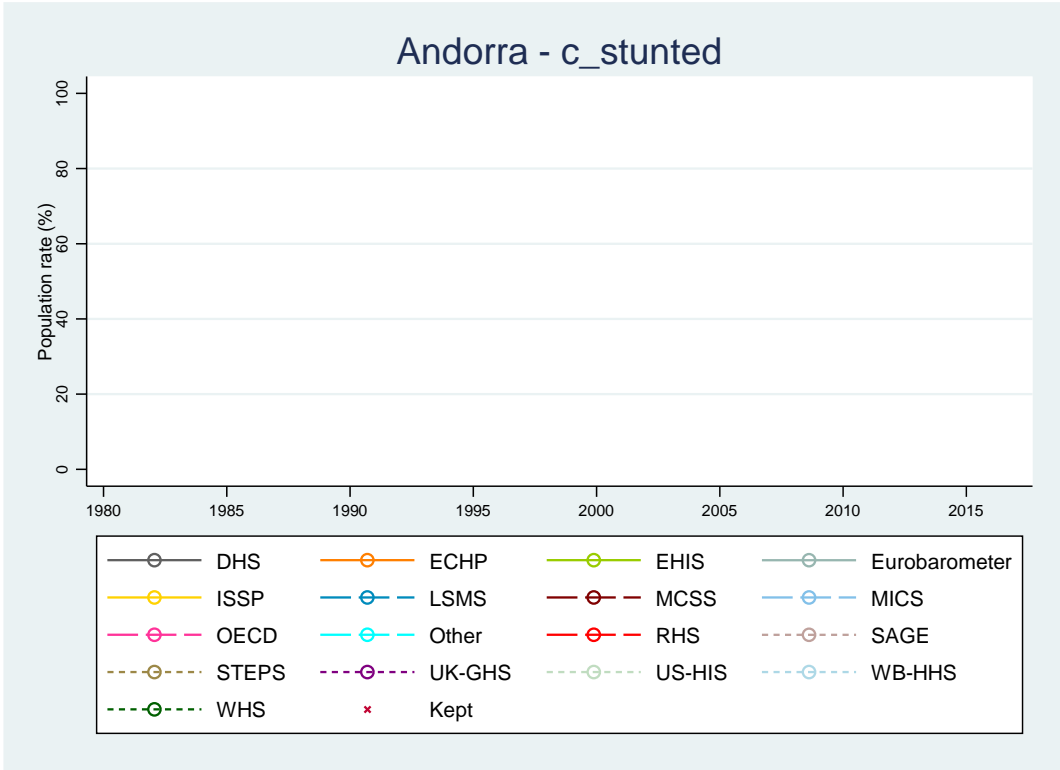
Note: see note to data table for explanation of legend.

Surveys for American Samoa

Year	Coll.	Ref ID.	Recall period	N	Kept	Pop
------	-------	---------	---------------	---	------	-----

Note: A note.

Andorra



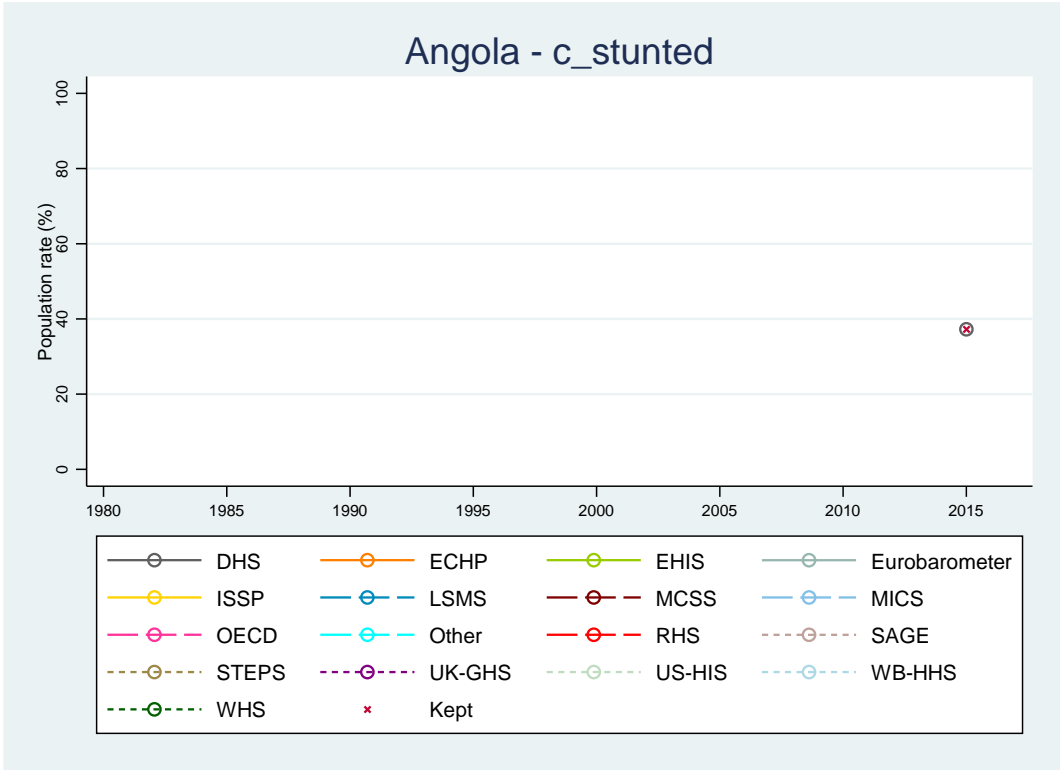
Note: see note to data table for explanation of legend.

Surveys for Andorra

Year	Coll.	Ref ID.	Recall period	N	Kept	Pop
------	-------	---------	---------------	---	------	-----

Note: A note.

Angola



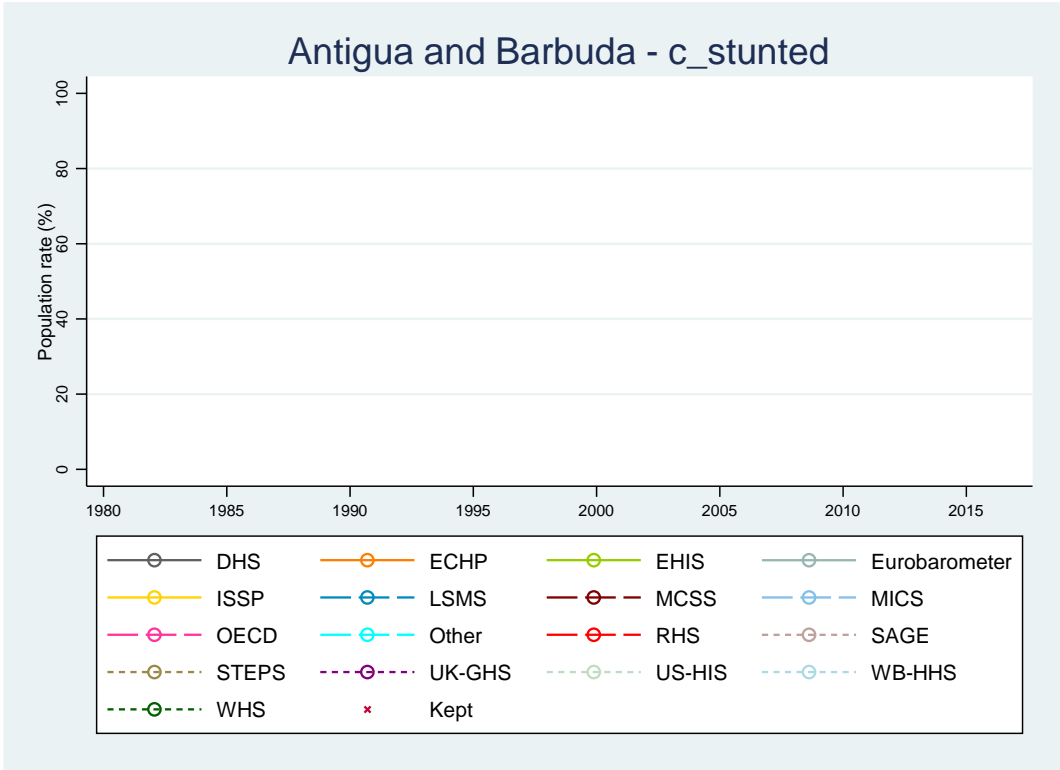
Note: see note to data table for explanation of legend.

Surveys for Angola

Year	Coll.	Ref ID.	Recall period	N	Kept	Pop
2015	DHS	AGO_2015_DHS_v01_M	.	6310	1	37.26

Note: A note.

Antigua and Barbuda



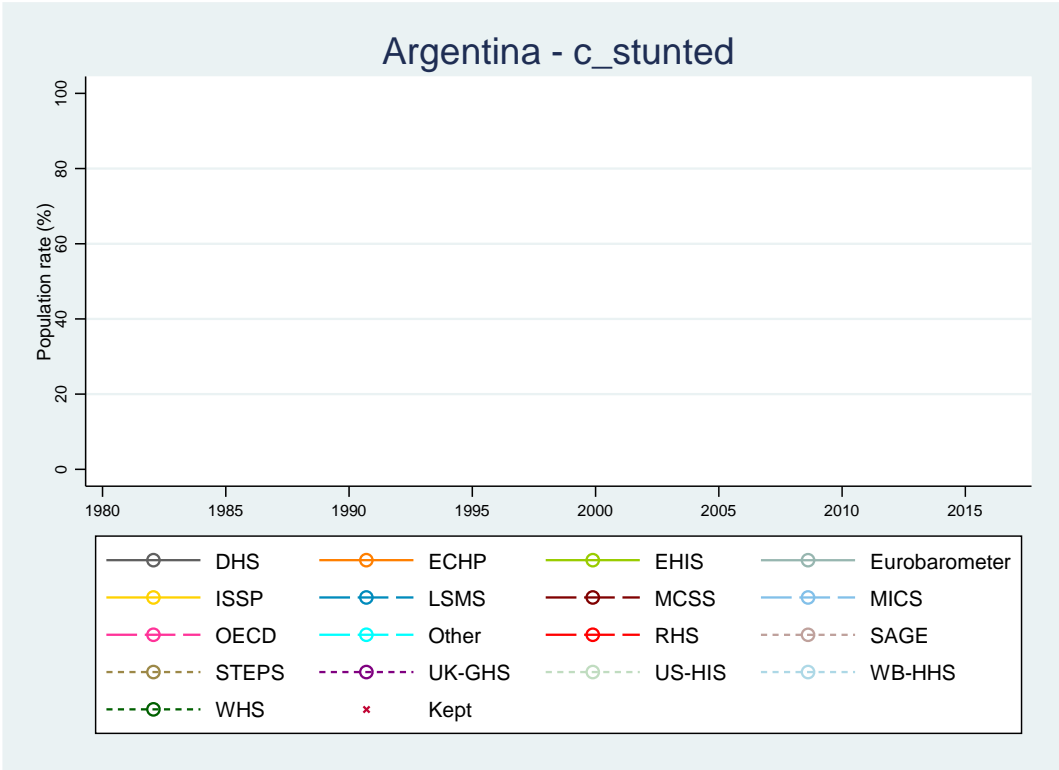
Note: see note to data table for explanation of legend.

Surveys for Antigua and Barbuda

Year	Coll.	Ref ID.	Recall period	N	Kept	Pop
------	-------	---------	---------------	---	------	-----

Note: A note.

Argentina



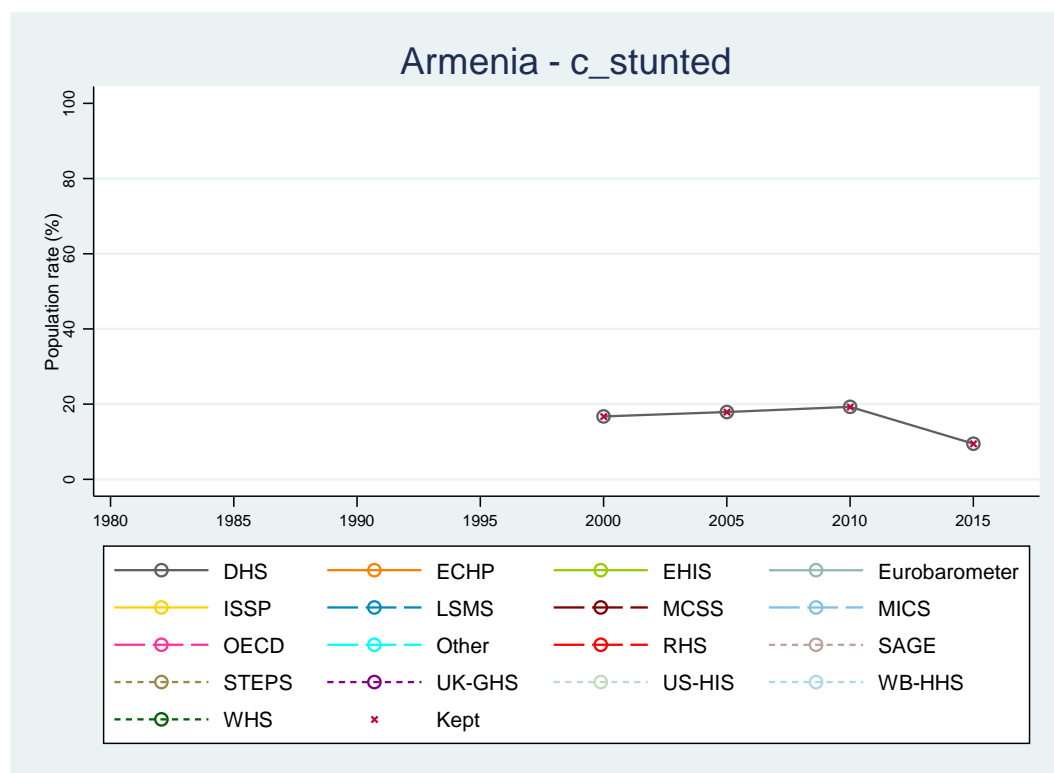
Note: see note to data table for explanation of legend.

Surveys for Argentina

Year	Coll.	Ref ID.	Recall period	N	Kept	Pop
------	-------	---------	---------------	---	------	-----

Note: A note.

Armenia



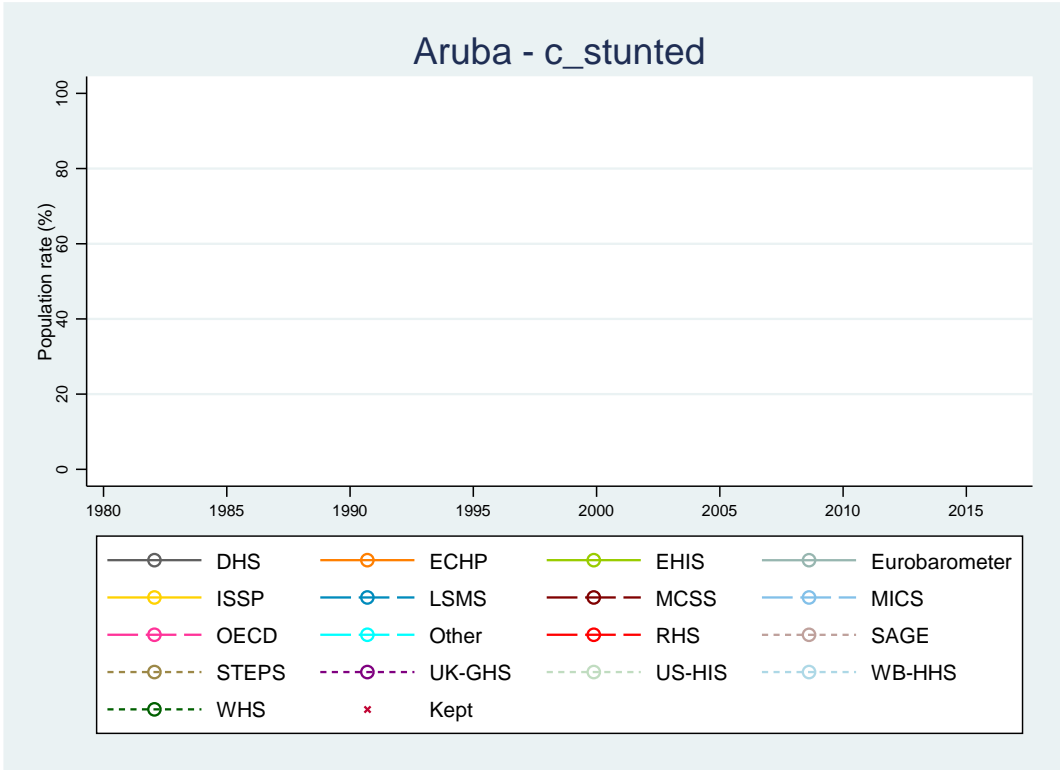
Note: see note to data table for explanation of legend.

Surveys for Armenia

Year	Coll.	Ref ID.	Recall period	N	Kept	Pop
2000	DHS	ARM_2000_DHS_v01_M	.	1514	1	16.73
2005	DHS	ARM_2005_DHS_v01_M	.	1229	1	17.91
2010	DHS	ARM_2010_DHS_v01_M	.	1330	1	19.28
2015	DHS	ARM_2015_DHS_v01_M	.	1569	1	9.49

Note: A note.

Aruba



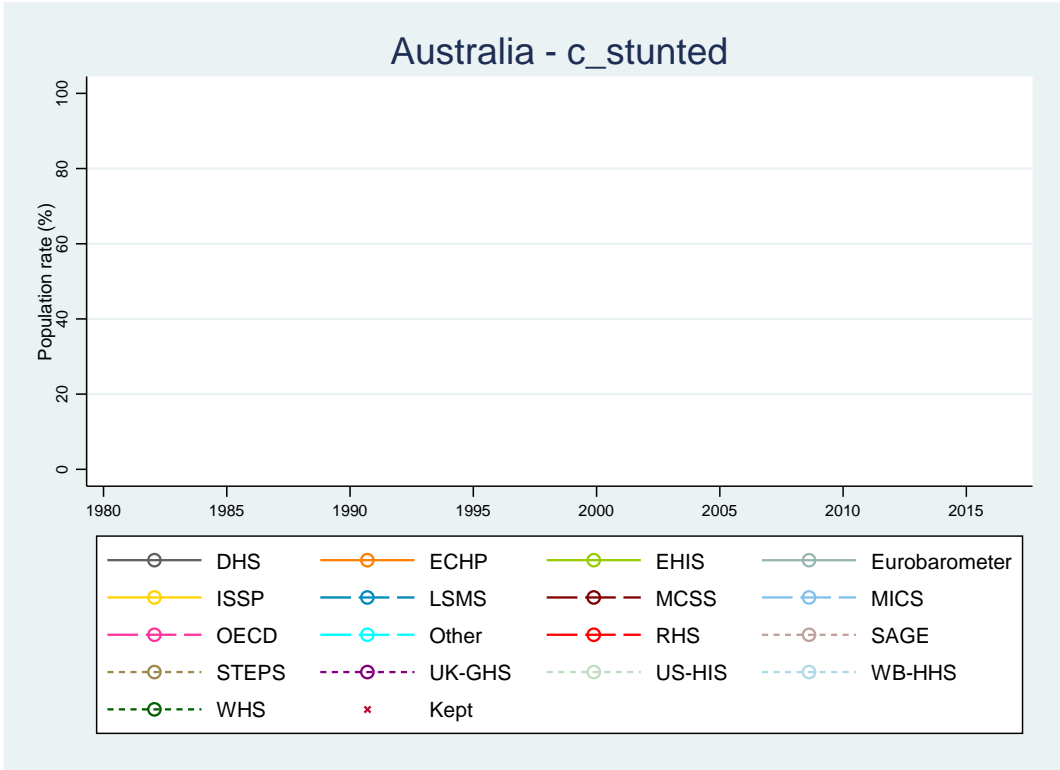
Note: see note to data table for explanation of legend.

Surveys for Aruba

Year	Coll.	Ref ID.	Recall period	N	Kept	Pop
------	-------	---------	---------------	---	------	-----

Note: A note.

Australia



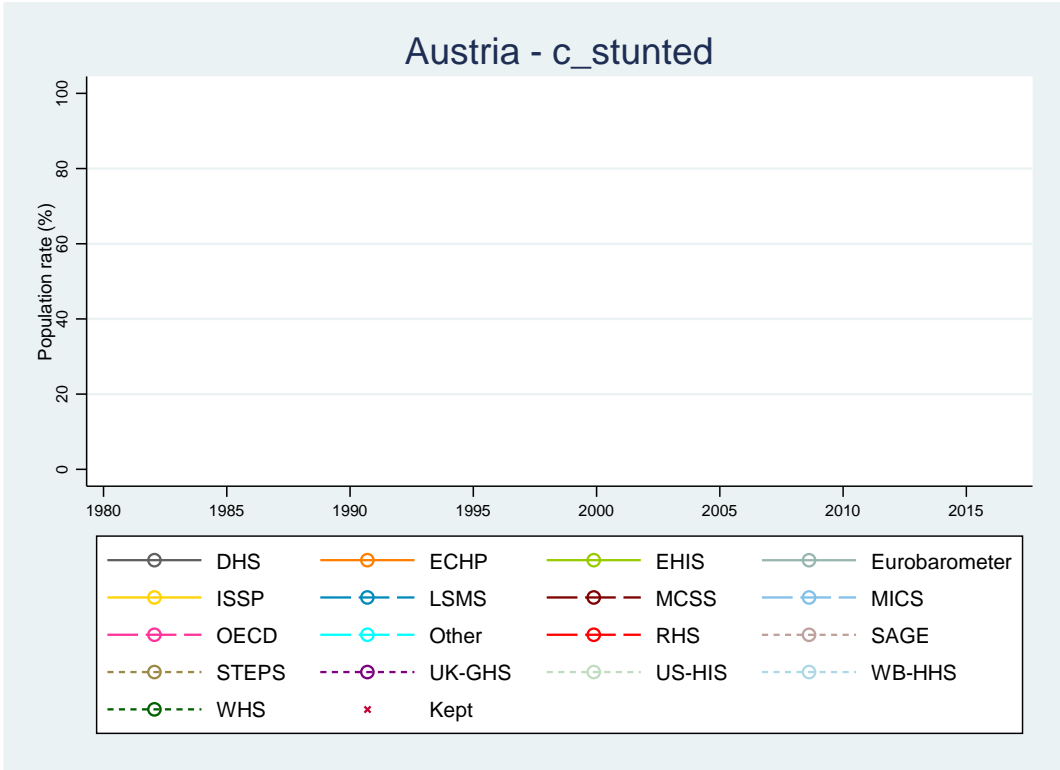
Note: see note to data table for explanation of legend.

Surveys for Australia

Year	Coll.	Ref ID.	Recall period	N	Kept	Pop
------	-------	---------	---------------	---	------	-----

Note: A note.

Austria



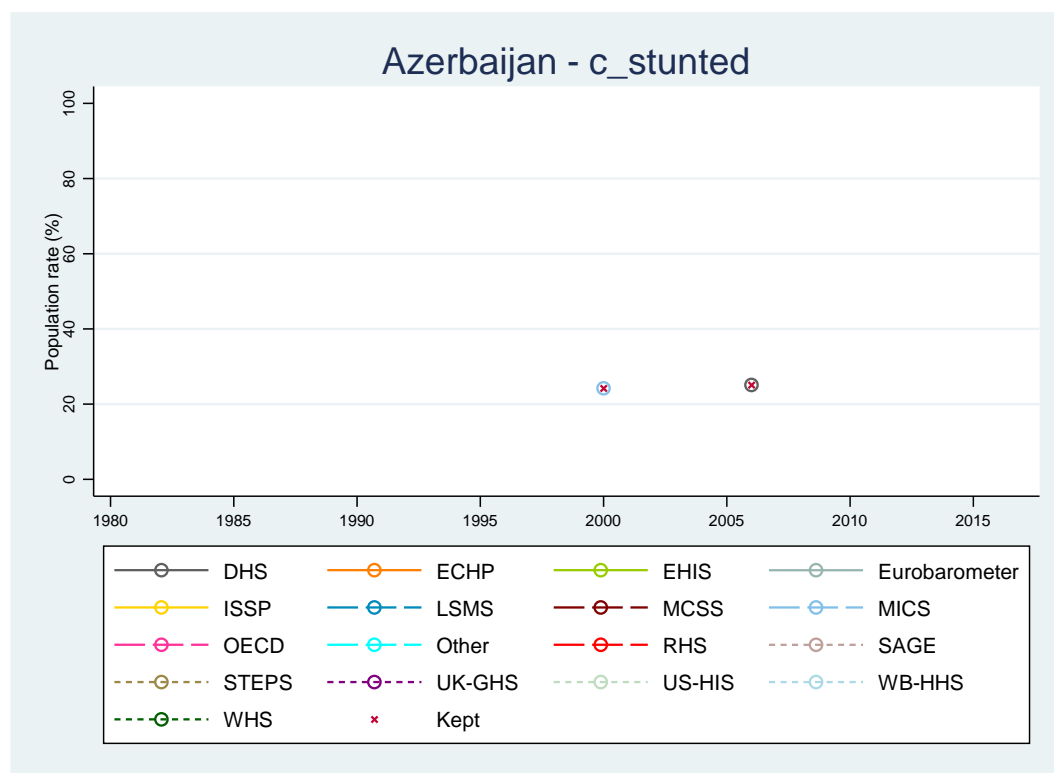
Note: see note to data table for explanation of legend.

Surveys for Austria

Year	Coll.	Ref ID.	Recall period	N	Kept	Pop
------	-------	---------	---------------	---	------	-----

Note: A note.

Azerbaijan



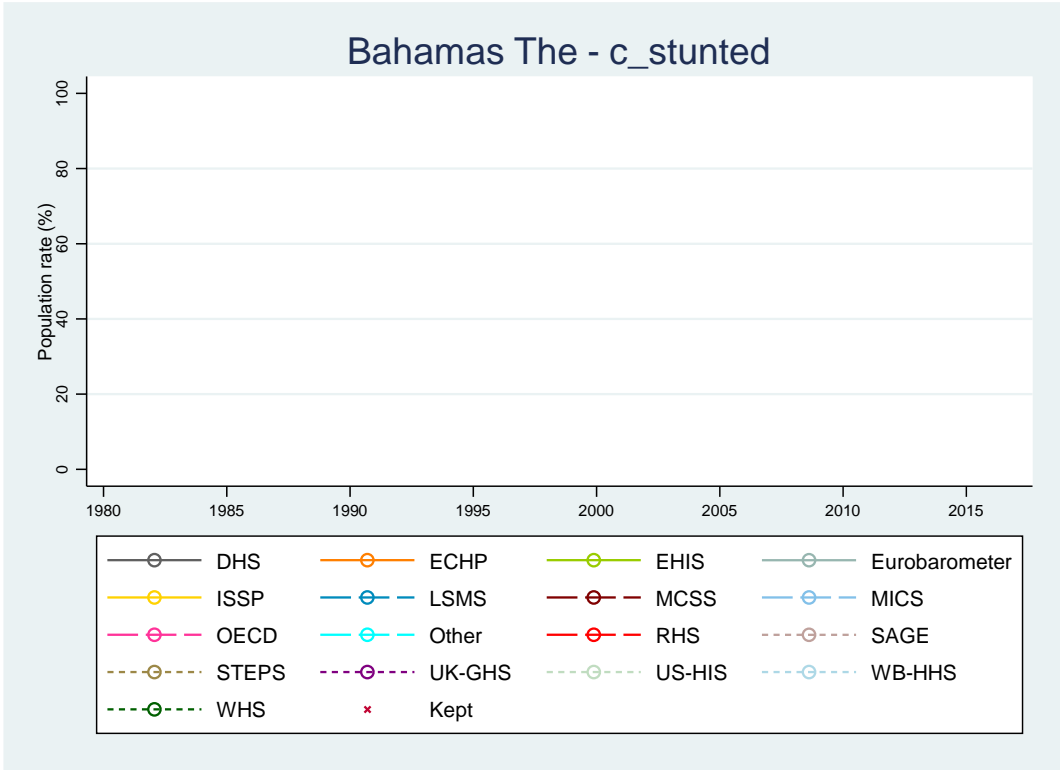
Note: see note to data table for explanation of legend.

Surveys for Azerbaijan

<i>Year</i>	<i>Coll.</i>	<i>Ref ID.</i>	<i>Recall period</i>	<i>N</i>	<i>Kept</i>	<i>Pop</i>
2000	MICS	AZE_2000_MICS_v01_M	.	1755	1	24.22
2006	DHS	AZE_2006_DHS_v01_M	.	1938	1	25.11

Note: A note.

Bahamas The



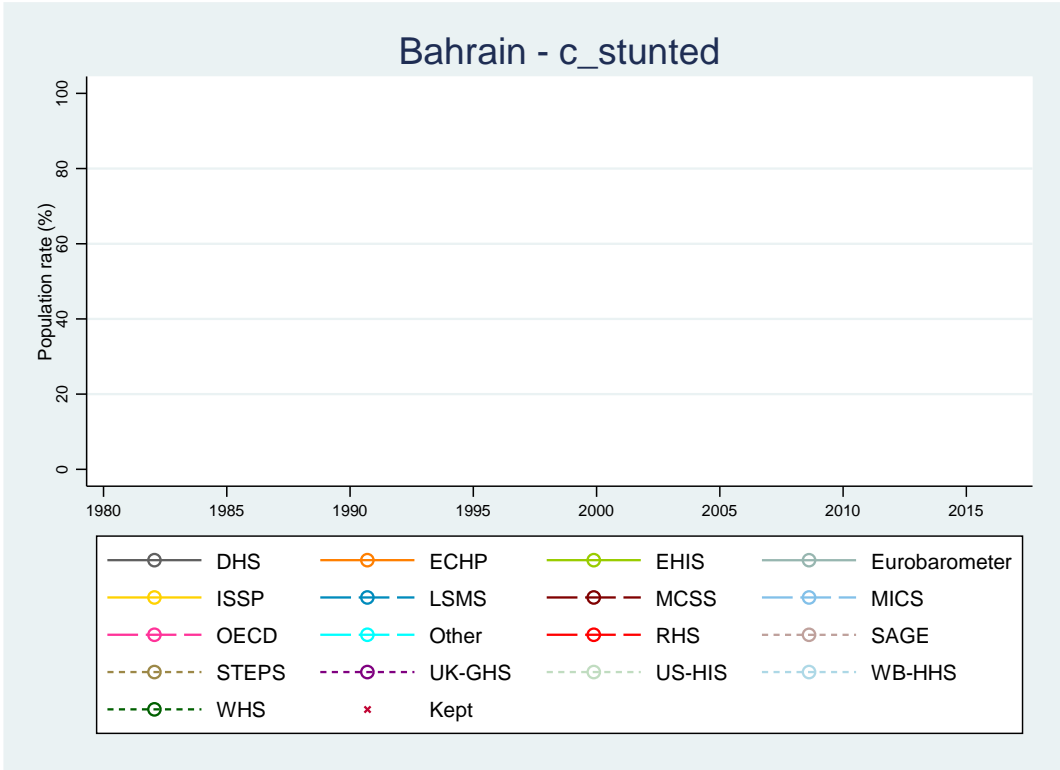
Note: see note to data table for explanation of legend.

Surveys for Bahamas The

Year	Coll.	Ref ID.	Recall period	N	Kept	Pop
------	-------	---------	---------------	---	------	-----

Note: A note.

Bahrain



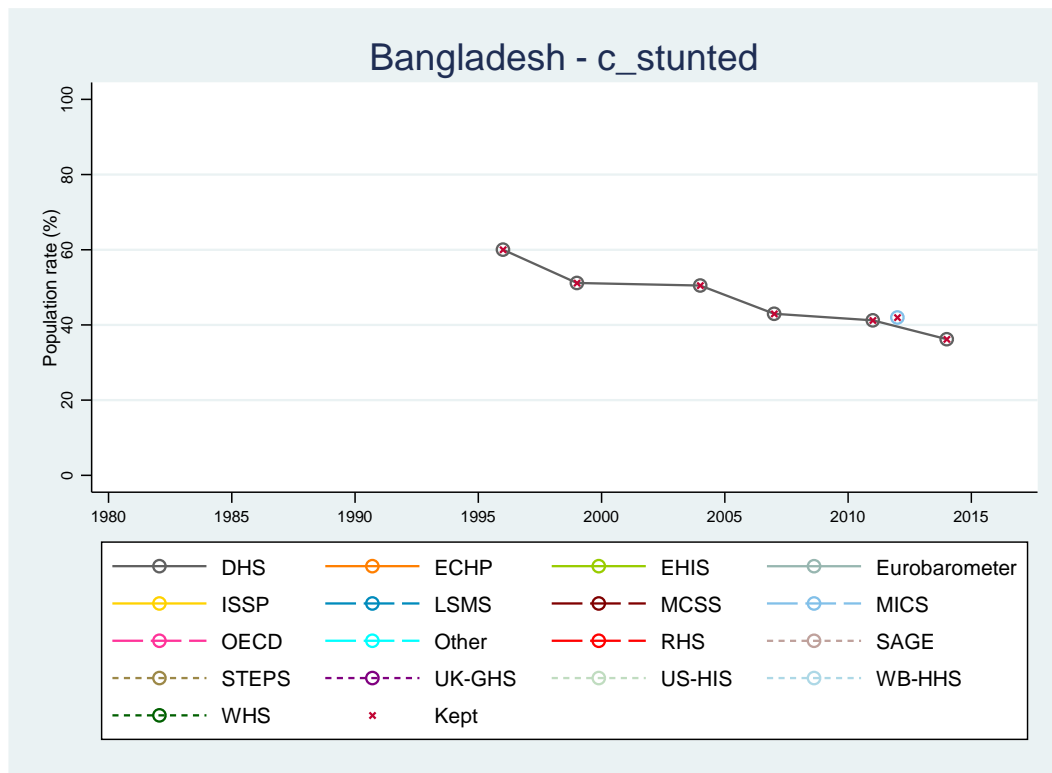
Note: see note to data table for explanation of legend.

Surveys for Bahrain

Year	Coll.	Ref ID.	Recall period	N	Kept	Pop
------	-------	---------	---------------	---	------	-----

Note: A note.

Bangladesh



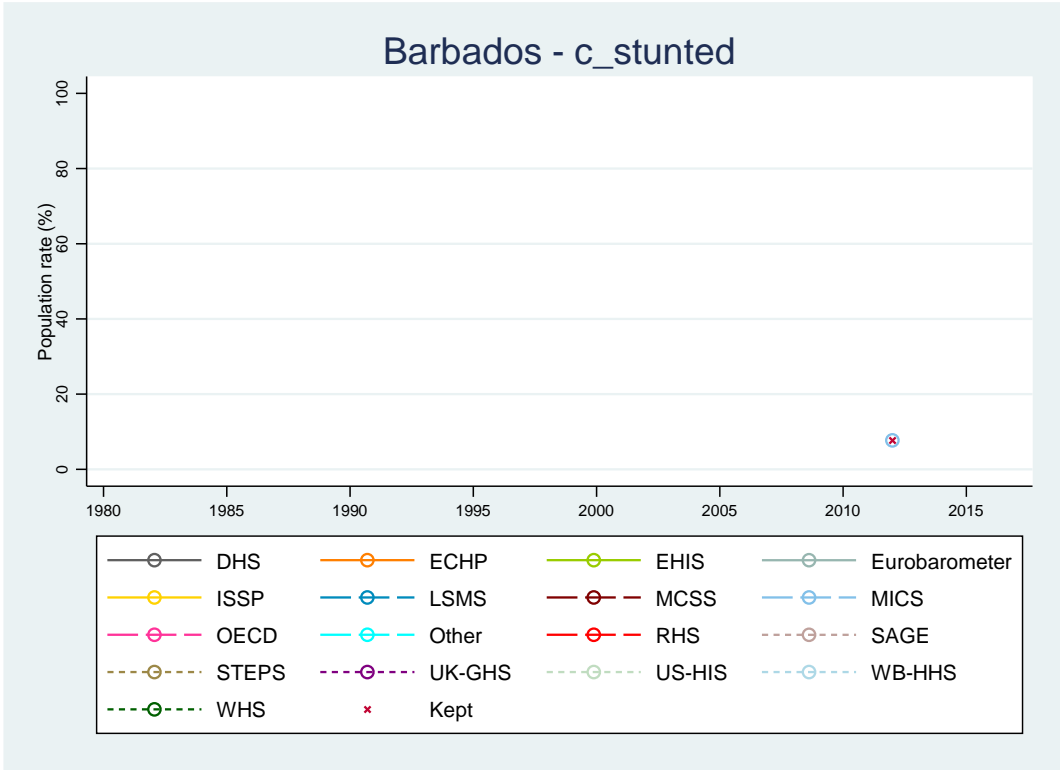
Note: see note to data table for explanation of legend.

Surveys for Bangladesh

Year	Coll.	Ref ID.	Recall period	N	Kept	Pop
1996	DHS	BGD_1996_DHS_v01_M	.	4706	1	60.03
1999	DHS	BGD_1999_DHS_v01_M	.	5351	1	51.16
2004	DHS	BGD_2004_DHS_v01_M	.	5925	1	50.50
2007	DHS	BGD_2007_DHS_v01_M	.	5291	1	42.98
2011	DHS	BGD_2011_DHS_v01_M	.	7615	1	41.22
2012	MICS	BGD_2012_MICS_v01_M	.	19391	1	42.00
2014	DHS	BGD_2014_DHS_v01_M	.	6956	1	36.21

Note: A note.

Barbados



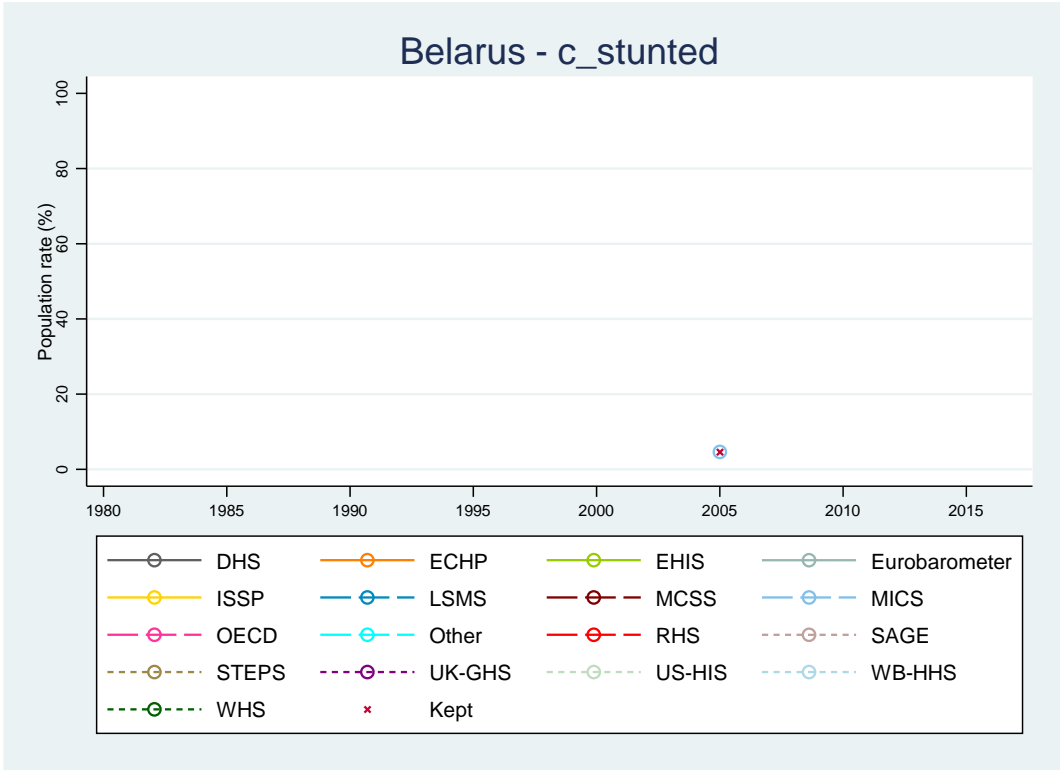
Note: see note to data table for explanation of legend.

Surveys for Barbados

Year	Coll.	Ref ID.	Recall period	N	Kept	Pop
2012	MICS	BRB_2012_MICS_v01_M	.	395	1	7.71

Note: A note.

Belarus



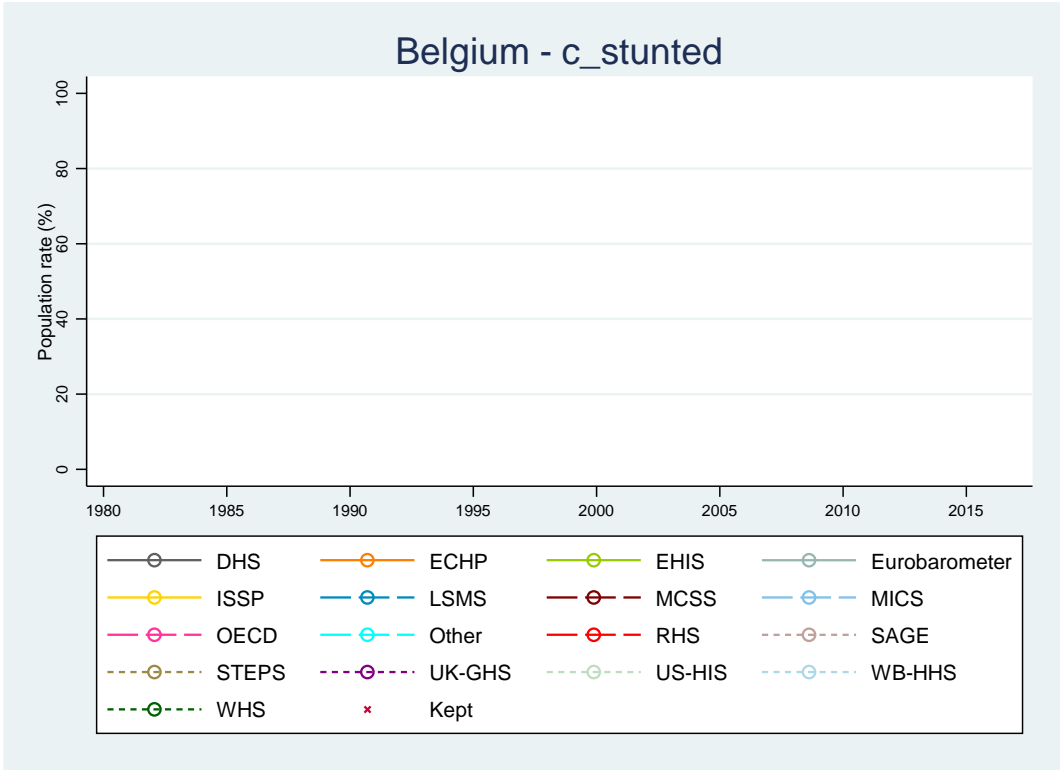
Note: see note to data table for explanation of legend.

Surveys for Belarus

Year	Coll.	Ref ID.	Recall period	N	Kept	Pop
2005	MICS	BLR_2005_MICS_v01_M	.	3024	1	4.63

Note: A note.

Belgium

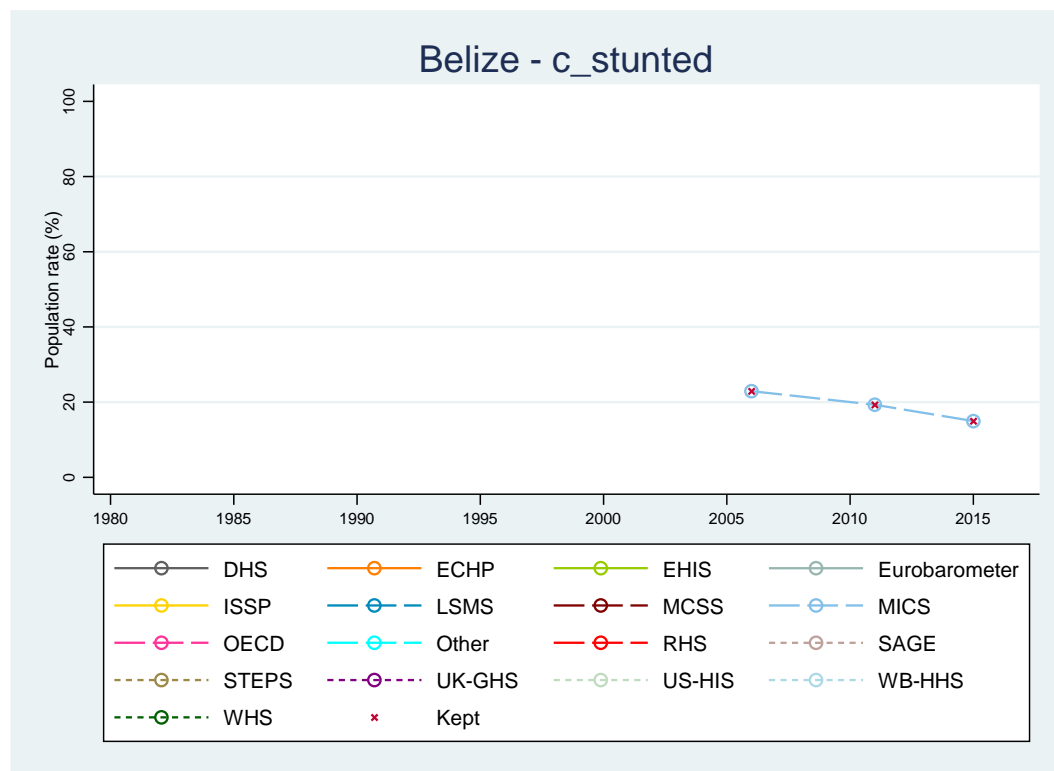


Note: see note to data table for explanation of legend.

Surveys for Belgium

Year	Coll.	Ref ID.	Recall period	N	Kept	Pop
------	-------	---------	---------------	---	------	-----

Note: A note.

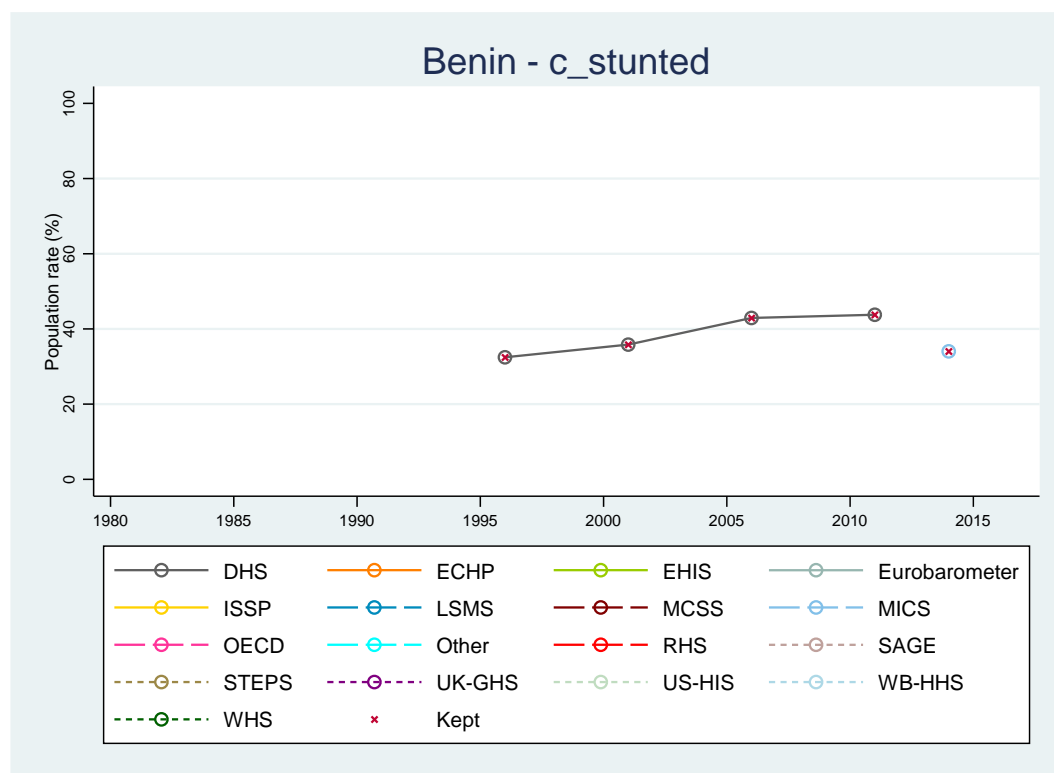
Belize

Note: see note to data table for explanation of legend.

Surveys for Belize

<i>Year</i>	<i>Coll.</i>	<i>Ref ID.</i>	<i>Recall period</i>	<i>N</i>	<i>Kept</i>	<i>Pop</i>
2006	MICS	BLZ_2006_MICS_v01_M	.	733	1	22.92
2011	MICS	BLZ_2011_MICS_v01_M	.	1798	1	19.30
2015	MICS	BLZ_2015_MICS_v01_M	.	2417	1	14.96

Note: A note.

Benin

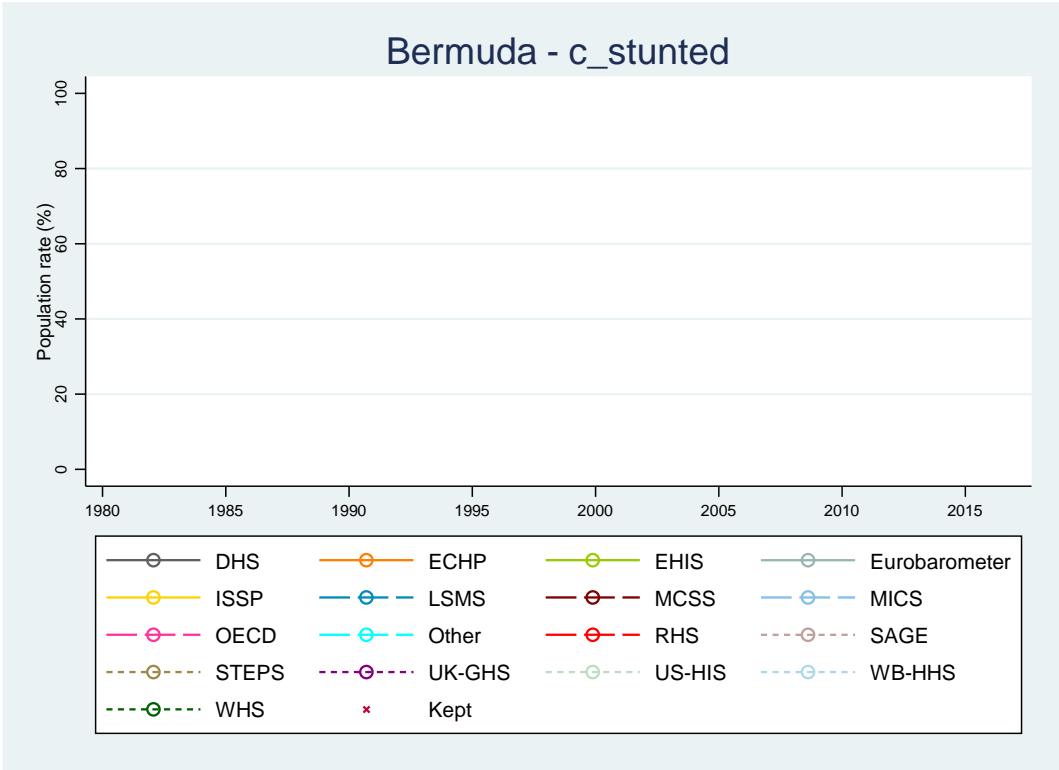
Note: see note to data table for explanation of legend.

Surveys for Benin

<i>Year</i>	<i>Coll.</i>	<i>Ref ID.</i>	<i>Recall period</i>	<i>N</i>	<i>Kept</i>	<i>Pop</i>
1996	DHS	BEN_1996_DHS_v01_M	.	2336	1	32.46
2001	DHS	BEN_2001_DHS_v01_M	.	3858	1	35.83
2006	DHS	BEN_2006_DHS_v01_M	.	12226	1	42.92
2011	DHS	BEN_2011_DHS_v01_M	.	7618	1	43.77
2014	MICS	BEN_2014_MICS_v01_M	.	11947	1	34.04

Note: A note.

Bermuda



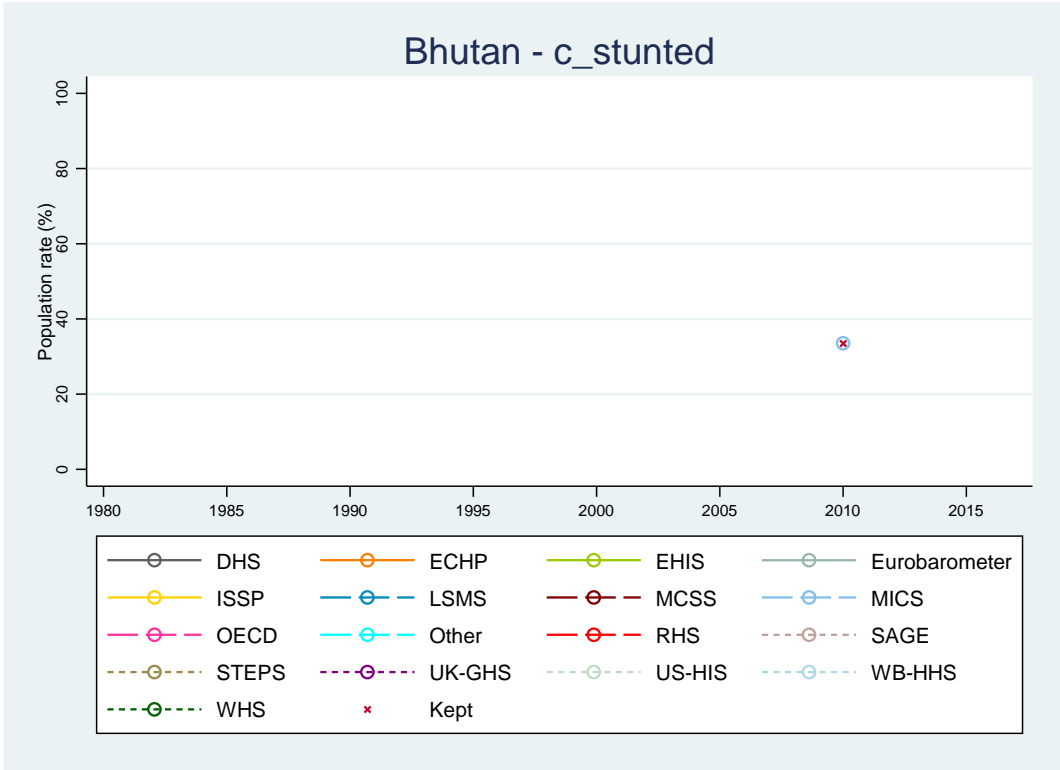
Note: see note to data table for explanation of legend.

Surveys for Bermuda

Year	Coll.	Ref ID.	Recall period	N	Kept	Pop
------	-------	---------	---------------	---	------	-----

Note: A note.

Bhutan

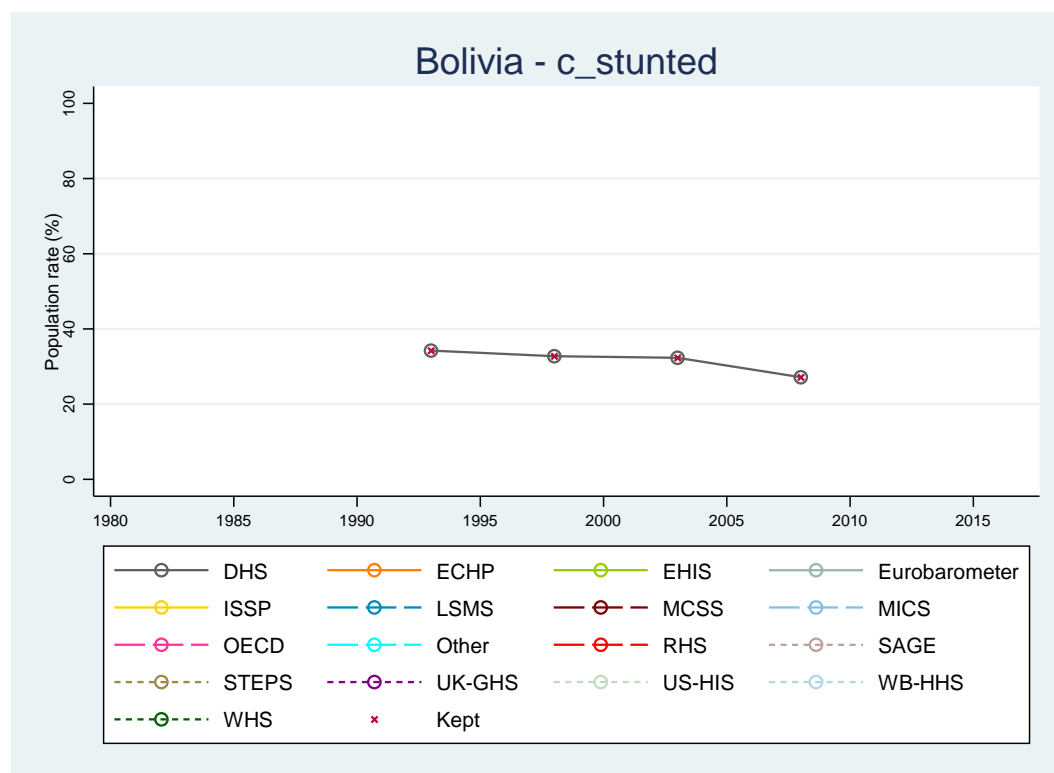


Note: see note to data table for explanation of legend.

Surveys for Bhutan

Year	Coll.	Ref ID.	Recall period	N	Kept	Pop
2010	MICS	BTN_2010_MICS_v01_M	.	5769	1	33.51

Note: A note.

Bolivia

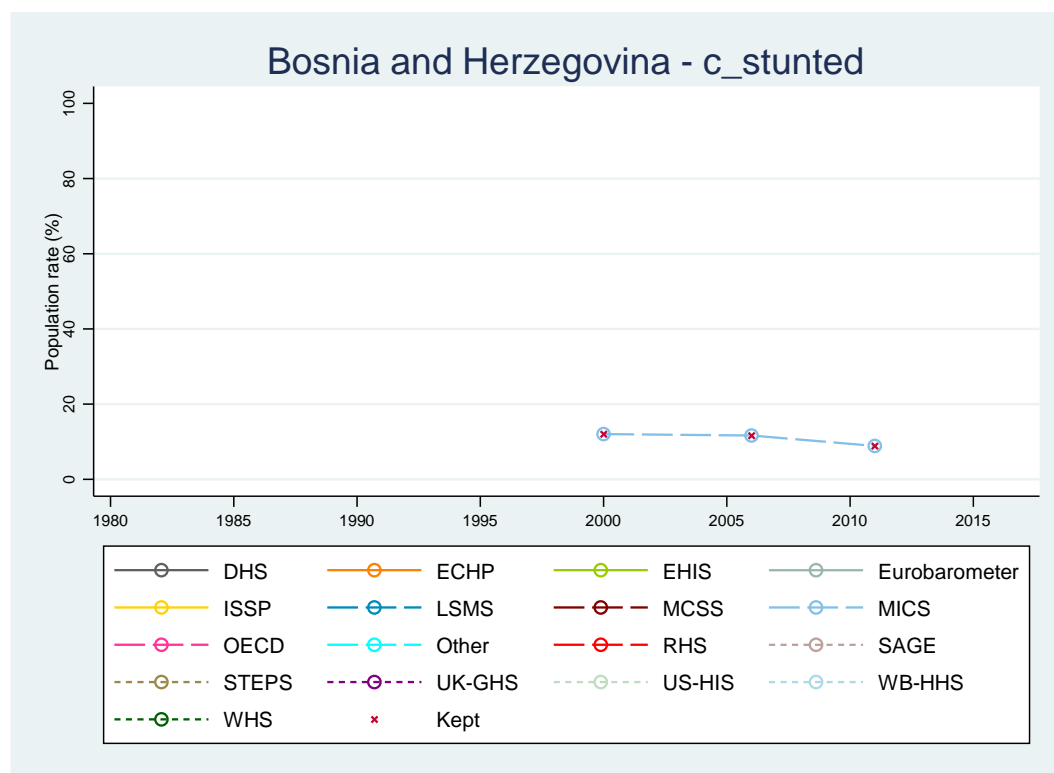
Note: see note to data table for explanation of legend.

Surveys for Bolivia

<i>Year</i>	<i>Coll.</i>	<i>Ref ID.</i>	<i>Recall period</i>	<i>N</i>	<i>Kept</i>	<i>Pop</i>
1993	DHS	BOL_1993_DHS_v01_M	.	2925	1	34.23
1998	DHS	BOL_1998_DHS_v01_M	.	6185	1	32.75
2003	DHS	BOL_2003_DHS_v01_M	.	9114	1	32.33
2008	DHS	BOL_2008_DHS_v01_M	.	7704	1	27.16

Note: A note.

Bosnia and Herzegovina



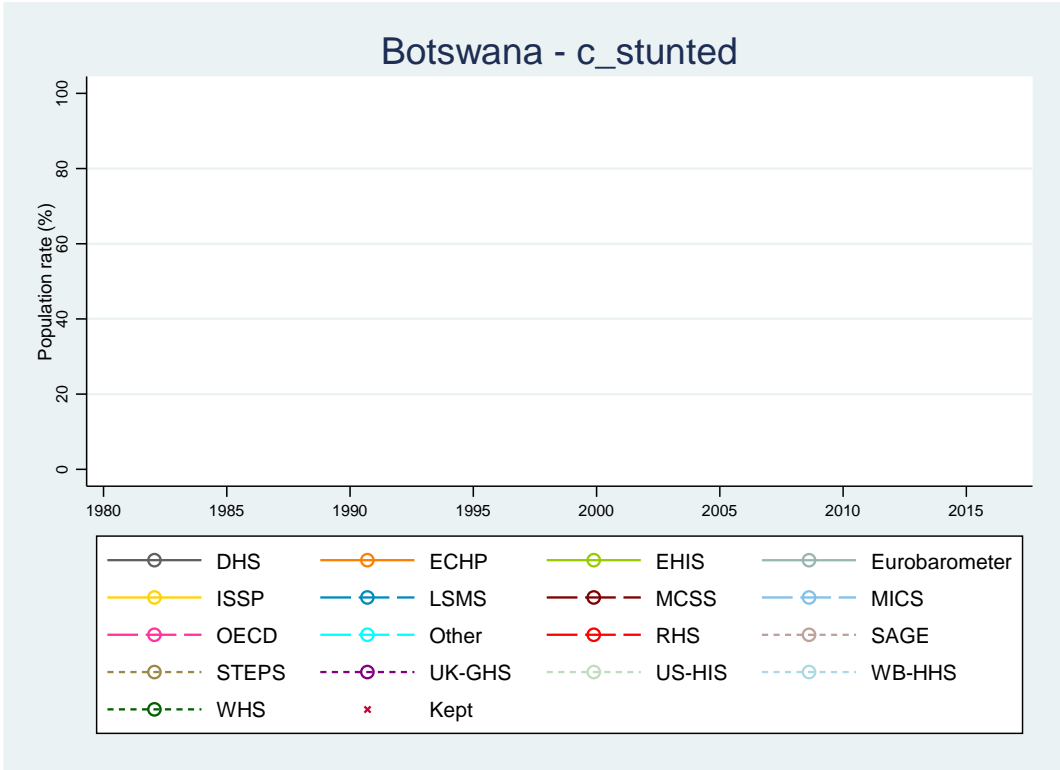
Note: see note to data table for explanation of legend.

Surveys for Bosnia and Herzegovina

<i>Year</i>	<i>Coll.</i>	<i>Ref ID.</i>	<i>Recall period</i>	<i>N</i>	<i>Kept</i>	<i>Pop</i>
2000	MICS	BIH_2000_MICS_v01_M	.	2583	1	12.04
2006	MICS	BIH_2006_MICS_v01_M	.	3127	1	11.66
2011	MICS	BIH_2011_MICS_v01_M	.	2150	1	8.89

Note: A note.

Botswana



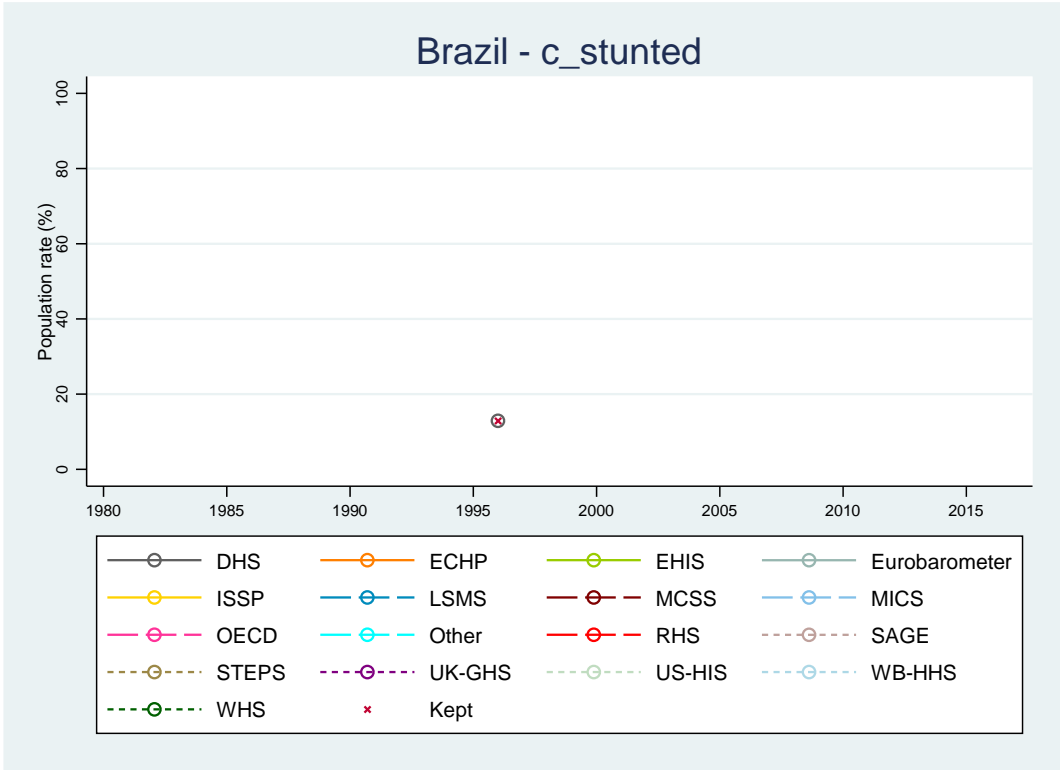
Note: see note to data table for explanation of legend.

Surveys for Botswana

Year	Coll.	Ref ID.	Recall period	N	Kept	Pop
------	-------	---------	---------------	---	------	-----

Note: A note.

Brazil



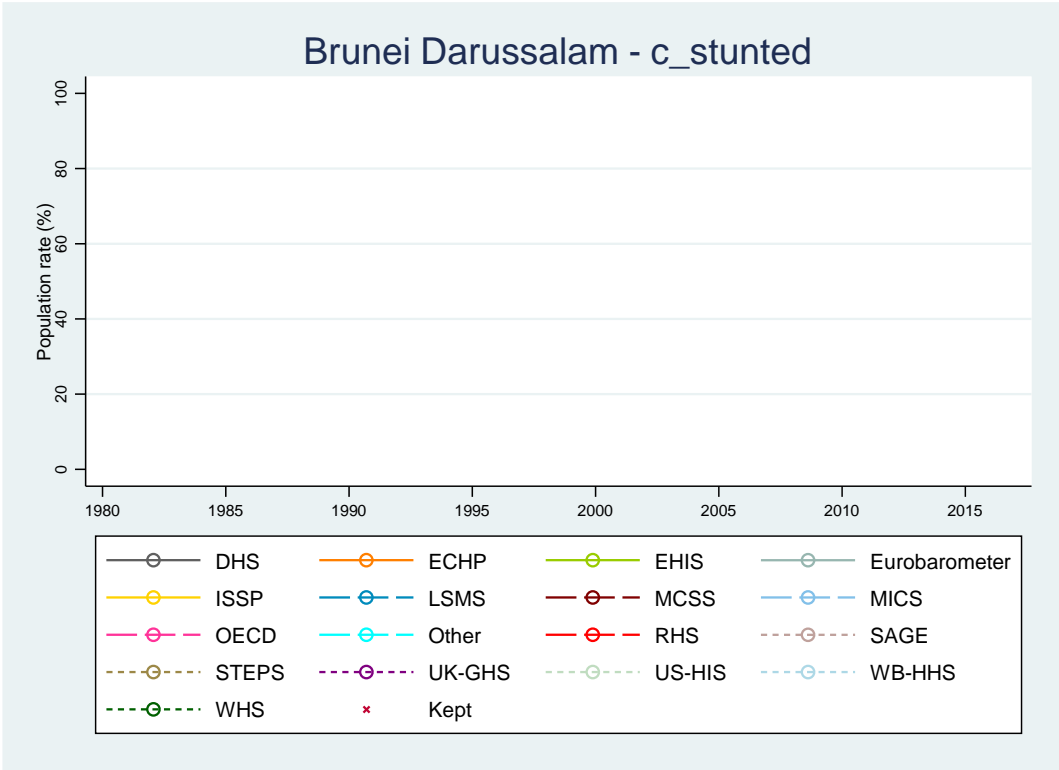
Note: see note to data table for explanation of legend.

Surveys for Brazil

Year	Coll.	Ref ID.	Recall period	N	Kept	Pop
1996	DHS	BRA_1996_DHS_v01_M	.	4076	1	12.92

Note: A note.

Brunei Darussalam



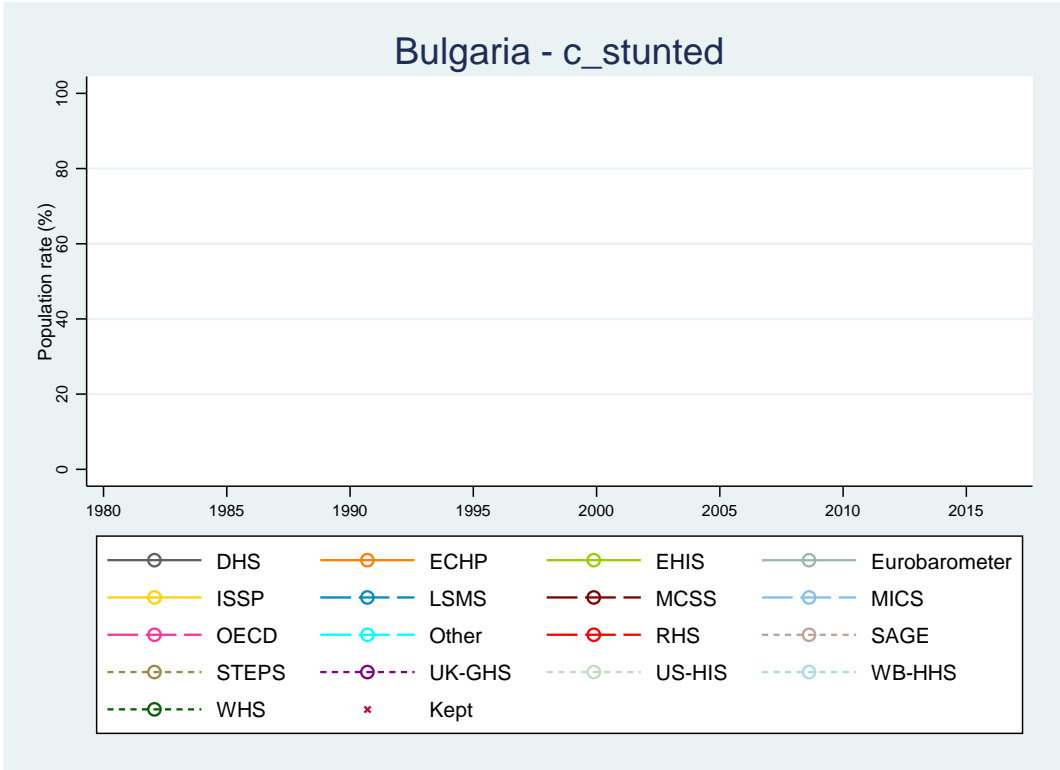
Note: see note to data table for explanation of legend.

Surveys for Brunei Darussalam

Year	Coll.	Ref ID.	Recall period	N	Kept	Pop
------	-------	---------	---------------	---	------	-----

Note: A note.

Bulgaria

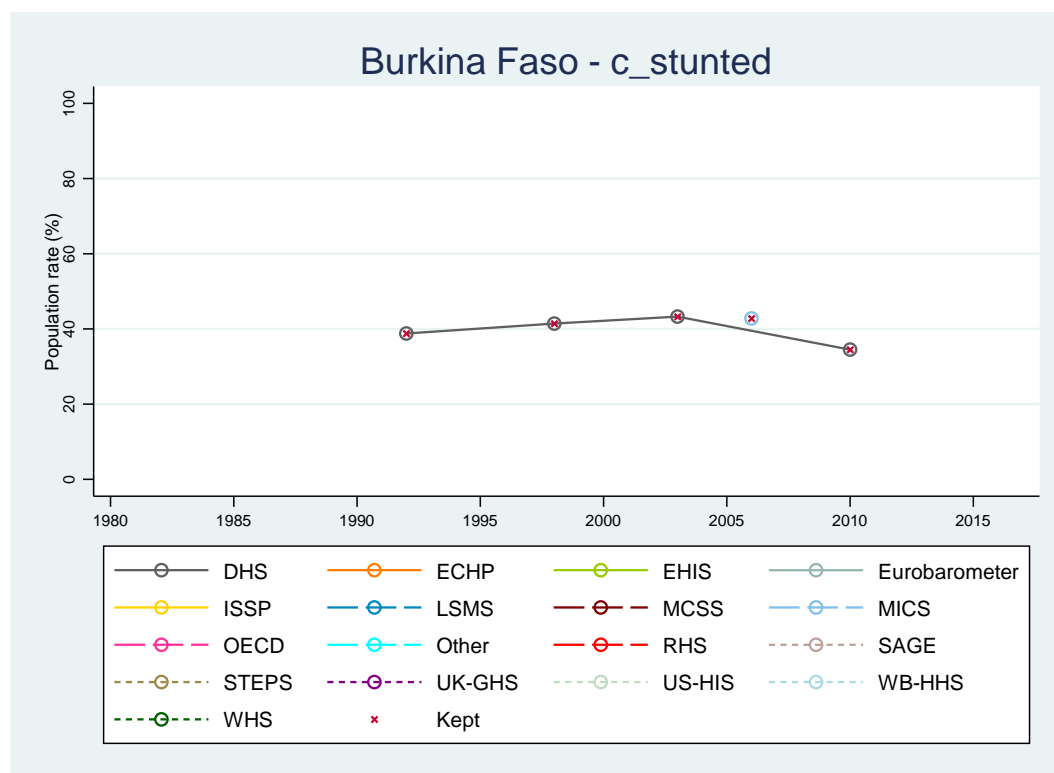


Note: see note to data table for explanation of legend.

Surveys for Bulgaria

Year	Coll.	Ref ID.	Recall period	N	Kept	Pop
------	-------	---------	---------------	---	------	-----

Note: A note.

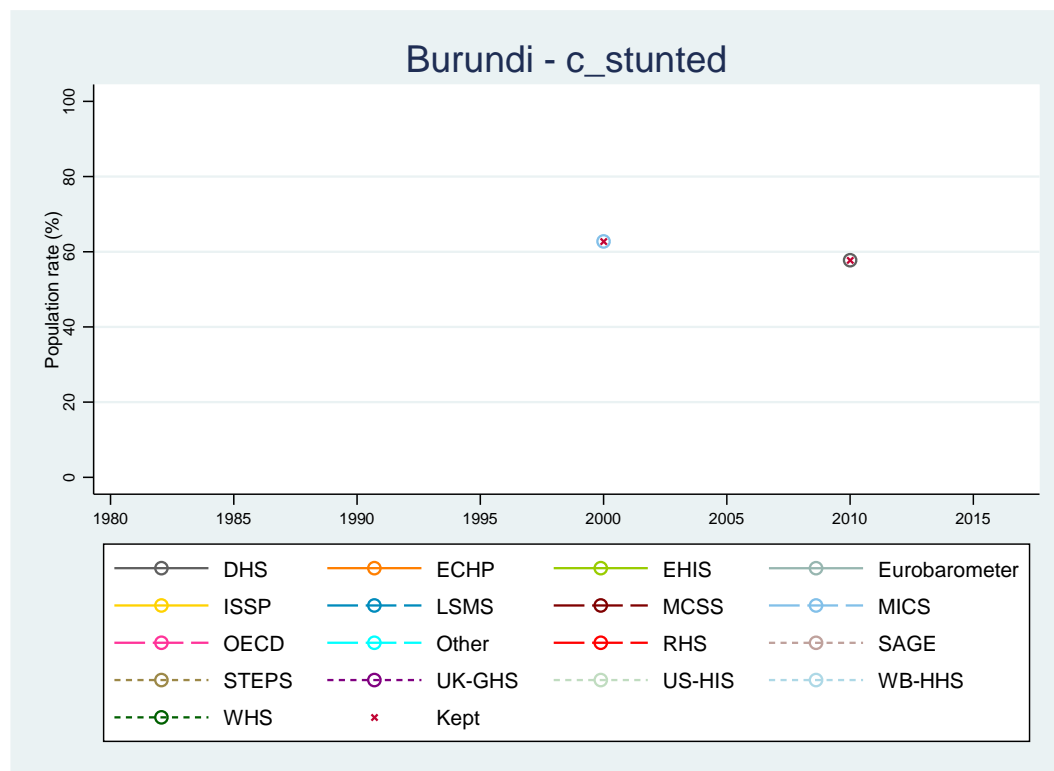
Burkina Faso

Note: see note to data table for explanation of legend.

Surveys for Burkina Faso

<i>Year</i>	<i>Coll.</i>	<i>Ref ID.</i>	<i>Recall period</i>	<i>N</i>	<i>Kept</i>	<i>Pop</i>
1992	DHS	BFA_1992_DHS_v01_M	.	4000	1	38.80
1998	DHS	BFA_1998_DHS_v01_M	.	3686	1	41.44
2003	DHS	BFA_2003_DHS_v01_M	.	8087	1	43.29
2006	MICS	BFA_2006_MICS_v01_M	.	4958	1	42.80
2010	DHS	BFA_2010_DHS_v01_M	.	6525	1	34.51

Note: A note.

Burundi

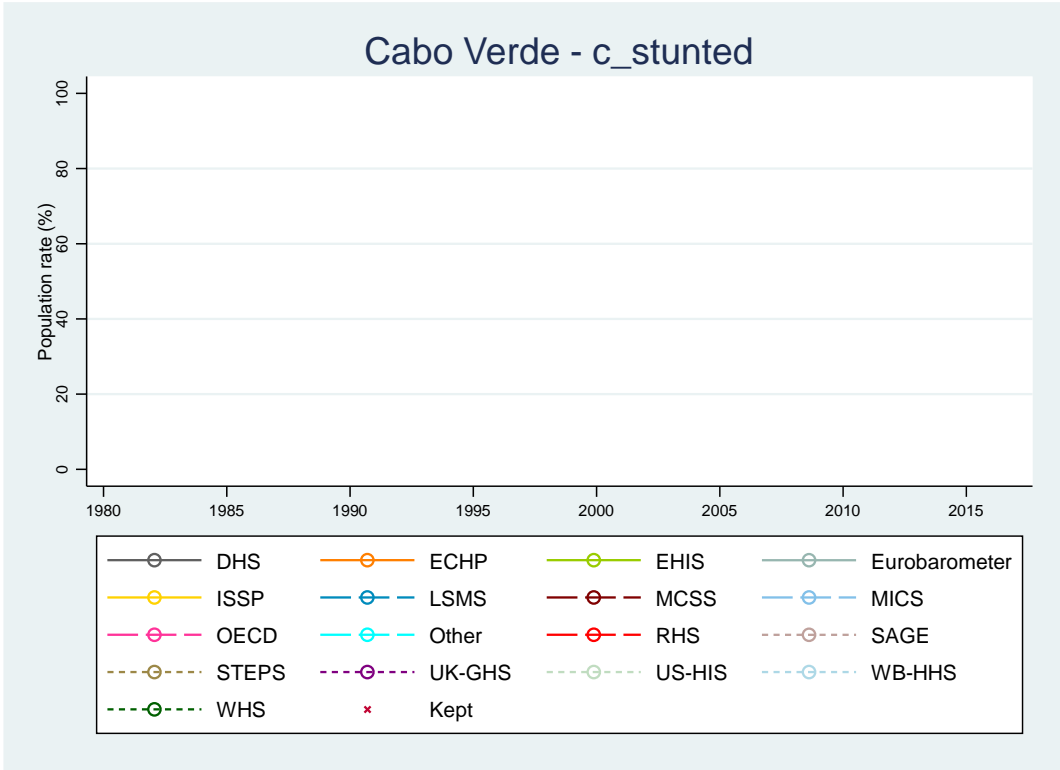
Note: see note to data table for explanation of legend.

Surveys for Burundi

<i>Year</i>	<i>Coll.</i>	<i>Ref ID.</i>	<i>Recall period</i>	<i>N</i>	<i>Kept</i>	<i>Pop</i>
2000	MICS	BDI_2000_MICS_v01_M	.	2607	1	62.75
2010	DHS	BDI_2010_DHS_v01_M	.	3431	1	57.75

Note: A note.

Cabo Verde



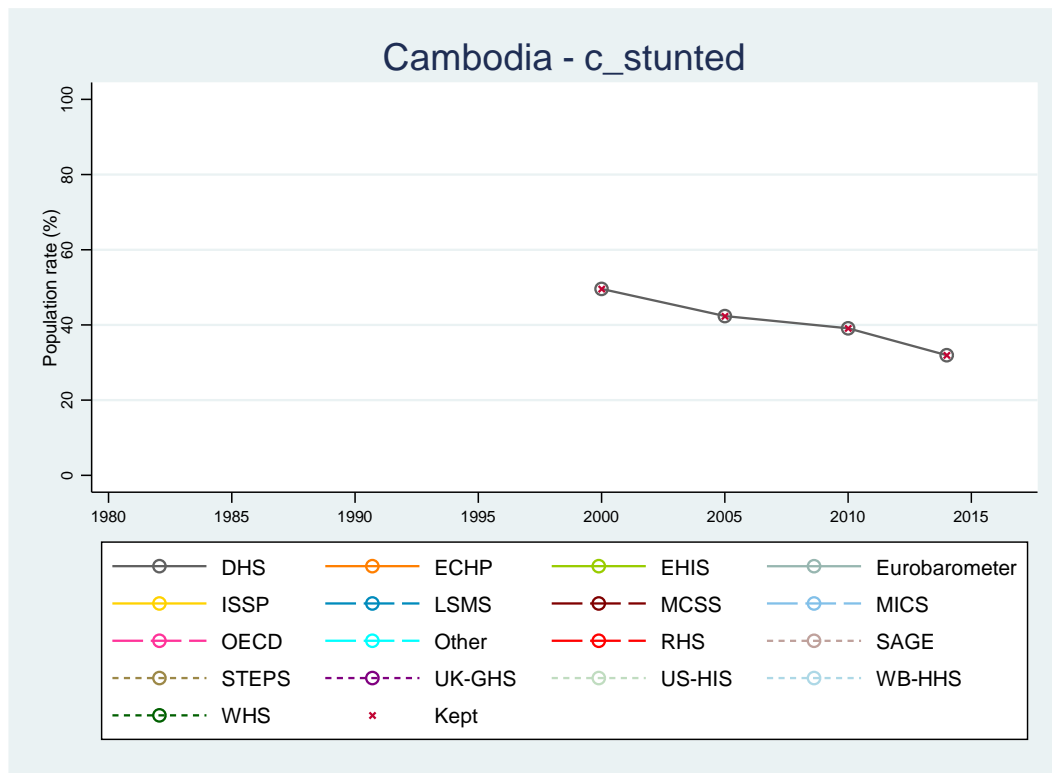
Note: see note to data table for explanation of legend.

Surveys for Cabo Verde

Year	Coll.	Ref ID.	Recall	period	N	Kept	Pop
------	-------	---------	--------	--------	---	------	-----

Note: A note.

Cambodia



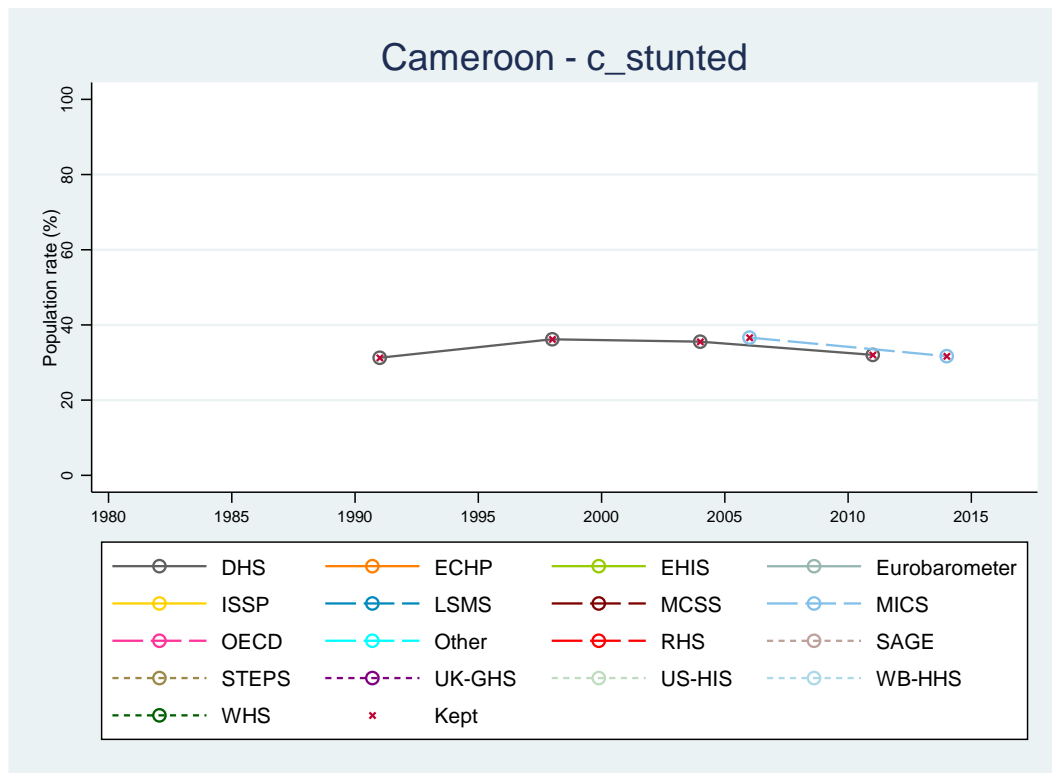
Note: see note to data table for explanation of legend.

Surveys for Cambodia

Year	Coll.	Ref ID.	Recall period	N	Kept	Pop
2000	DHS	KHM_2000_DHS_v01_M	.	3511	1	49.59
2005	DHS	KHM_2005_DHS_v01_M	.	3577	1	42.35
2010	DHS	KHM_2010_DHS_v01_M	.	3691	1	39.11
2014	DHS	KHM_2014_DHS_v01_M	.	4314	1	31.96

Note: A note.

Cameroon



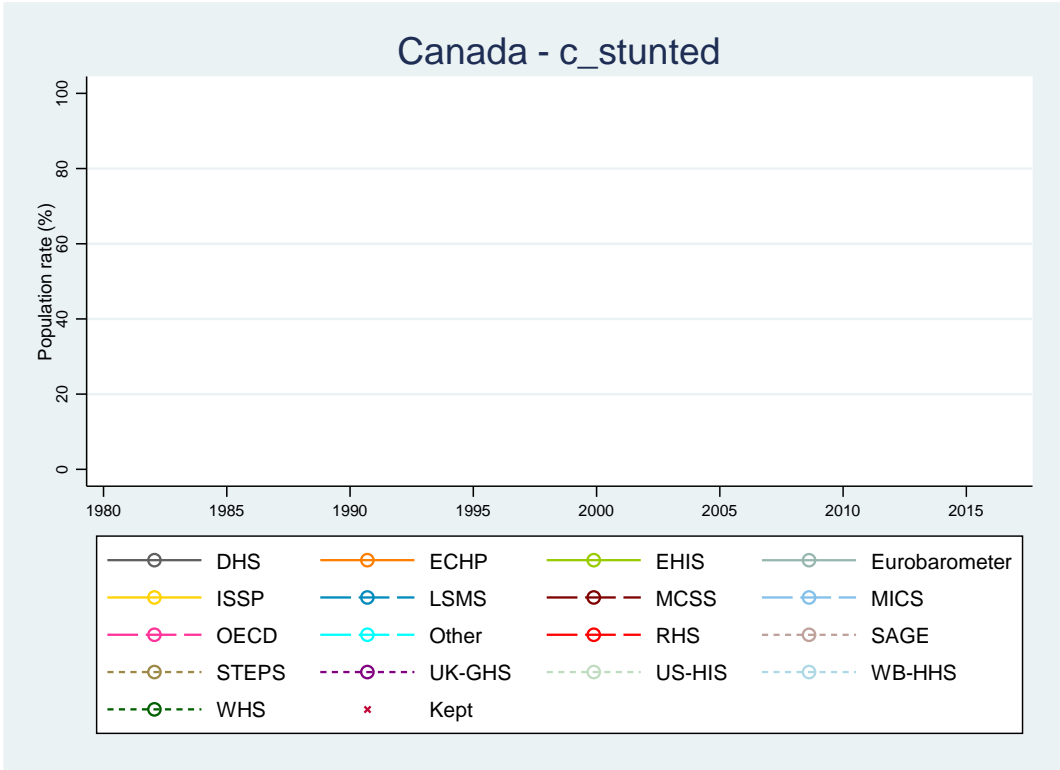
Note: see note to data table for explanation of legend.

Surveys for Cameroon

Year	Coll.	Ref ID.	Recall period	N	Kept	Pop
1991	DHS	CMR_1991_DHS_v01_M	.	2332	1	31.27
1998	DHS	CMR_1998_DHS_v01_M	.	1795	1	36.19
2004	DHS	CMR_2004_DHS_v01_M	.	3180	1	35.56
2006	MICS	CMR_2006_MICS_v01_M	.	5971	1	36.65
2011	DHS	CMR_2011_DHS_v01_M	.	5017	1	32.04
2014	MICS	CMR_2014_MICS_v01_M	.	6702	1	31.70

Note: A note.

Canada



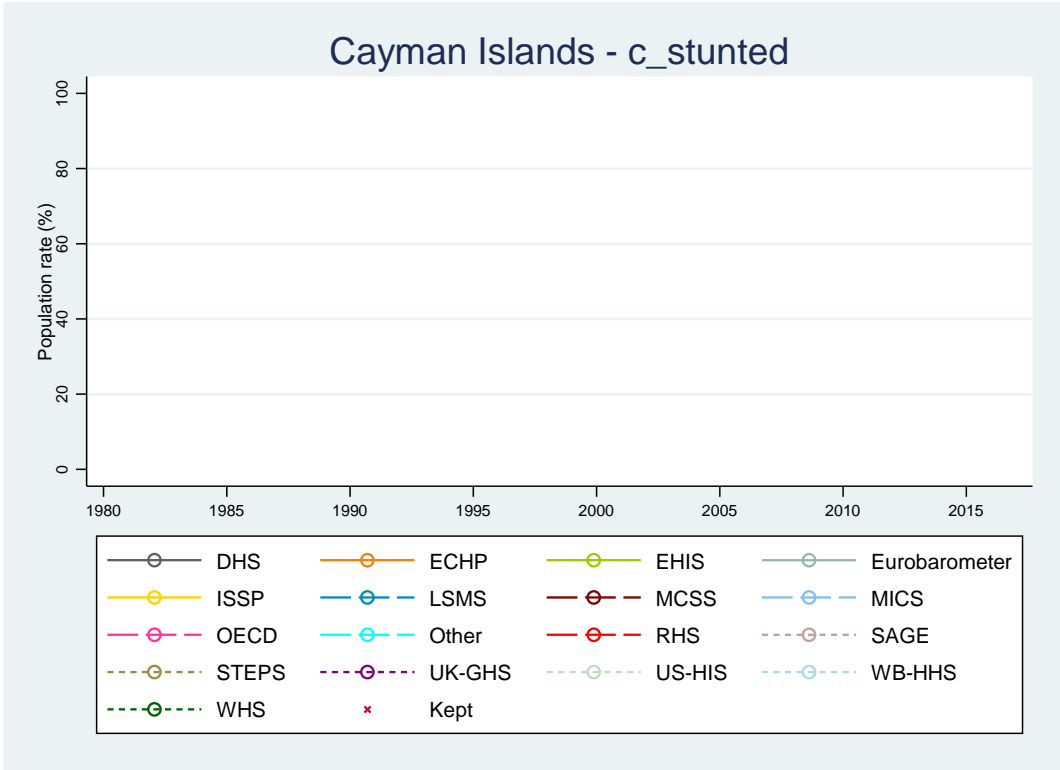
Note: see note to data table for explanation of legend.

Surveys for Canada

Year	Coll.	Ref ID.	Recall period	N	Kept	Pop
------	-------	---------	---------------	---	------	-----

Note: A note.

Cayman Islands



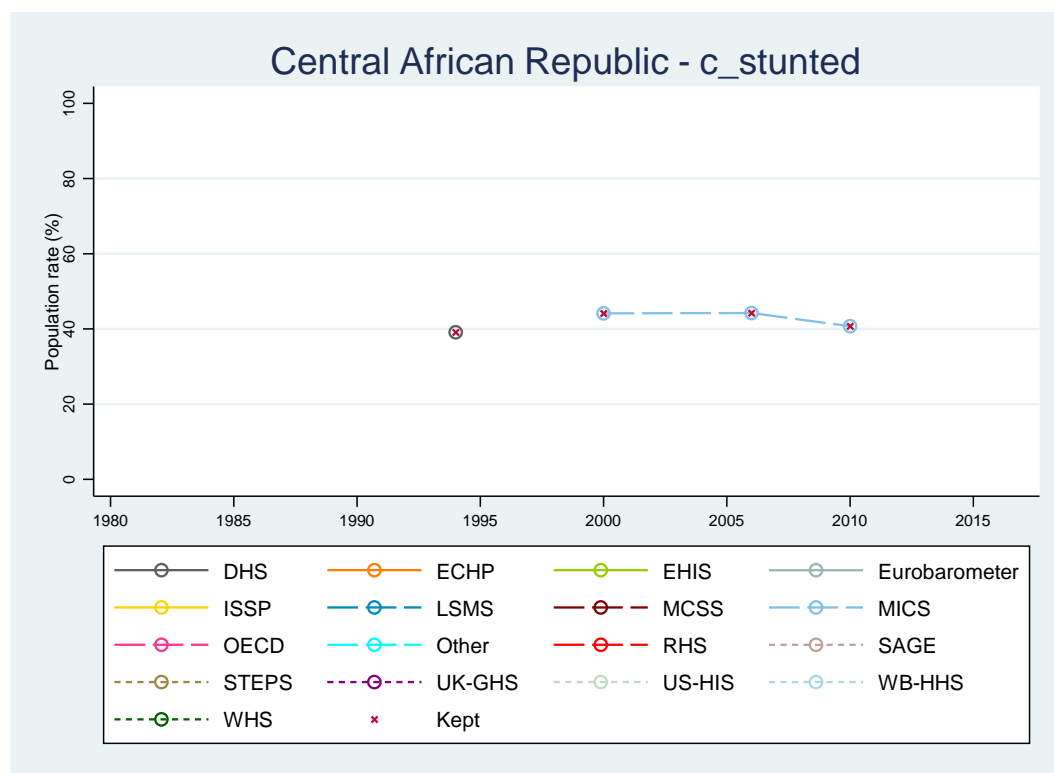
Note: see note to data table for explanation of legend.

Surveys for Cayman Islands

Year	Coll.	Ref ID.	Recall period	N	Kept	Pop
------	-------	---------	---------------	---	------	-----

Note: A note.

Central African Republic

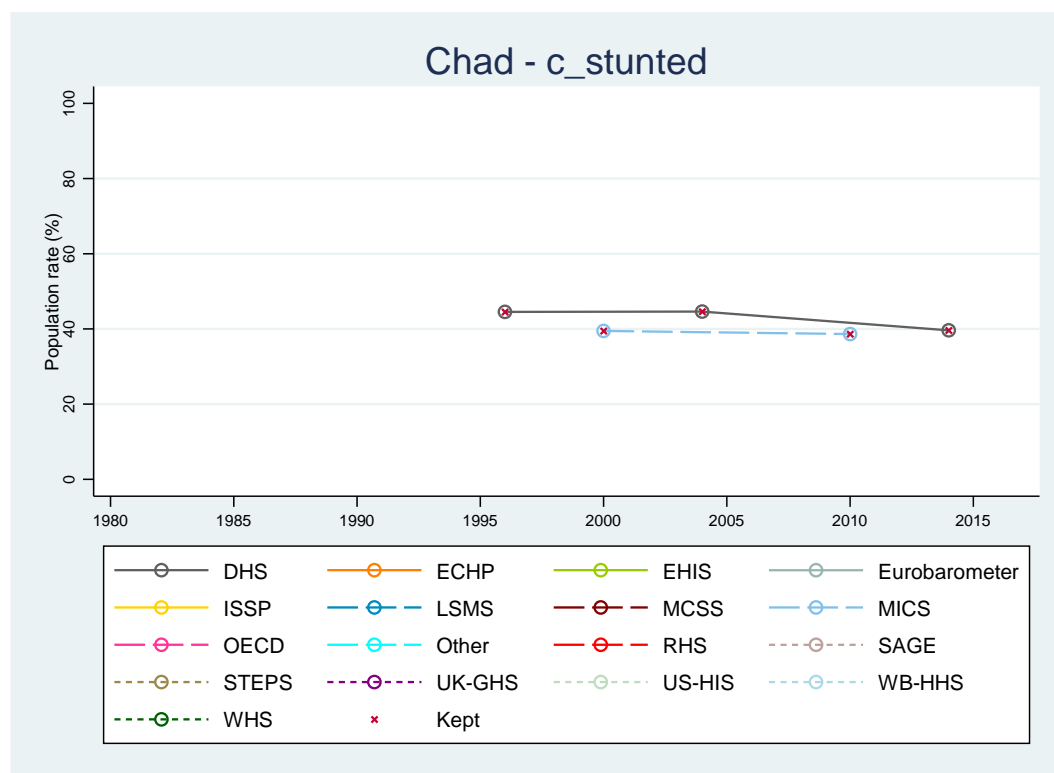


Note: see note to data table for explanation of legend.

Surveys for Central African Republic

Year	Coll.	Ref ID.	Recall period	N	Kept	Pop
1994	DHS	CAF_1994_DHS_v01_M	.	2301	1	39.12
2000	MICS	CAF_2000_MICS_v01_M	.	13065	1	44.16
2006	MICS	CAF_2006_MICS_v01_M	.	8860	1	44.23
2010	MICS	CAF_2010_MICS_v01_M	.	10169	1	40.73

Note: A note.

Chad

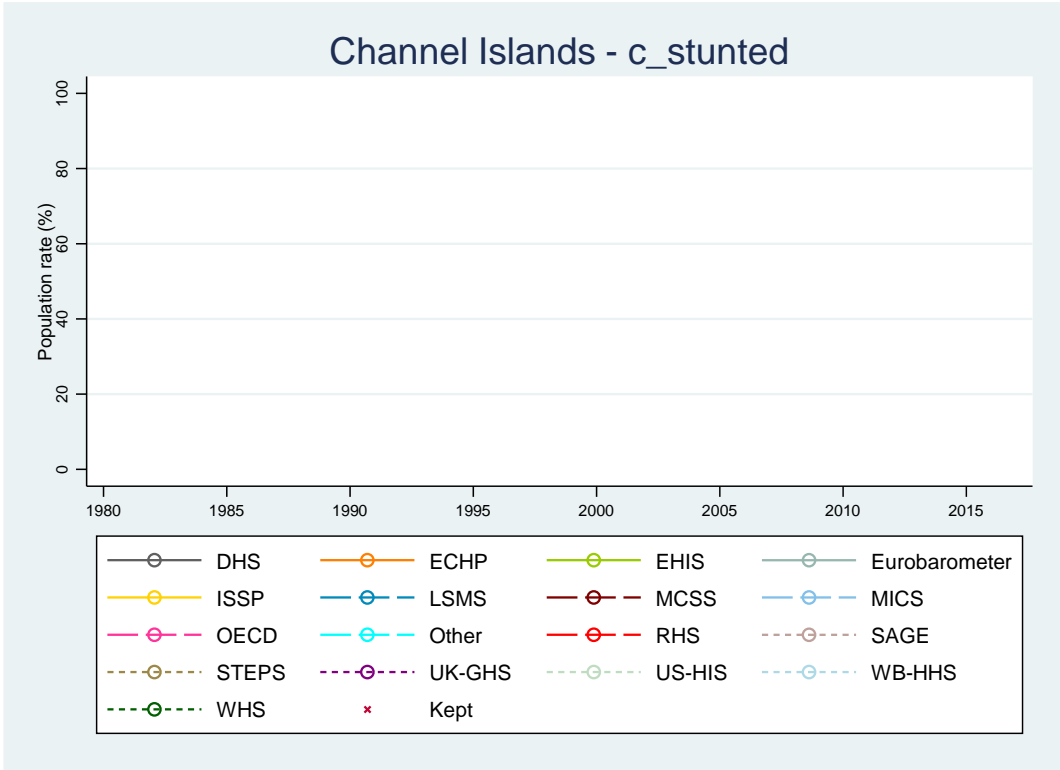
Note: see note to data table for explanation of legend.

Surveys for Chad

<i>Year</i>	<i>Coll.</i>	<i>Ref ID.</i>	<i>Recall period</i>	<i>N</i>	<i>Kept</i>	<i>Pop</i>
1996	DHS	TCD_1996_DHS_v01_M	.	5505	1	44.54
2000	MICS	TCD_2000_MICS_v01_M	.	5255	1	39.47
2004	DHS	TCD_2004_DHS_v01_M	.	4384	1	44.62
2010	MICS	TCD_2010_MICS_v01_M	.	12558	1	38.65
2014	DHS	TCD_2014_DHS_v01_M	.	9809	1	39.64

Note: A note.

Channel Islands



Note: see note to data table for explanation of legend.

Surveys for Channel Islands

Year	Coll.	Ref ID.	Recall	period	N	Kept	Pop
------	-------	---------	--------	--------	---	------	-----

Note: A note.

Chile



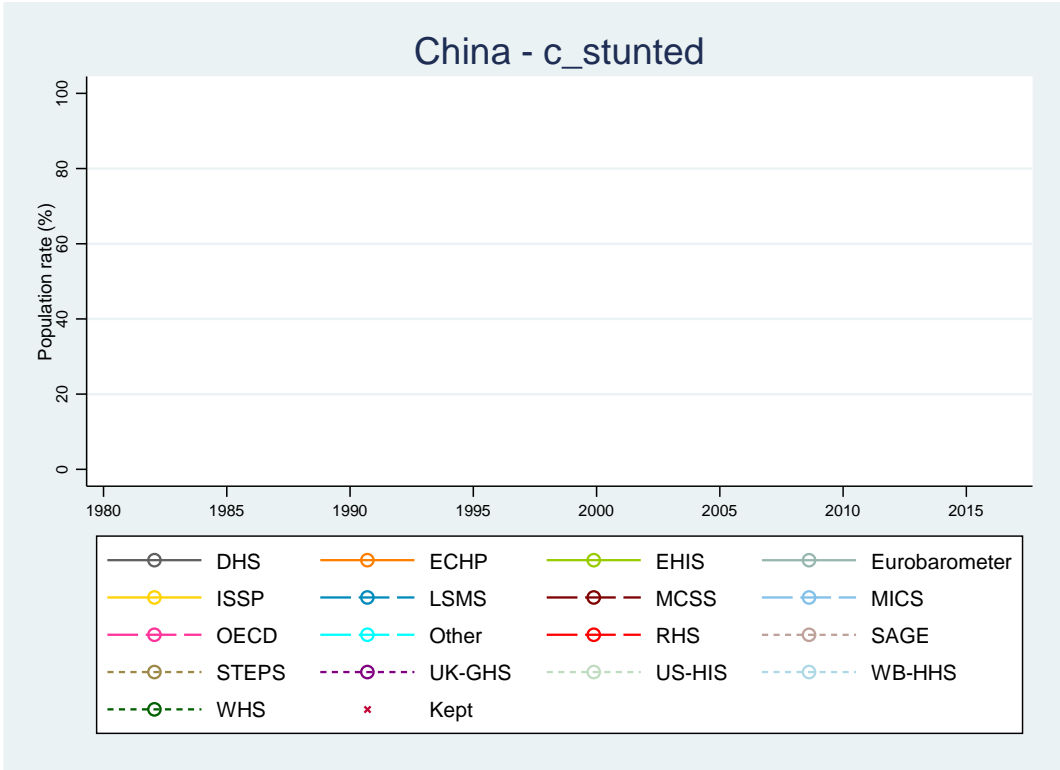
Note: see note to data table for explanation of legend.

Surveys for Chile

Year	Coll.	Ref ID.	Recall period	N	Kept	Pop
------	-------	---------	---------------	---	------	-----

Note: A note.

China



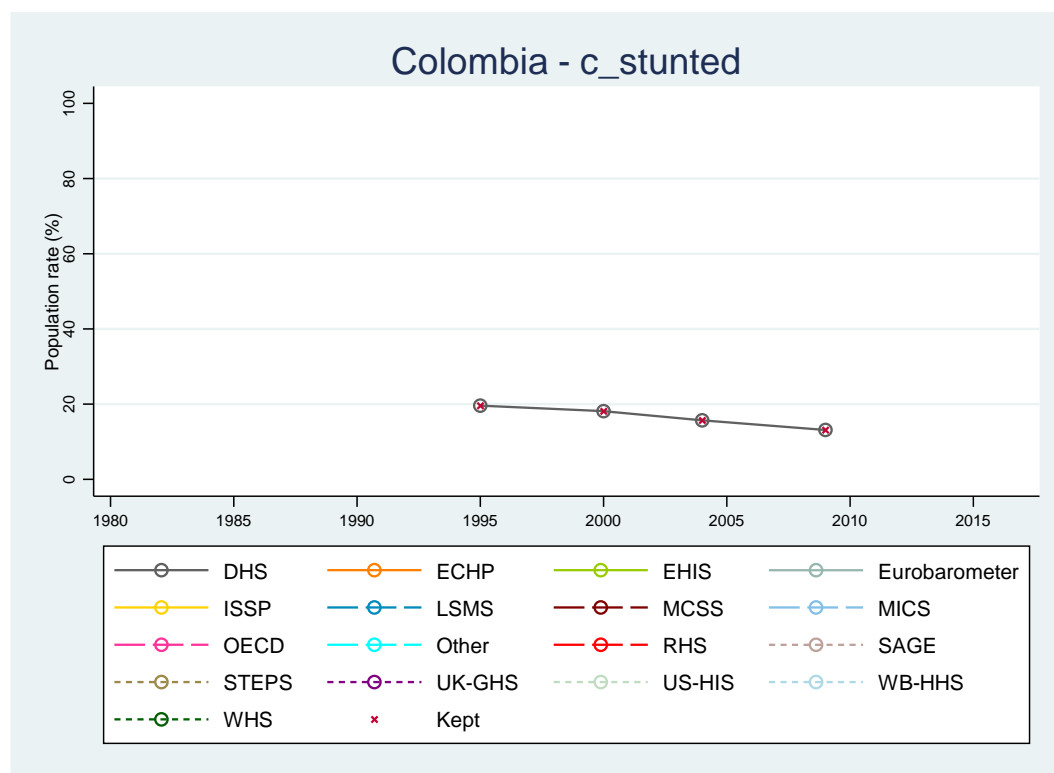
Note: see note to data table for explanation of legend.

Surveys for China

Year	Coll.	Ref ID.	Recall period	N	Kept	Pop
------	-------	---------	---------------	---	------	-----

Note: A note.

Colombia

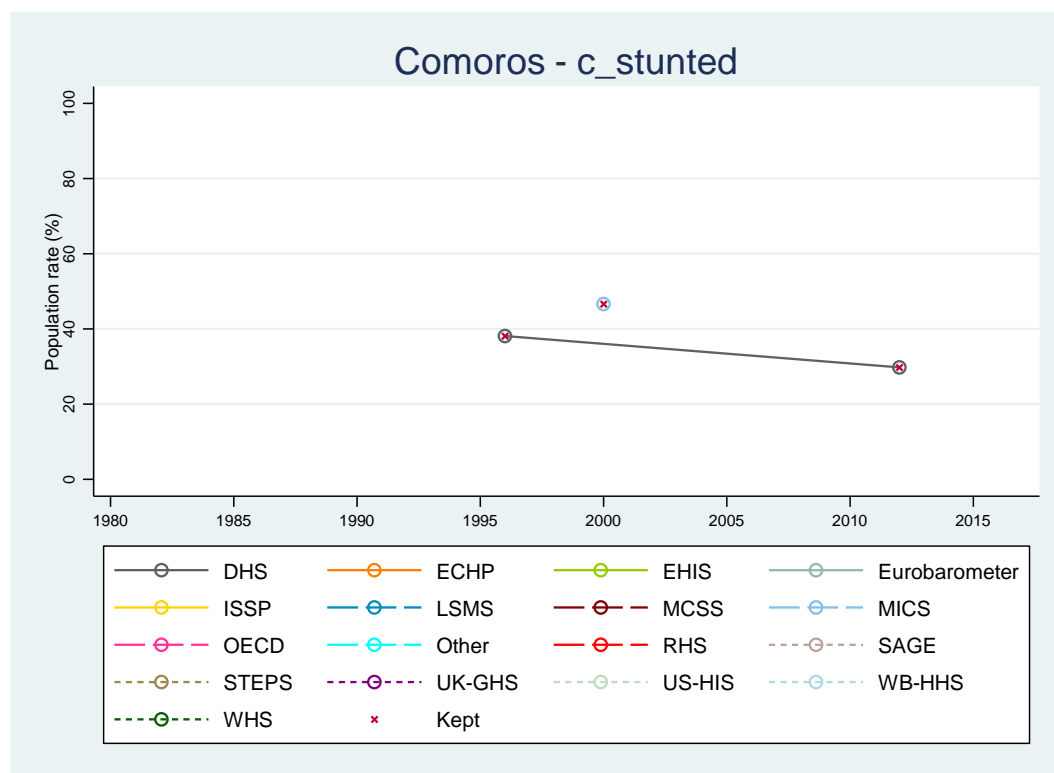


Note: see note to data table for explanation of legend.

Surveys for Colombia

Year	Coll.	Ref ID.	Recall period	N	Kept	Pop
1995	DHS	COL_1995_DHS_v01_M	.	4520	1	19.60
2000	DHS	COL_2000_DHS_v01_M	.	4199	1	18.13
2004	DHS	COL_2004_DHS_v01_M	.	12289	1	15.70
2009	DHS	COL_2009_DHS_v01_M	.	15710	1	13.13

Note: A note.

Comoros

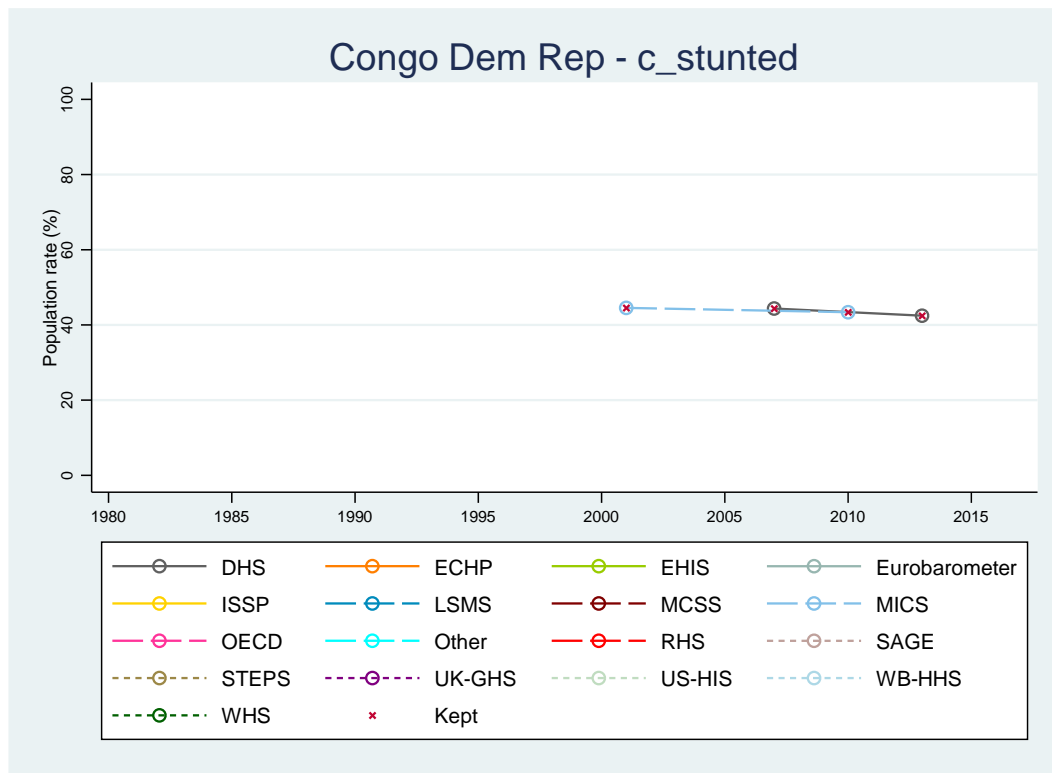
Note: see note to data table for explanation of legend.

Surveys for Comoros

<i>Year</i>	<i>Coll.</i>	<i>Ref ID.</i>	<i>Recall period</i>	<i>N</i>	<i>Kept</i>	<i>Pop</i>
1996	DHS	COM_1996_DHS_v01_M	.	934	1	38.12
2000	MICS	COM_2000_MICS_v01_M	.	3783	1	46.64
2012	DHS	COM_2012_DHS_v01_M	.	2384	1	29.77

Note: A note.

Congo Dem Rep



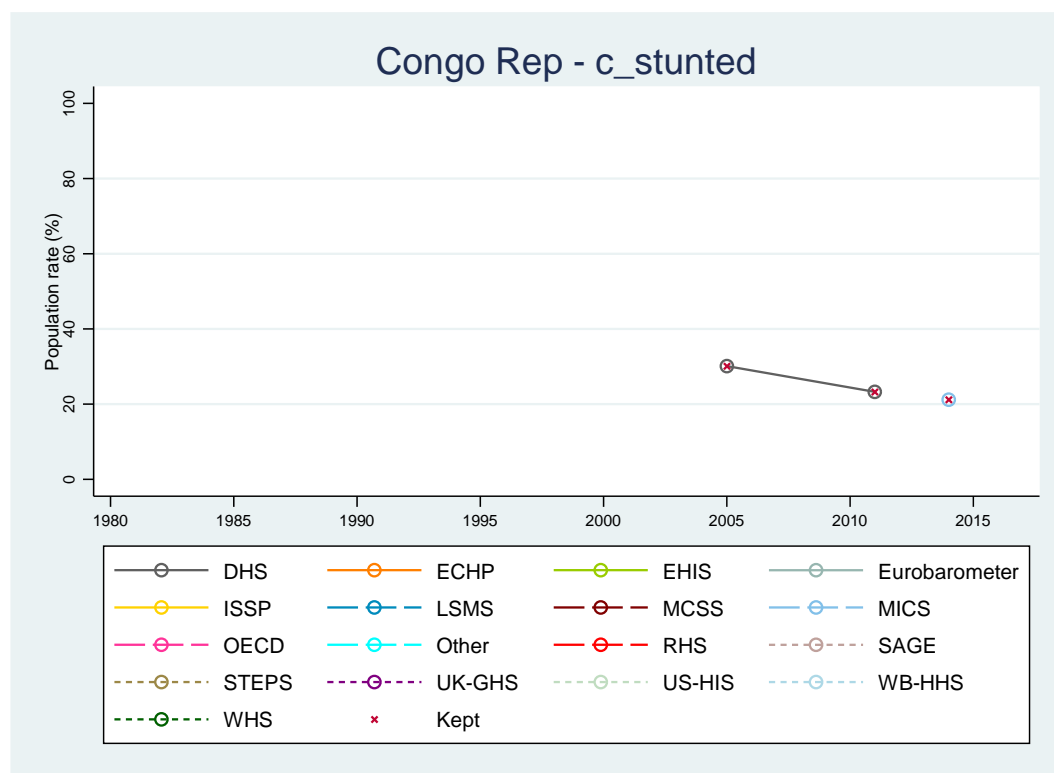
Note: see note to data table for explanation of legend.

Surveys for Congo Dem Rep

<i>Year</i>	<i>Coll.</i>	<i>Ref ID.</i>	<i>Recall period</i>	<i>N</i>	<i>Kept</i>	<i>Pop</i>
2001	MICS	COD_2001_MICS_v01_M	.	9519	1	44.54
2007	DHS	COD_2007_DHS_v01_M	.	3248	1	44.37
2010	MICS	COD_2010_MICS_v01_M	.	10521	1	43.39
2013	DHS	COD_2013_DHS_v01_M	.	8046	1	42.46

Note: A note.

Congo Rep



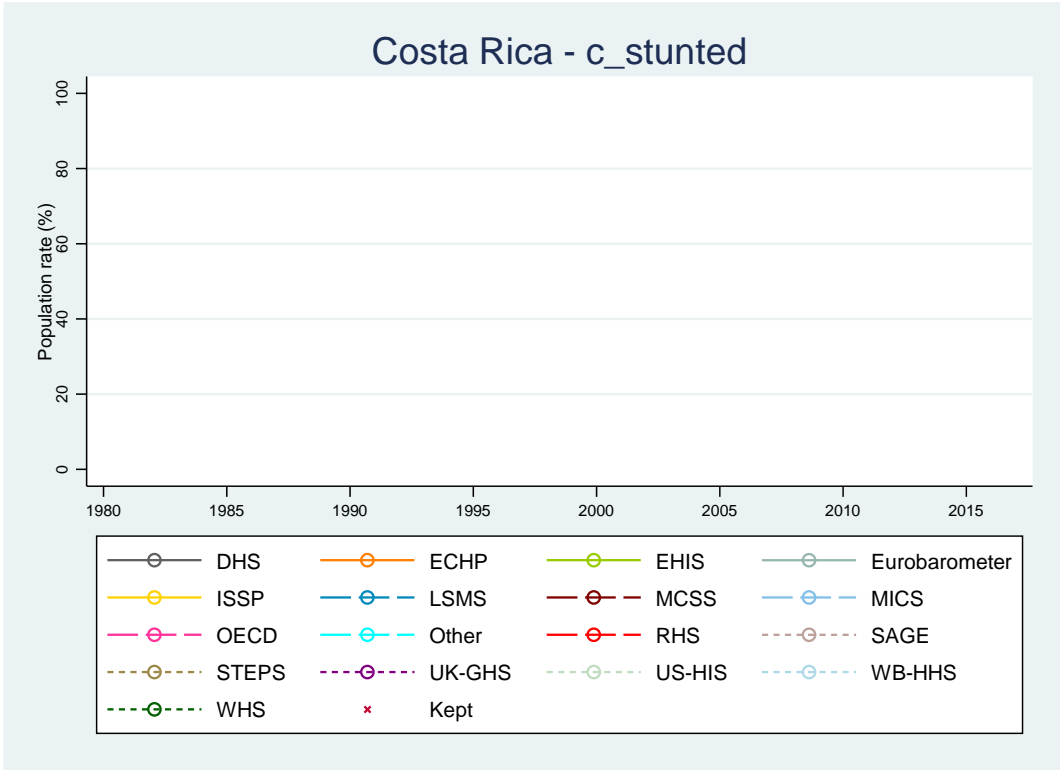
Note: see note to data table for explanation of legend.

Surveys for Congo Rep

Year	Coll.	Ref ID.	Recall period	N	Kept	Pop
2005	DHS	COG_2005_DHS_v01_M	.	3876	1	30.11
2011	DHS	COG_2011_DHS_v01_M	.	4467	1	23.27
2014	MICS	COG_2014_MICS_v01_M	.	8662	1	21.19

Note: A note.

Costa Rica



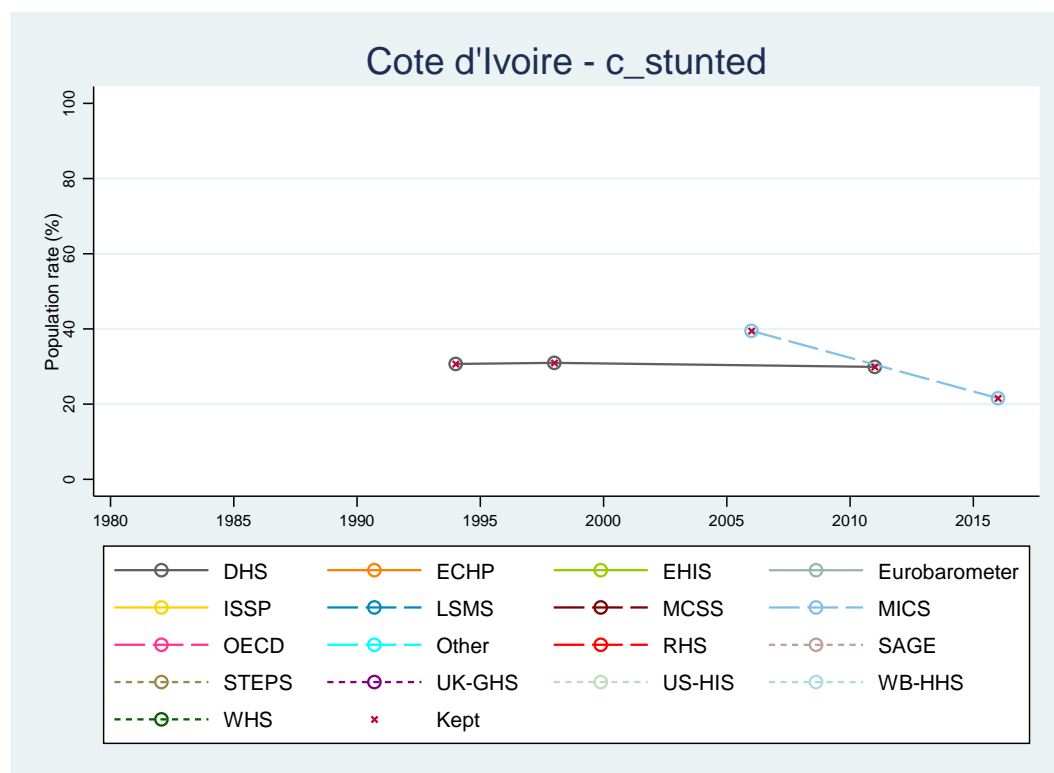
Note: see note to data table for explanation of legend.

Surveys for Costa Rica

Year	Coll.	Ref ID.	Recall period	N	Kept	Pop
------	-------	---------	---------------	---	------	-----

Note: A note.

Cote d'Ivoire



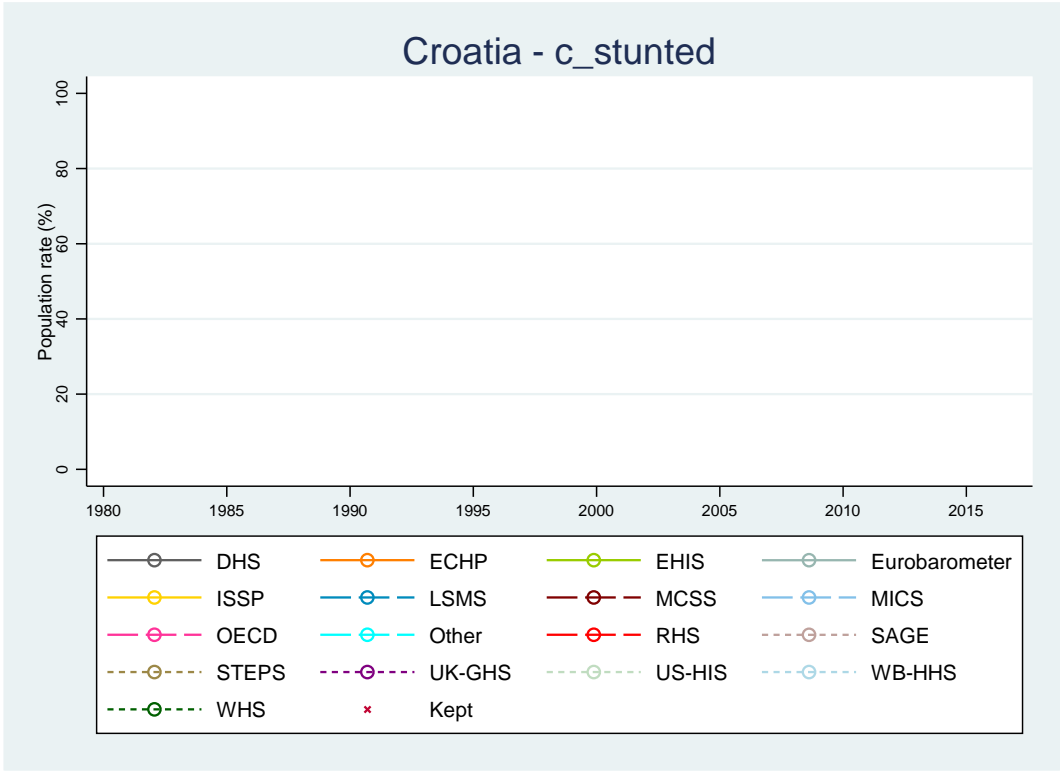
Note: see note to data table for explanation of legend.

Surveys for Cote d'Ivoire

Year	Coll.	Ref ID.	Recall period	N	Kept	Pop
1994	DHS	CIV_1994_DHS_v01_M	.	3376	1	30.69
1998	DHS	CIV_1998_DHS_v01_M	.	1489	1	30.98
2006	MICS	CIV_2006_MICS_v01_M	.	8380	1	39.49
2011	DHS	CIV_2011_DHS_v01_M	.	3193	1	29.91
2016	MICS	CIV_2016_MICS_v01_M	.	8743	1	21.58

Note: A note.

Croatia



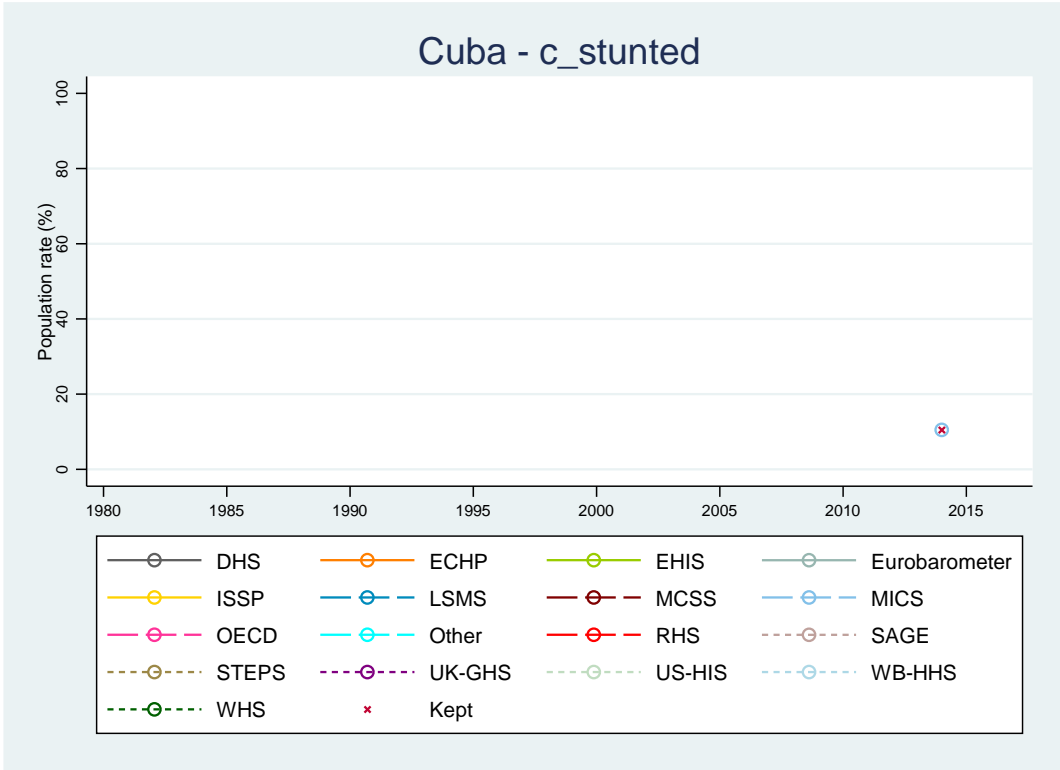
Note: see note to data table for explanation of legend.

Surveys for Croatia

Year	Coll.	Ref ID.	Recall period	N	Kept	Pop
------	-------	---------	---------------	---	------	-----

Note: A note.

Cuba



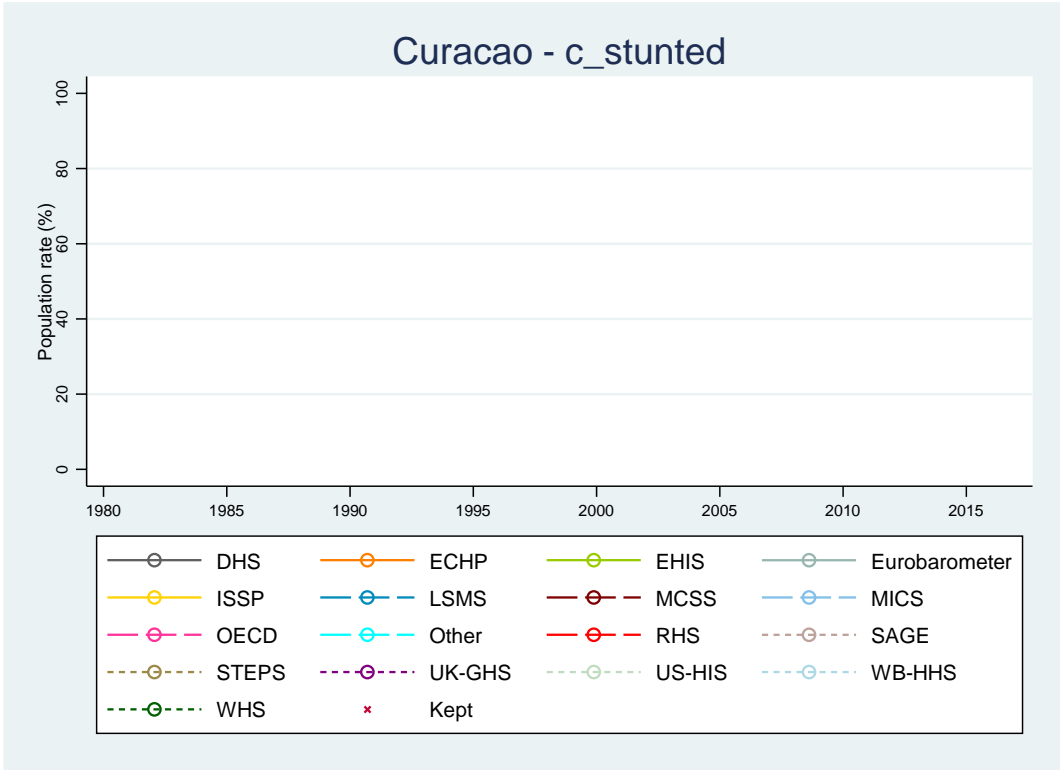
Note: see note to data table for explanation of legend.

Surveys for Cuba

Year	Coll.	Ref ID.	Recall period	N	Kept	Pop
2014	MICS	CUB_2014_MICS_v01_M	.	5291	1	10.50

Note: A note.

Curacao



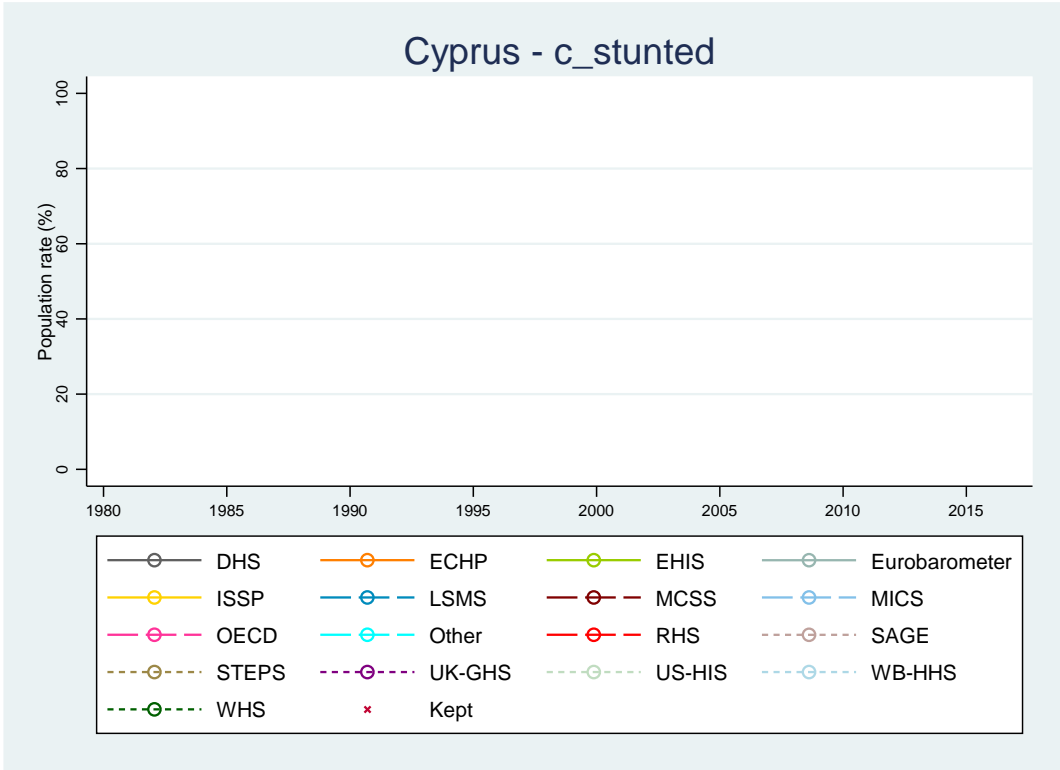
Note: see note to data table for explanation of legend.

Surveys for Curacao

Year	Coll.	Ref ID.	Recall period	N	Kept	Pop
------	-------	---------	---------------	---	------	-----

Note: A note.

Cyprus



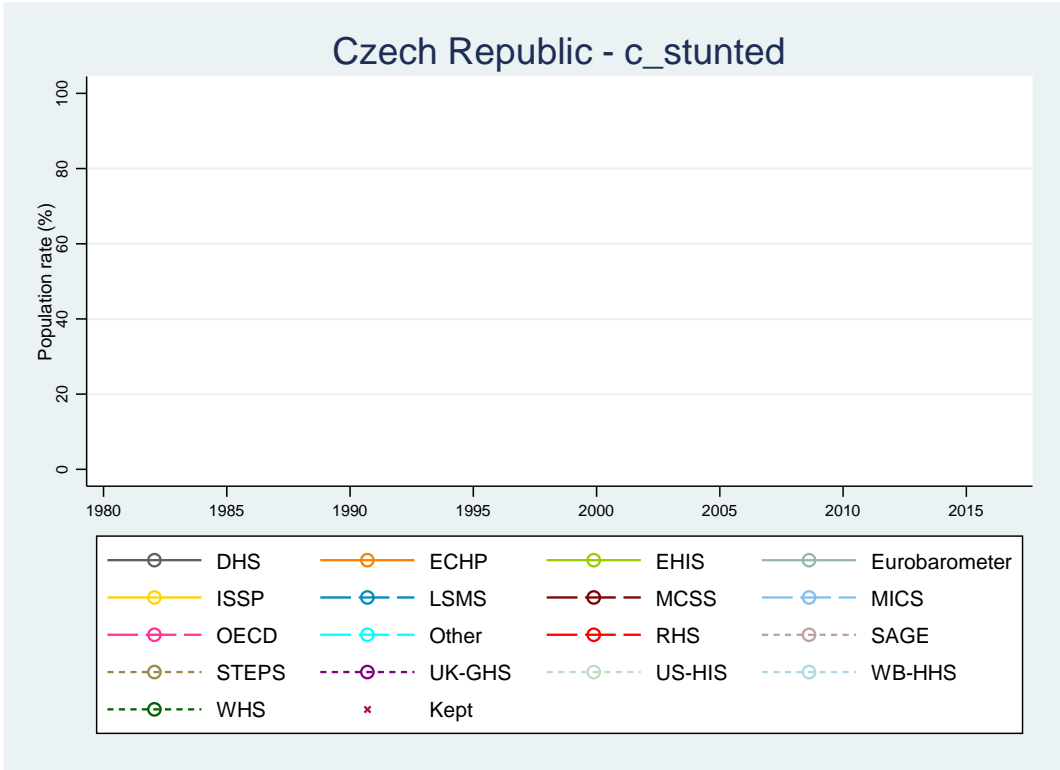
Note: see note to data table for explanation of legend.

Surveys for Cyprus

Year	Coll.	Ref ID.	Recall	period	N	Kept	Pop
------	-------	---------	--------	--------	---	------	-----

Note: A note.

Czech Republic



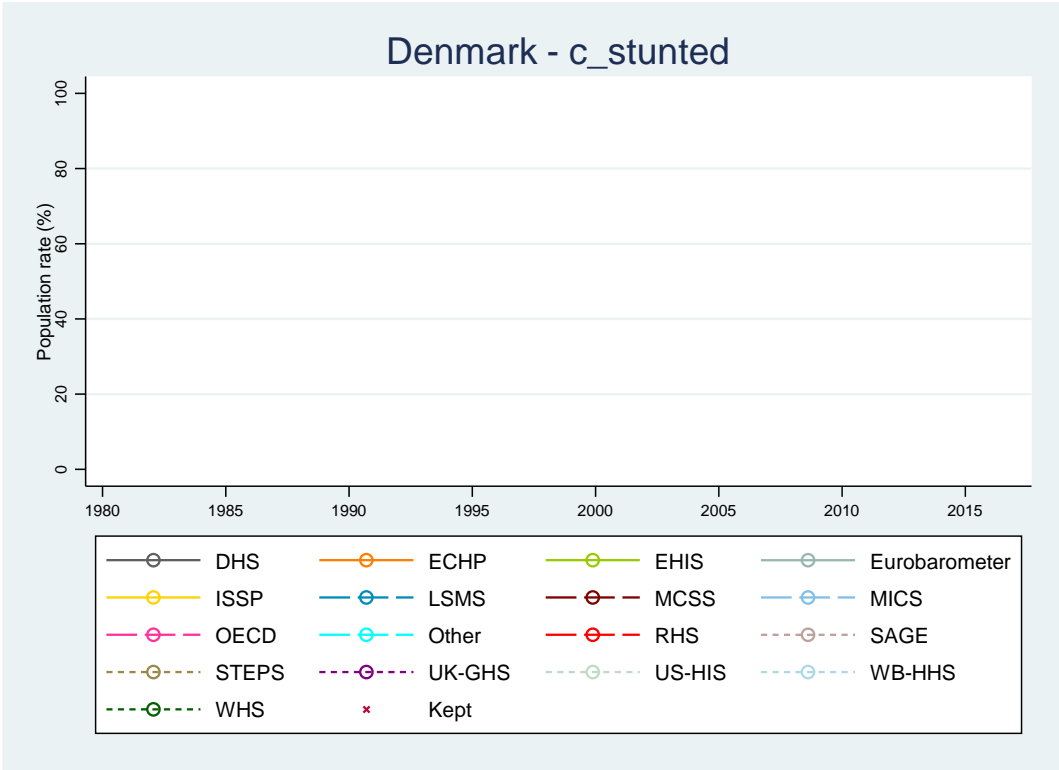
Note: see note to data table for explanation of legend.

Surveys for Czech Republic

Year	Coll.	Ref ID.	Recall period	N	Kept	Pop
------	-------	---------	---------------	---	------	-----

Note: A note.

Denmark



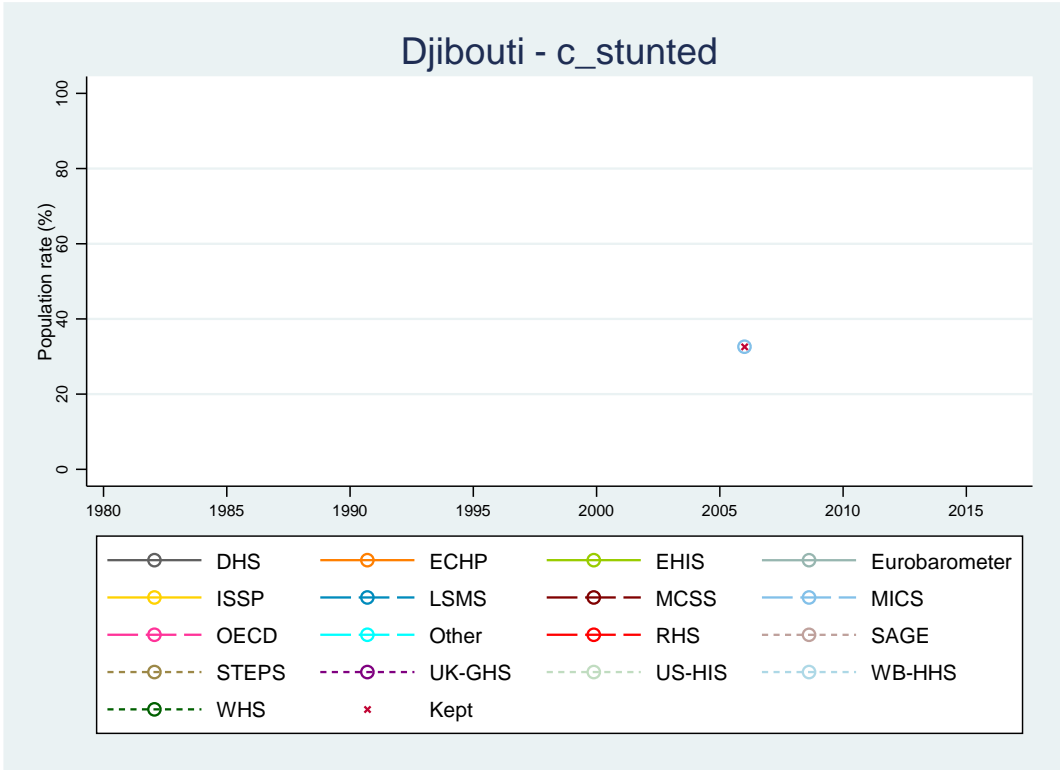
Note: see note to data table for explanation of legend.

Surveys for Denmark

Year	Coll.	Ref ID.	Recall period	N	Kept	Pop
------	-------	---------	---------------	---	------	-----

Note: A note.

Djibouti



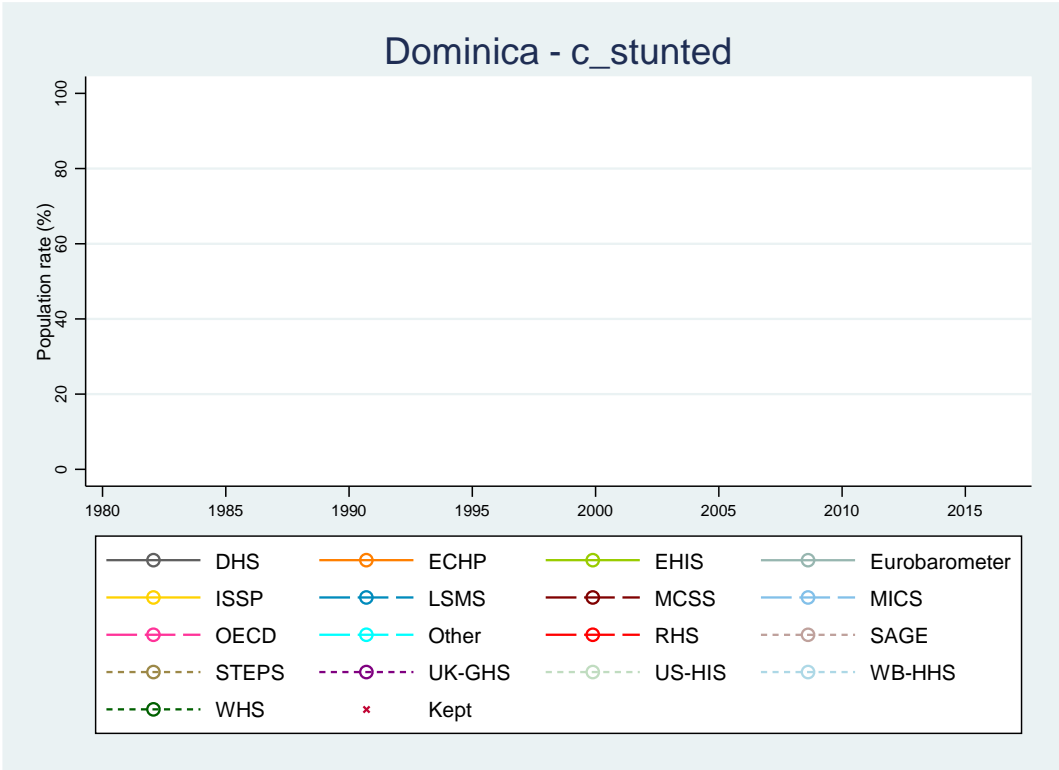
Note: see note to data table for explanation of legend.

Surveys for Djibouti

Year	Coll.	Ref ID.	Recall period	N	Kept	Pop
2006	MICS	DJI_2006_MICS_v01_M	.	2063	1	32.61

Note: A note.

Dominica



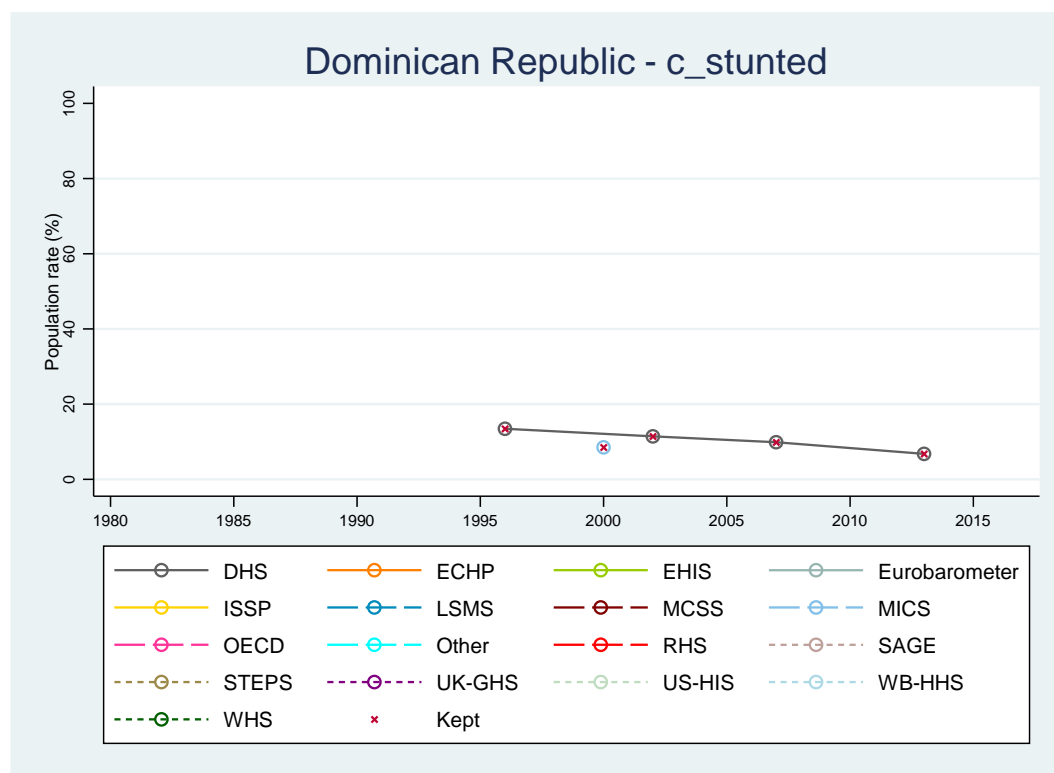
Note: see note to data table for explanation of legend.

Surveys for Dominica

Year	Coll.	Ref ID.	Recall period	N	Kept	Pop
------	-------	---------	---------------	---	------	-----

Note: A note.

Dominican Republic



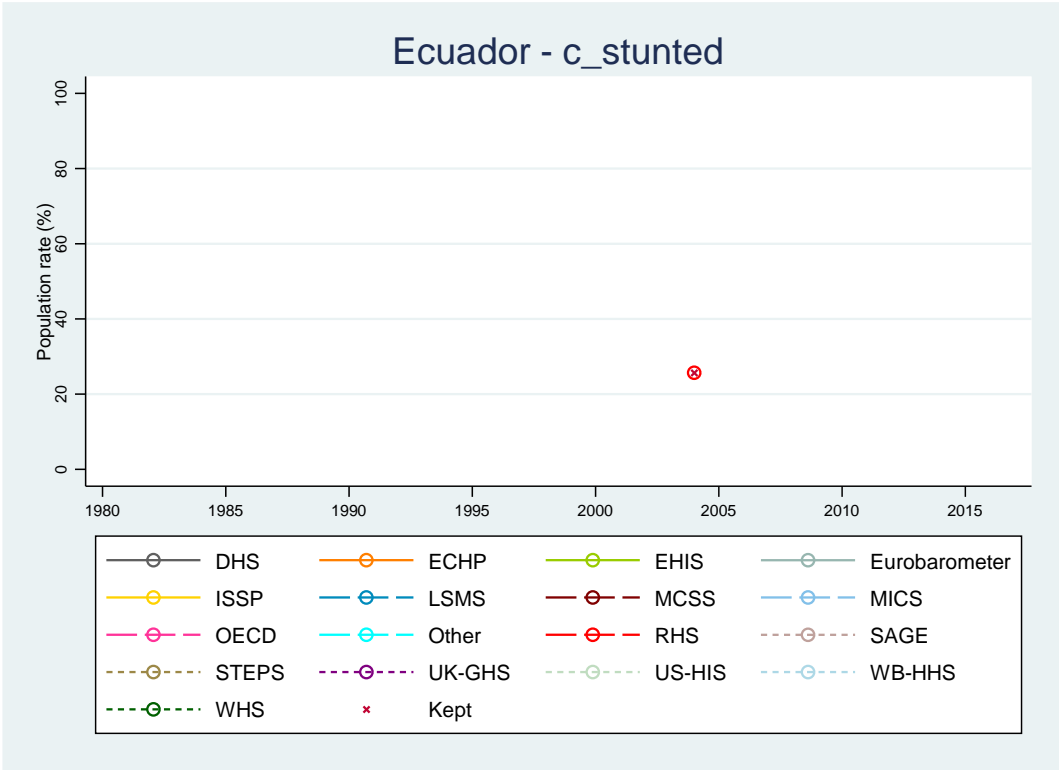
Note: see note to data table for explanation of legend.

Surveys for Dominican Republic

Year	Coll.	Ref ID.	Recall period	N	Kept	Pop
1996	DHS	DOM_1996_DHS_v01_M	.	3732	1	13.45
2000	MICS	DOM_2000_MICS_v01_M	.	1873	1	8.51
2002	DHS	DOM_2002_DHS_v01_M	.	9228	1	11.42
2007	DHS	DOM_2007_DHS_v01_M	.	9205	1	9.87
2013	DHS	DOM_2013_DHS_v01_M	.	3156	1	6.77

Note: A note.

Ecuador



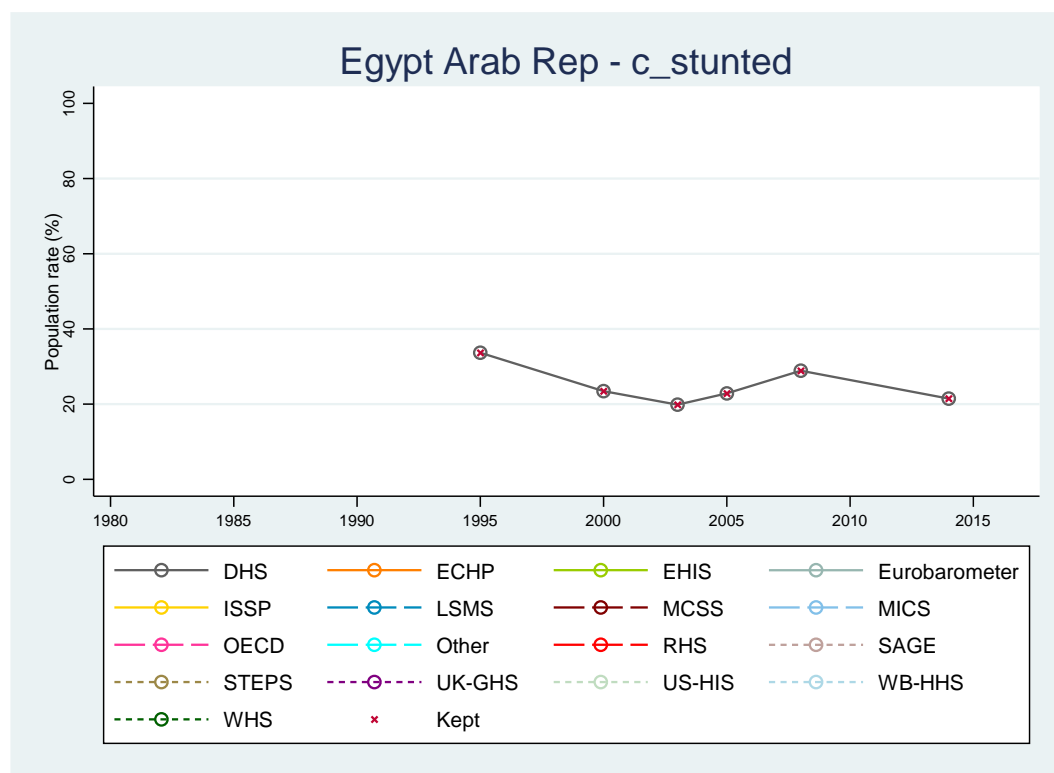
Note: see note to data table for explanation of legend.

Surveys for Ecuador

Year	Coll.	Ref ID.	Recall period	N	Kept	Pop
2004	RHS	ECU_2004_RHS_v01_M	.	5231	1	25.69

Note: A note.

Egypt Arab Rep

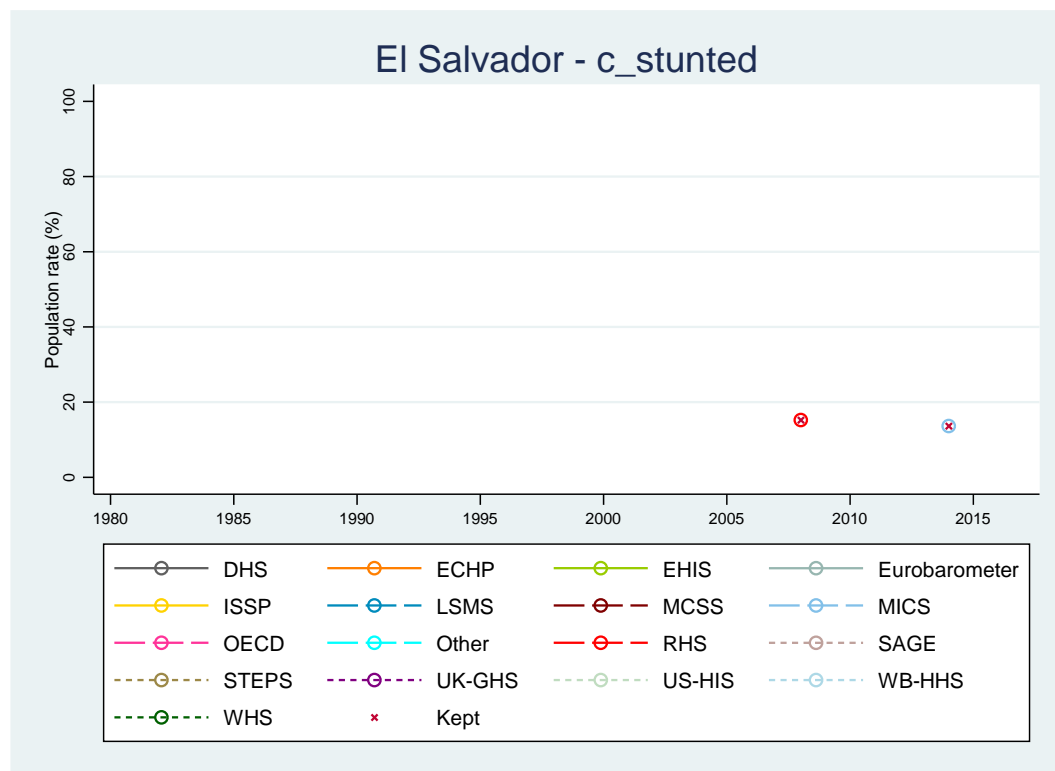


Note: see note to data table for explanation of legend.

Surveys for Egypt Arab Rep

Year	Coll.	Ref ID.	Recall period	N	Kept	Pop
1995	DHS	EGY_1995_DHS_v01_M	.	10305	1	33.67
2000	DHS	EGY_2000_DHS_v01_M	.	10322	1	23.46
2003	DHS	EGY_2003_DHS_v01_M	.	6068	1	19.87
2005	DHS	EGY_2005_DHS_v01_M	.	12361	1	22.85
2008	DHS	EGY_2008_DHS_v01_M	.	9464	1	28.89
2014	DHS	EGY_2014_DHS_v01_M	.	13663	1	21.48

Note: A note.

El Salvador

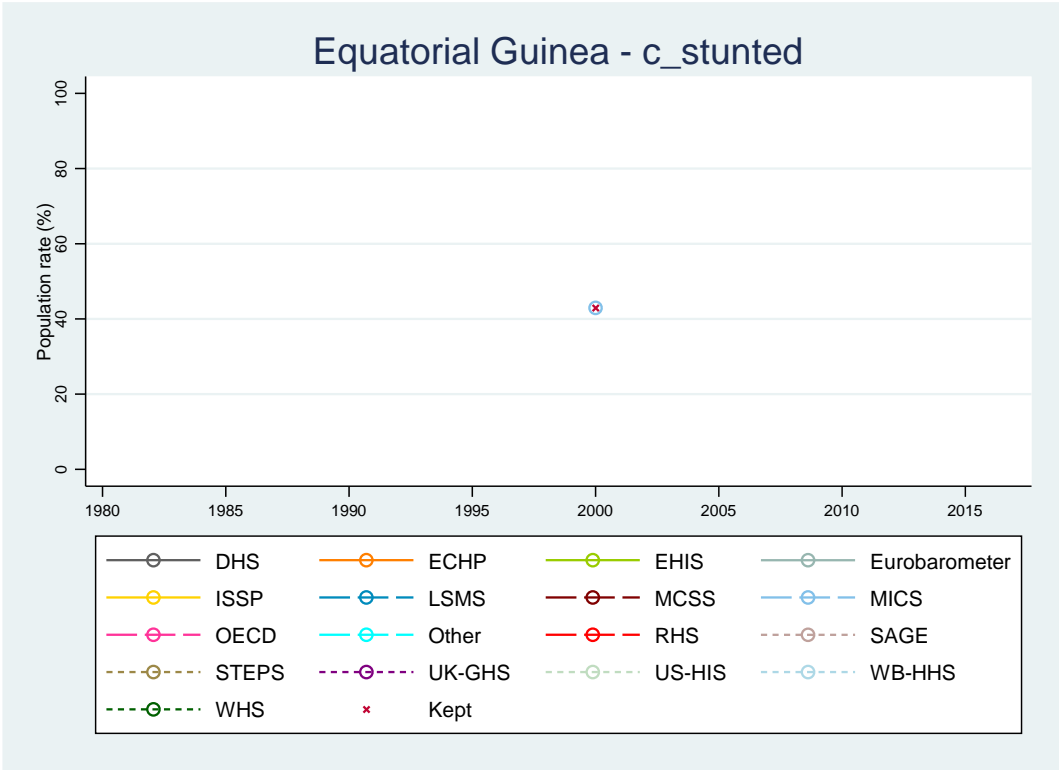
Note: see note to data table for explanation of legend.

Surveys for El Salvador

<i>Year</i>	<i>Coll.</i>	<i>Ref ID.</i>	<i>Recall period</i>	<i>N</i>	<i>Kept</i>	<i>Pop</i>
2008	RHS	SLV_2008_RHS_v01_M	.	4623	1	15.24
2014	MICS	SLV_2014_MICS_v01_M	.	7224	1	13.65

Note: A note.

Equatorial Guinea



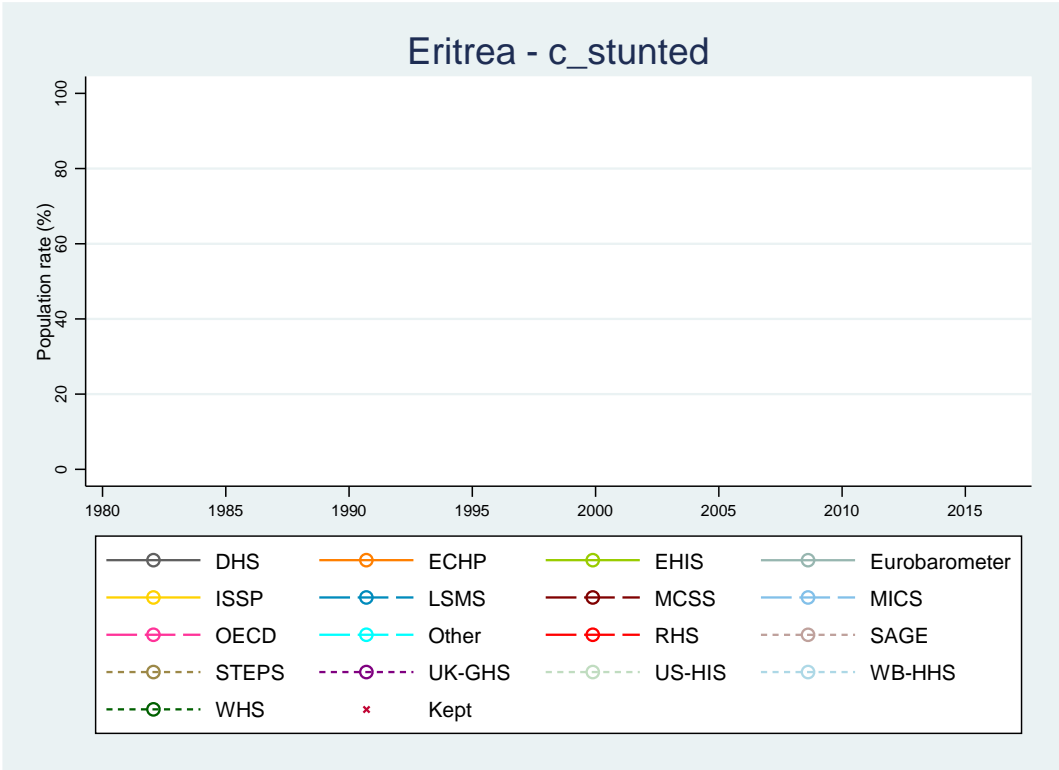
Note: see note to data table for explanation of legend.

Surveys for Equatorial Guinea

Year	Coll.	Ref ID.	Recall period	N	Kept	Pop
2000	MICS	GNQ_2000_MICS_v01_M	.	2250	1	42.94

Note: A note.

Eritrea



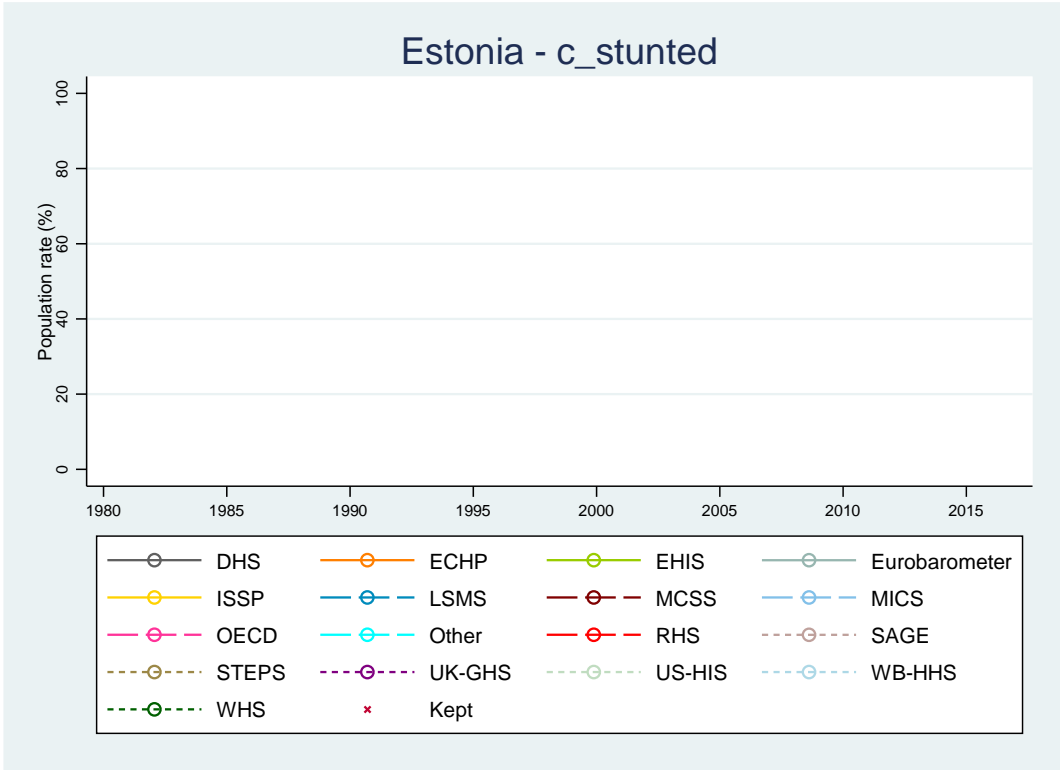
Note: see note to data table for explanation of legend.

Surveys for Eritrea

Year	Coll.	Ref ID.	Recall period	N	Kept	Pop
------	-------	---------	---------------	---	------	-----

Note: A note.

Estonia



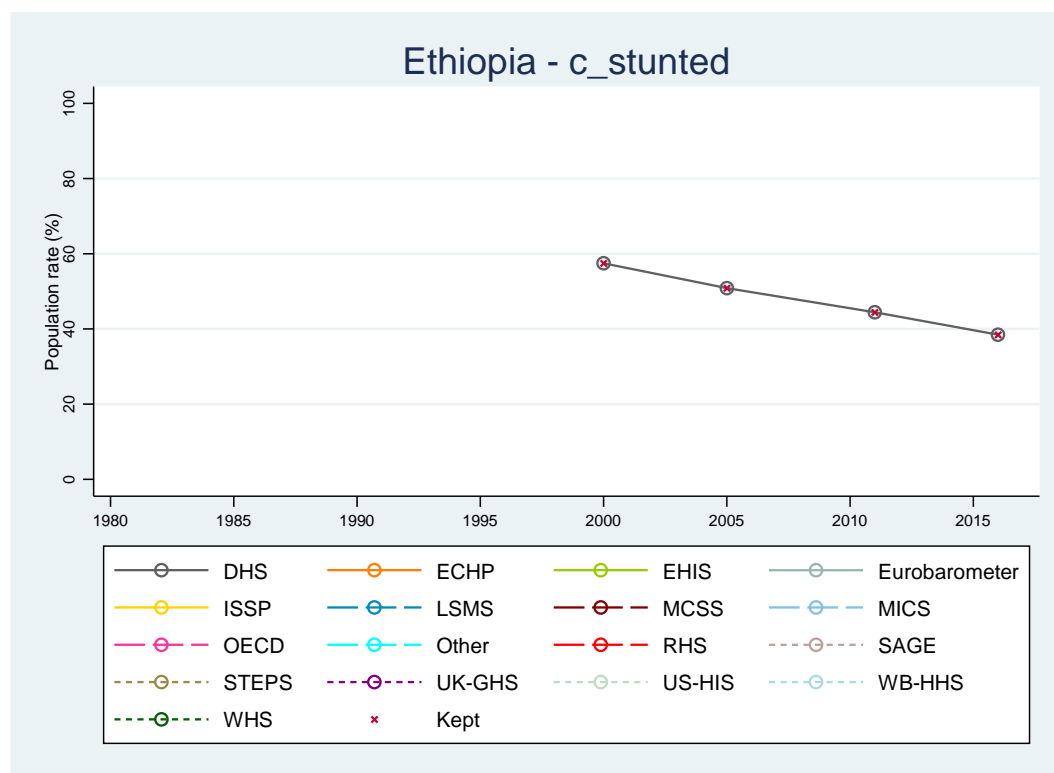
Note: see note to data table for explanation of legend.

Surveys for Estonia

Year	Coll.	Ref ID.	Recall period	N	Kept	Pop
------	-------	---------	---------------	---	------	-----

Note: A note.

Ethiopia



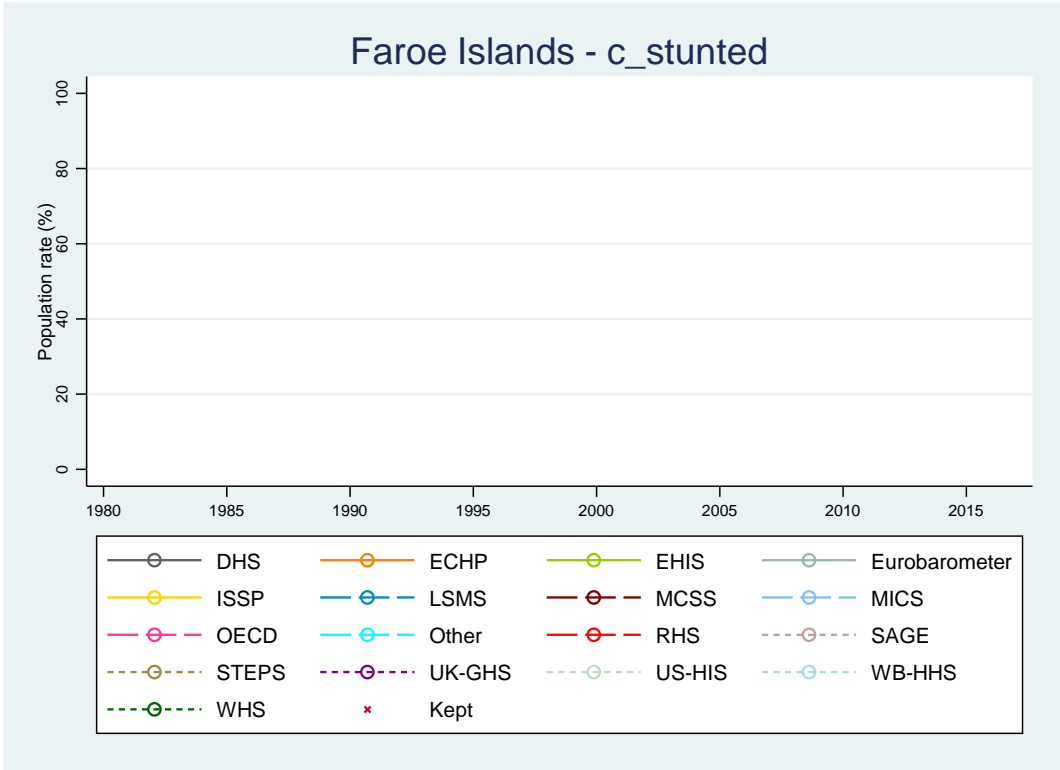
Note: see note to data table for explanation of legend.

Surveys for Ethiopia

Year	Coll.	Ref ID.	Recall period	N	Kept	Pop
2000	DHS	ETH_2000_DHS_v01_M	.	8534	1	57.48
2005	DHS	ETH_2005_DHS_v01_M	.	3842	1	50.86
2011	DHS	ETH_2011_DHS_v01_M	.	9587	1	44.44
2016	DHS	ETH_2016_DHS_v01_M	.	8789	1	38.47

Note: A note.

Faroe Islands



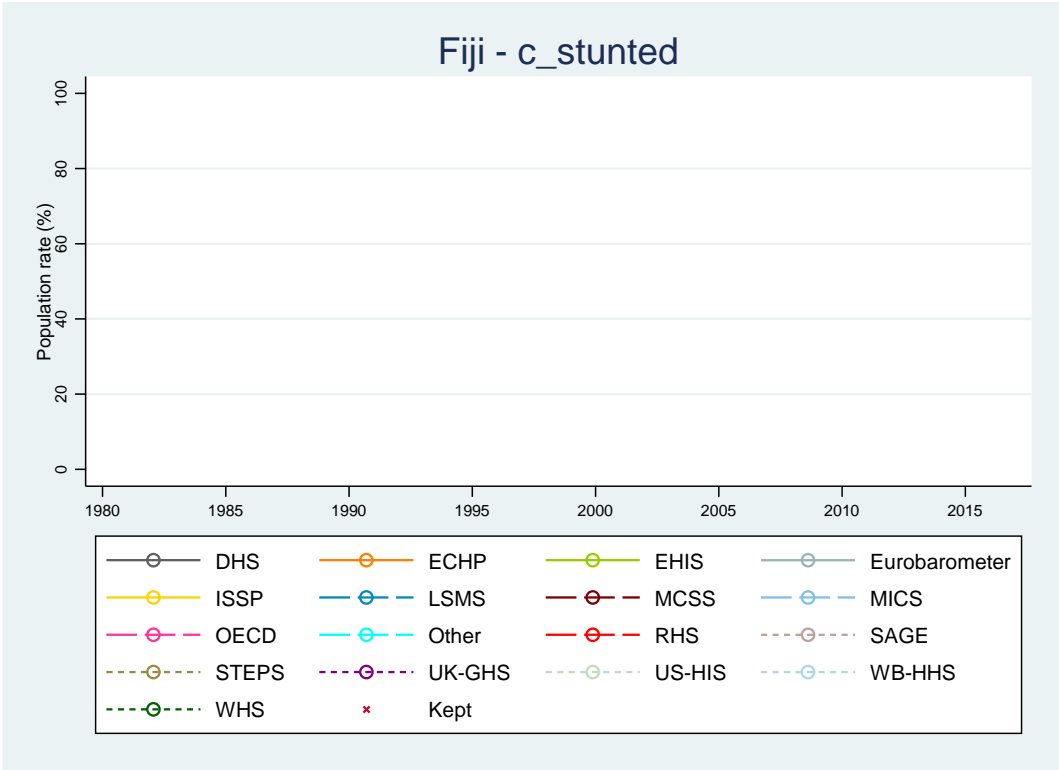
Note: see note to data table for explanation of legend.

Surveys for Faroe Islands

Year	Coll.	Ref ID.	Recall	period	N	Kept	Pop
------	-------	---------	--------	--------	---	------	-----

Note: A note.

Fiji



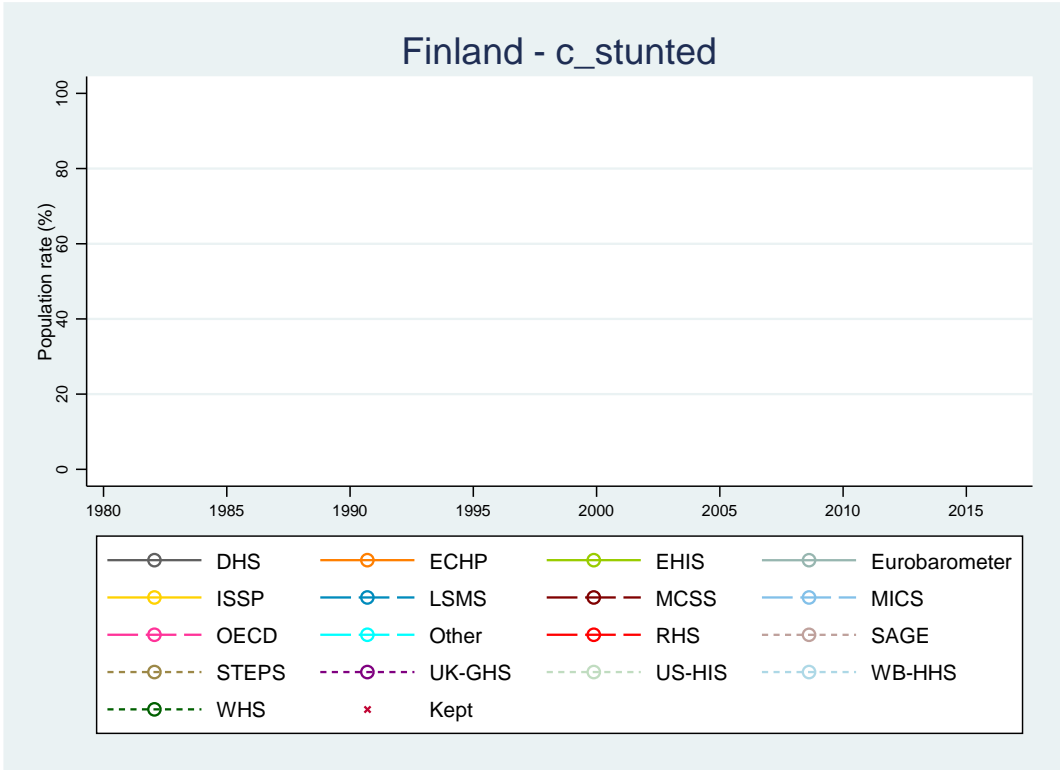
Note: see note to data table for explanation of legend.

Surveys for Fiji

Year	Coll.	Ref ID.	Recall period	N	Kept	Pop
------	-------	---------	---------------	---	------	-----

Note: A note.

Finland



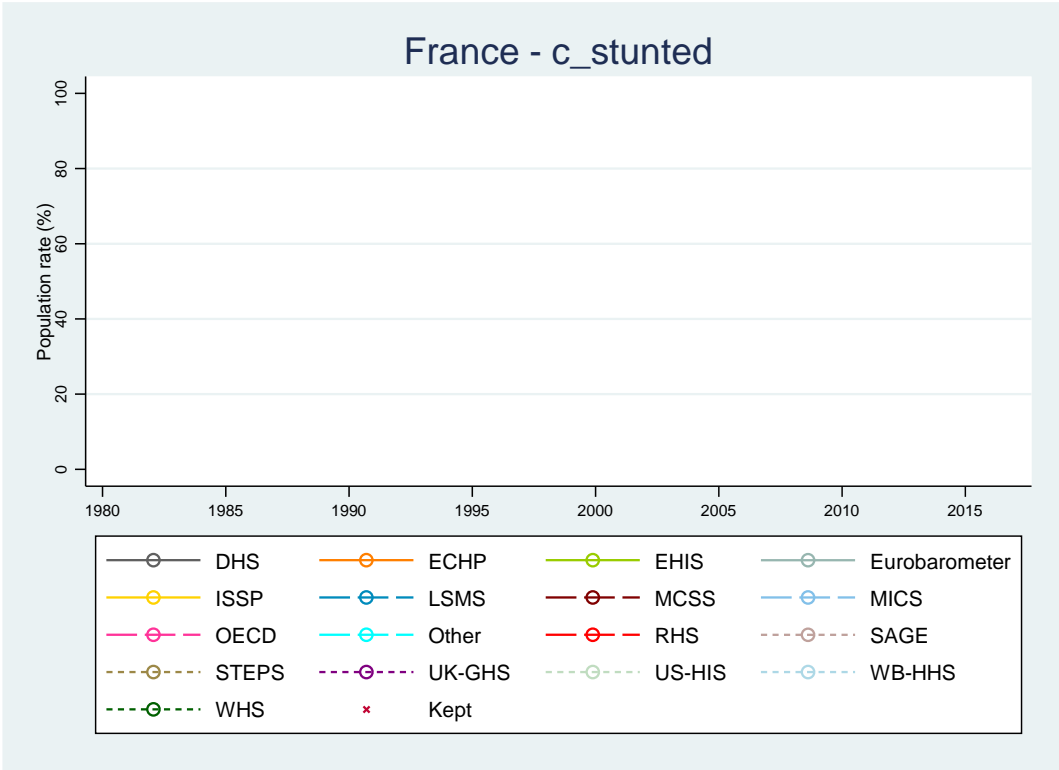
Note: see note to data table for explanation of legend.

Surveys for Finland

Year	Coll.	Ref ID.	Recall period	N	Kept	Pop
------	-------	---------	---------------	---	------	-----

Note: A note.

France



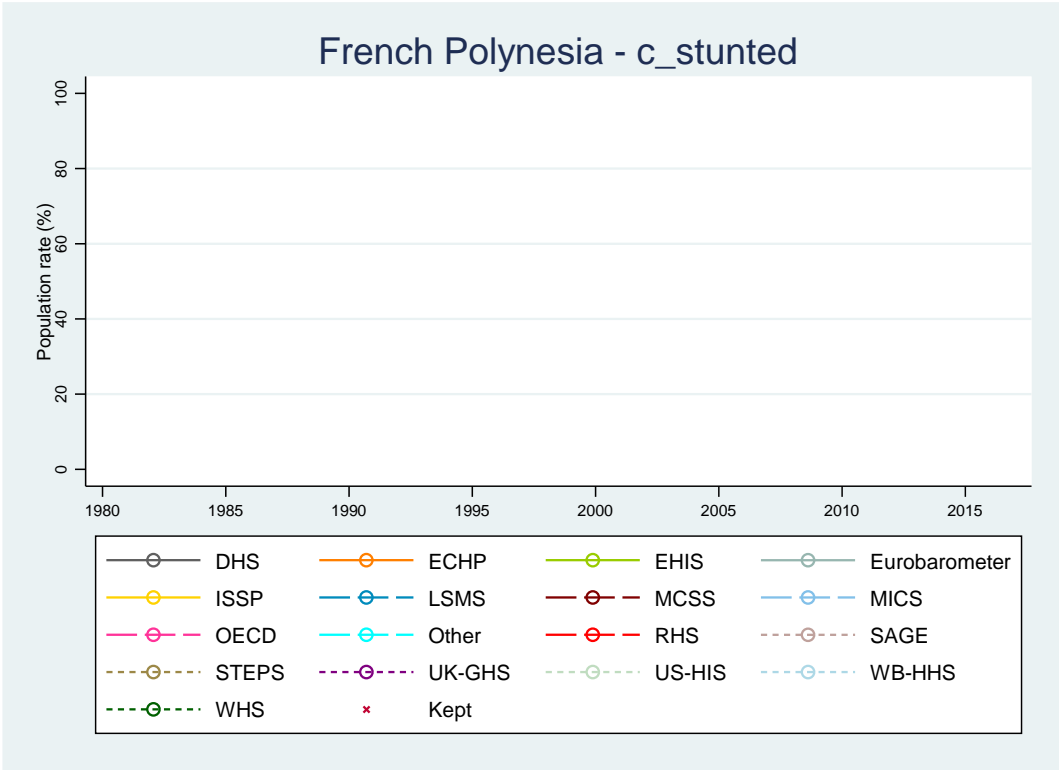
Note: see note to data table for explanation of legend.

Surveys for France

Year	Coll.	Ref ID.	Recall period	N	Kept	Pop
------	-------	---------	---------------	---	------	-----

Note: A note.

French Polynesia



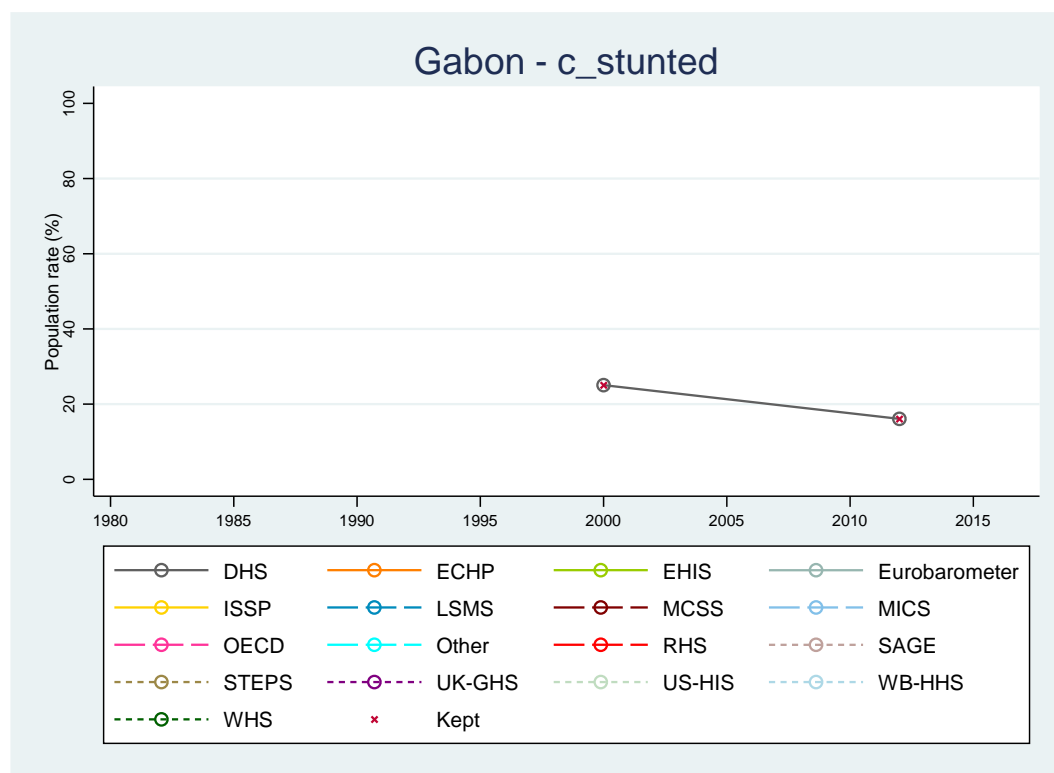
Note: see note to data table for explanation of legend.

Surveys for French Polynesia

Year	Coll.	Ref ID.	Recall period	N	Kept	Pop
------	-------	---------	---------------	---	------	-----

Note: A note.

Gabon



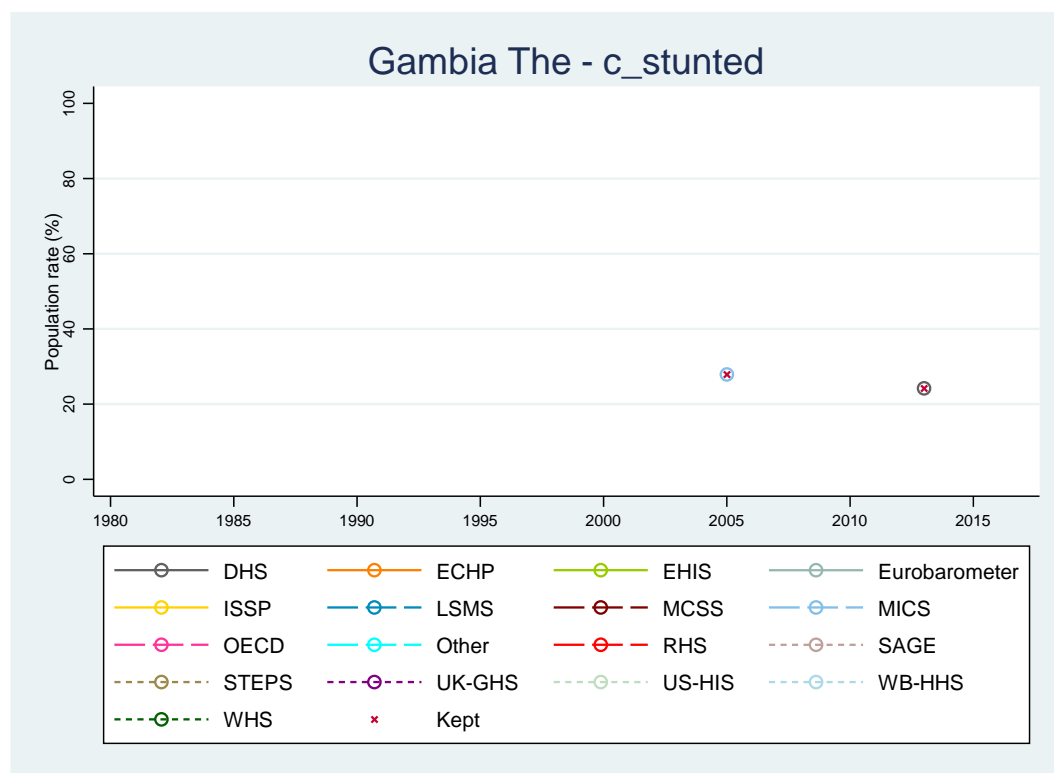
Note: see note to data table for explanation of legend.

Surveys for Gabon

<i>Year</i>	<i>Coll.</i>	<i>Ref ID.</i>	<i>Recall period</i>	<i>N</i>	<i>Kept</i>	<i>Pop</i>
2000	DHS	GAB_2000_DHS_v01_M	.	3443	1	25.06
2012	DHS	GAB_2012_DHS_v01_M	.	3332	1	16.08

Note: A note.

Gambia The



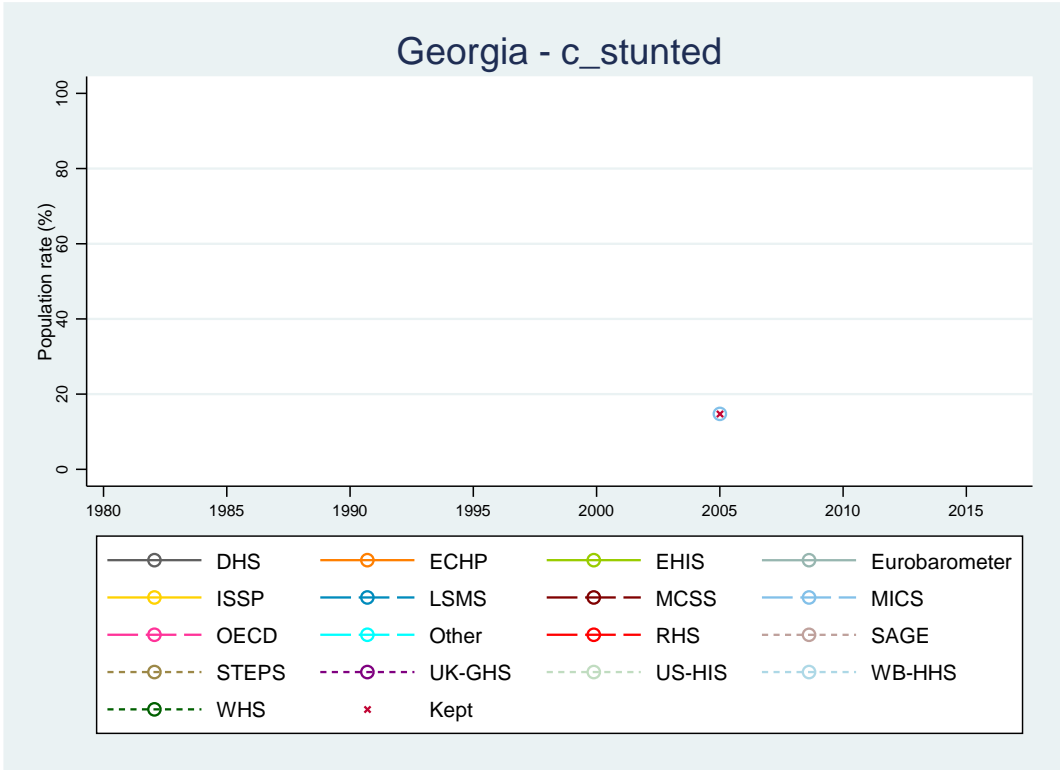
Note: see note to data table for explanation of legend.

Surveys for Gambia The

Year	Coll.	Ref ID.	Recall period	N	Kept	Pop
2005	MICS	GMB_2005_MICS_v01_M	.	6368	1	27.91
2013	DHS	GMB_2013_DHS_v01_M	.	3088	1	24.21

Note: A note.

Georgia



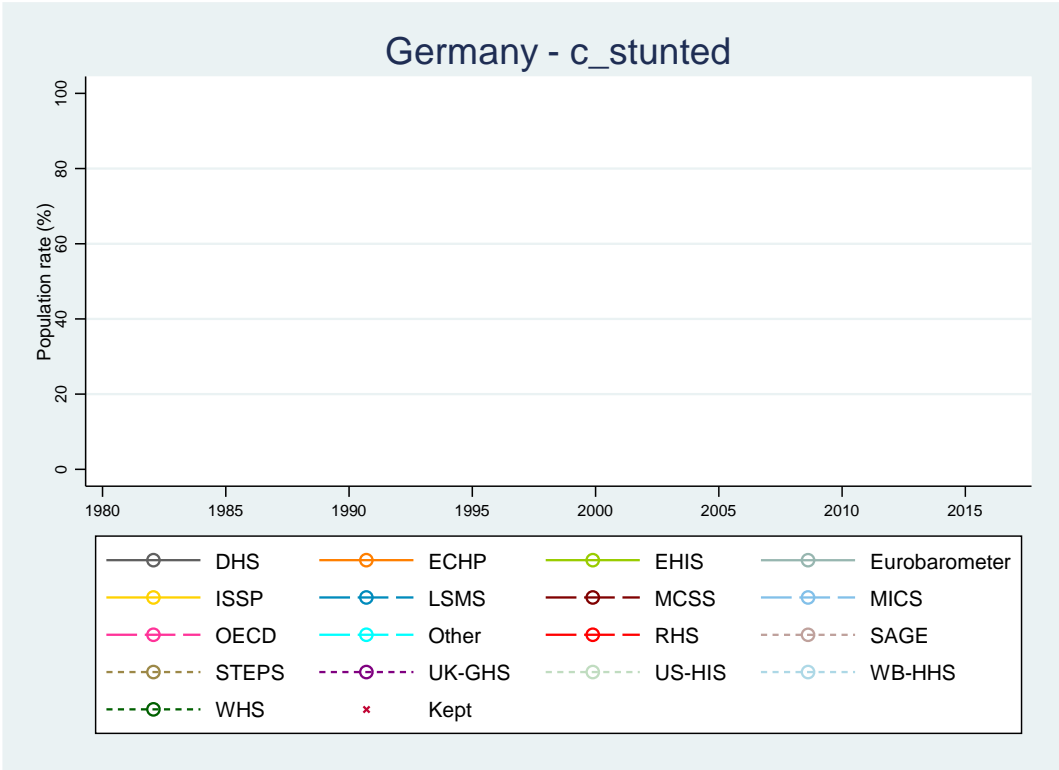
Note: see note to data table for explanation of legend.

Surveys for Georgia

Year	Coll.	Ref ID.	Recall period	N	Kept	Pop
2005	MICS	GEO_2005_MICS_v01_M	.	1870	1	14.76

Note: A note.

Germany



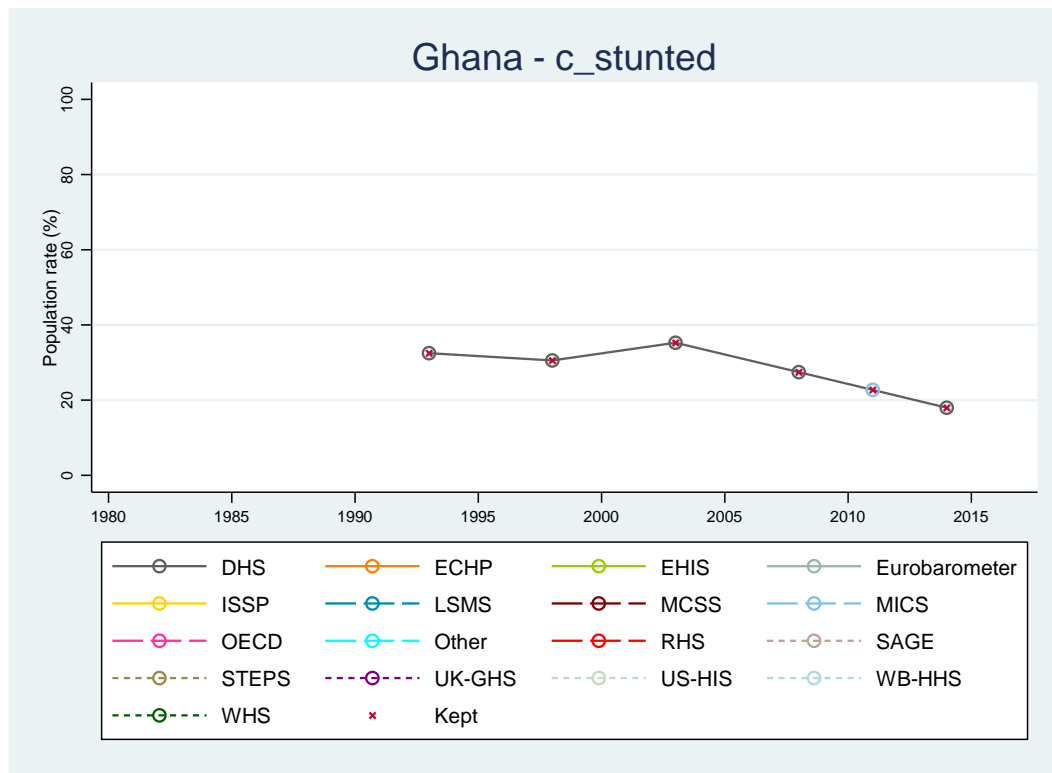
Note: see note to data table for explanation of legend.

Surveys for Germany

Year	Coll.	Ref ID.	Recall period	N	Kept	Pop
------	-------	---------	---------------	---	------	-----

Note: A note.

Ghana



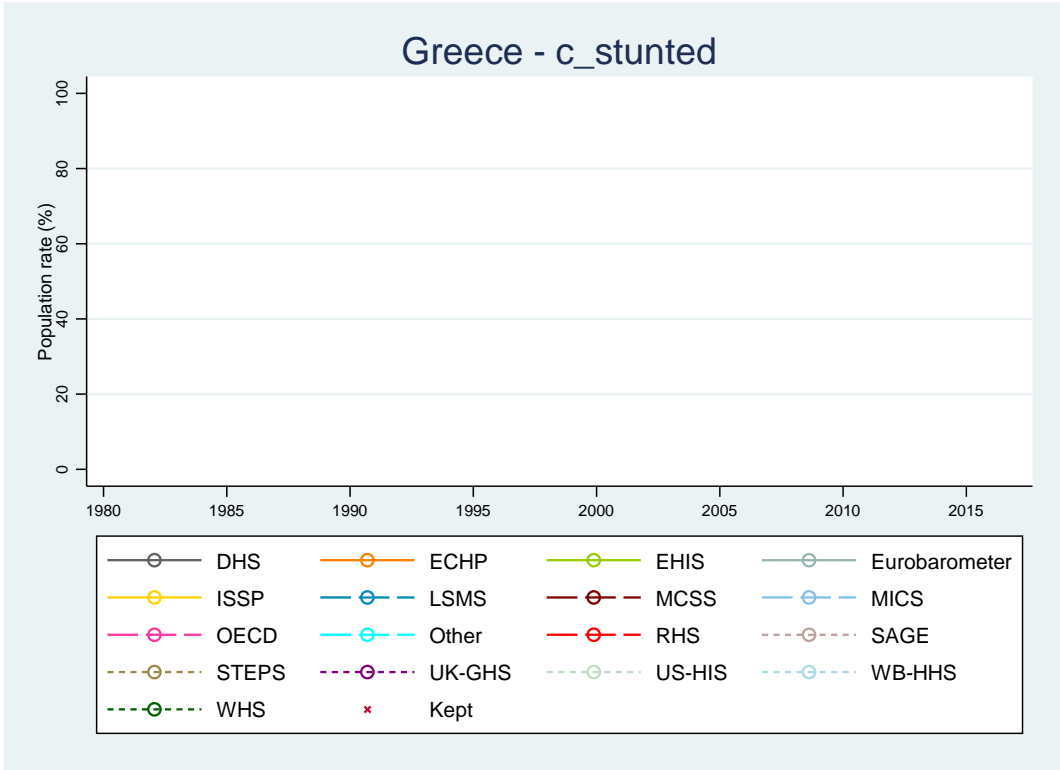
Note: see note to data table for explanation of legend.

Surveys for Ghana

Year	Coll.	Ref ID.	Recall period	N	Kept	Pop
1993	DHS	GHA_1993_DHS_v01_M	.	1819	1	32.49
1998	DHS	GHA_1998_DHS_v01_M	.	2632	1	30.56
2003	DHS	GHA_2003_DHS_v01_M	.	3084	1	35.27
2008	DHS	GHA_2008_DHS_v01_M	.	2375	1	27.45
2011	MICS	GHA_2011_MICS_v01_M	.	7342	1	22.75
2014	DHS	GHA_2014_DHS_v01_M	.	2714	1	17.98

Note: A note.

Greece



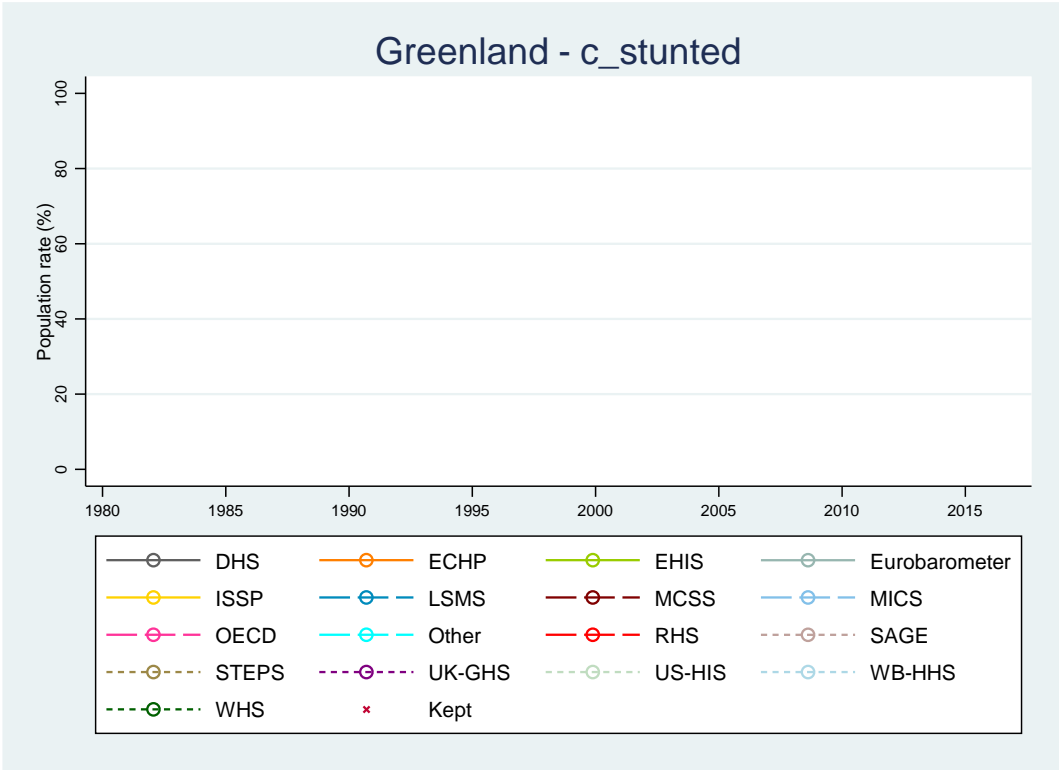
Note: see note to data table for explanation of legend.

Surveys for Greece

Year	Coll.	Ref ID.	Recall period	N	Kept	Pop
------	-------	---------	---------------	---	------	-----

Note: A note.

Greenland



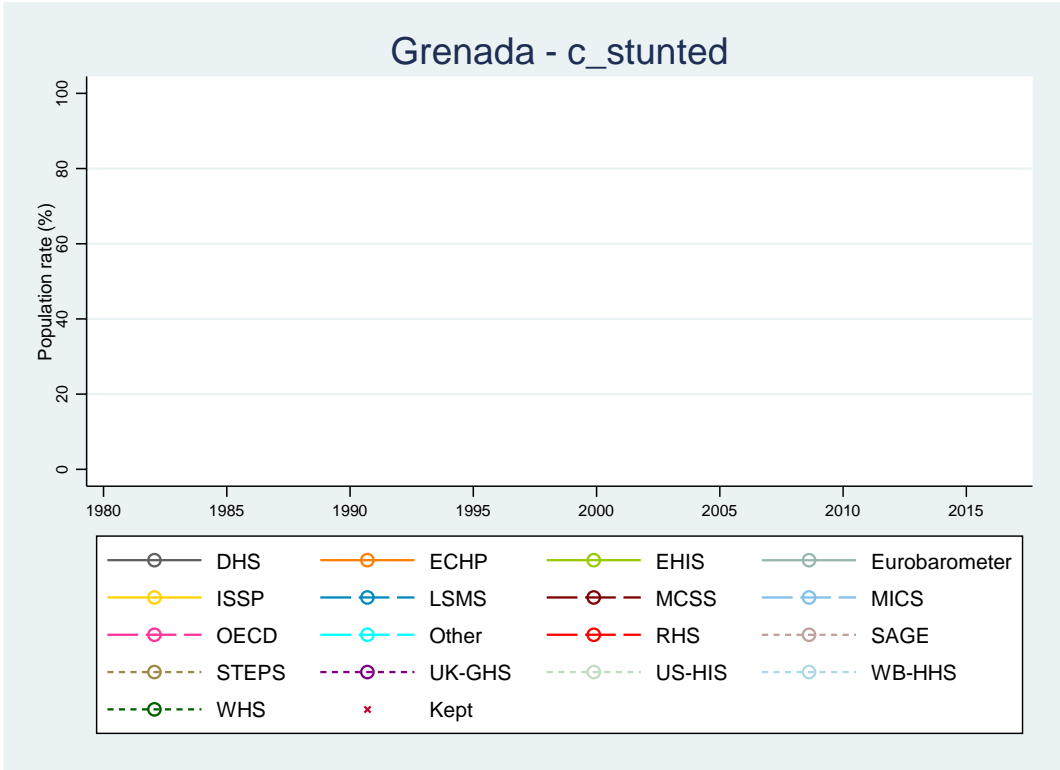
Note: see note to data table for explanation of legend.

Surveys for Greenland

Year	Coll.	Ref ID.	Recall period	N	Kept	Pop
------	-------	---------	---------------	---	------	-----

Note: A note.

Grenada



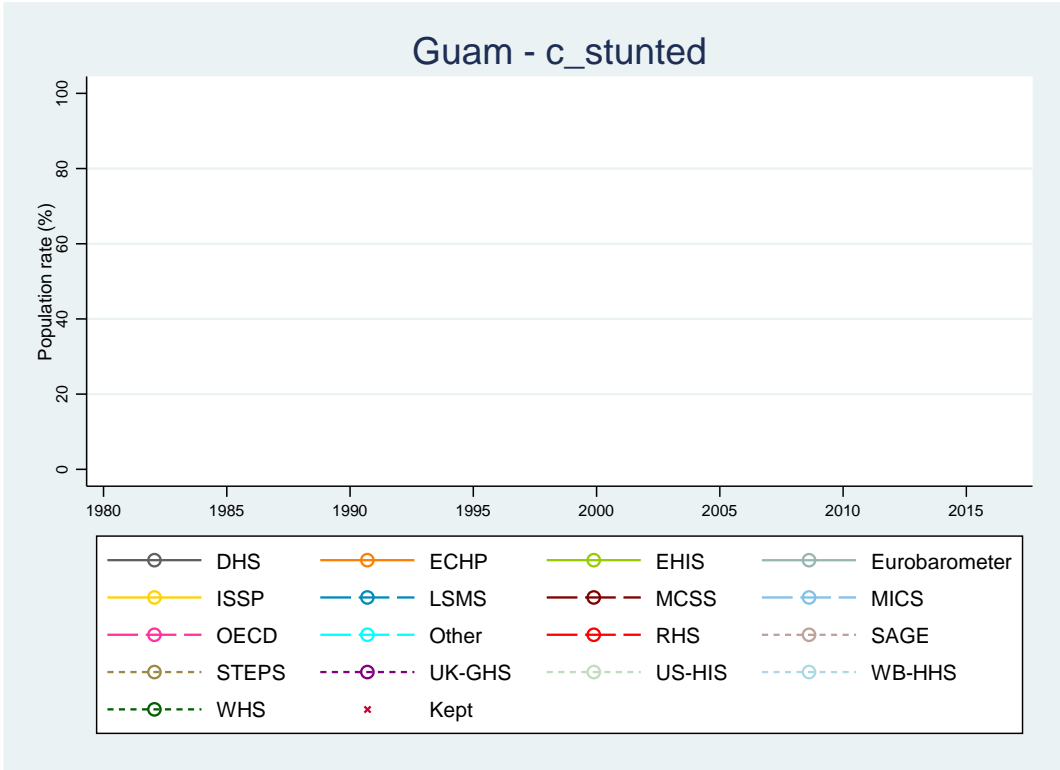
Note: see note to data table for explanation of legend.

Surveys for Grenada

Year	Coll.	Ref ID.	Recall period	N	Kept	Pop
------	-------	---------	---------------	---	------	-----

Note: A note.

Guam



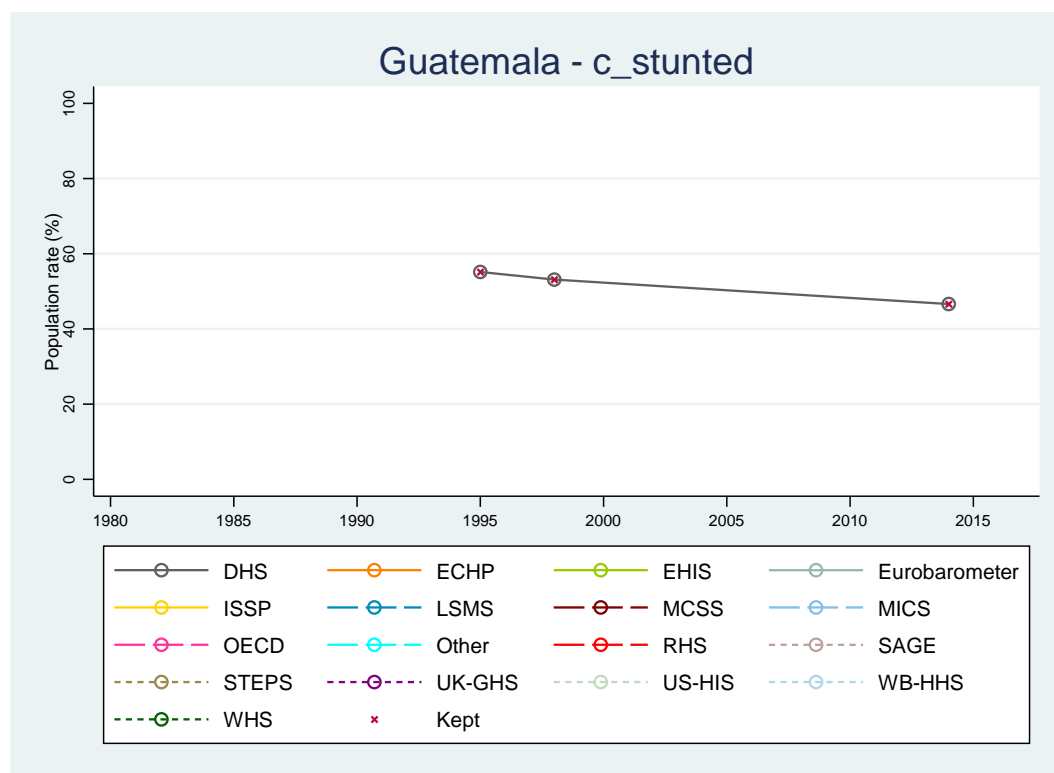
Note: see note to data table for explanation of legend.

Surveys for Guam

Year	Coll.	Ref ID.	Recall period	N	Kept	Pop
------	-------	---------	---------------	---	------	-----

Note: A note.

Guatemala



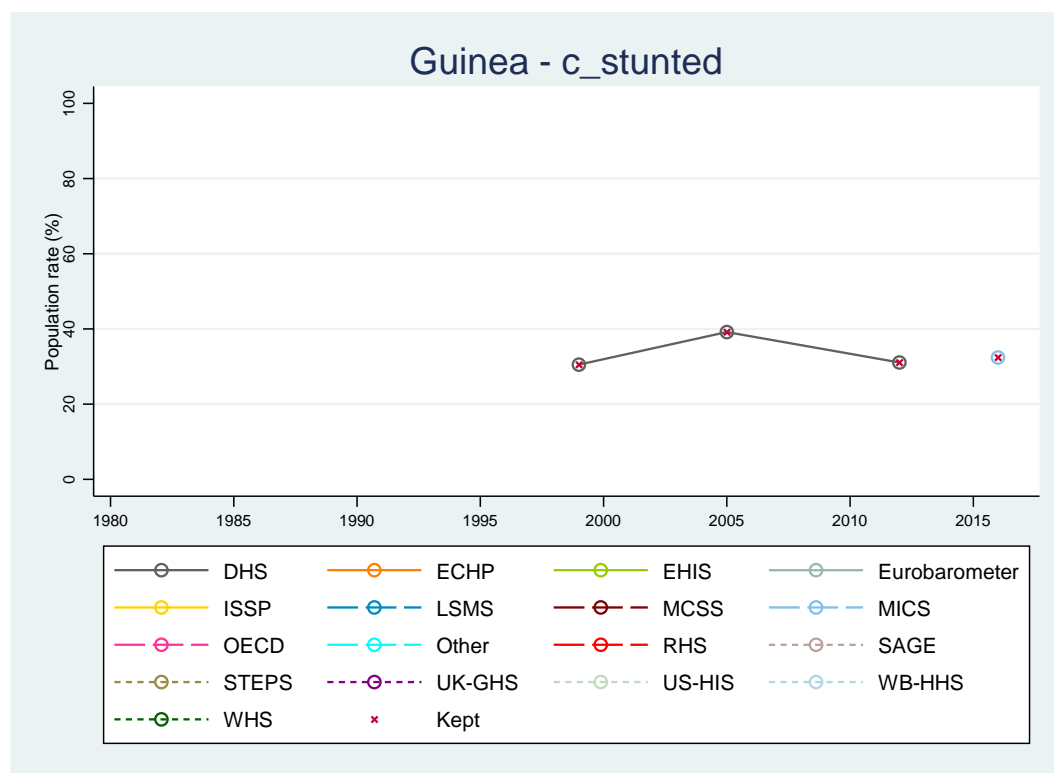
Note: see note to data table for explanation of legend.

Surveys for Guatemala

<i>Year</i>	<i>Coll.</i>	<i>Ref ID.</i>	<i>Recall period</i>	<i>N</i>	<i>Kept</i>	<i>Pop</i>
1995	DHS	GTM_1995_DHS_v01_M	.	8523	1	55.15
1998	DHS	GTM_1998_DHS_v01_M	.	3897	1	53.13
2014	DHS	GTM_2014_DHS_v01_M	.	11728	1	46.63

Note: A note.

Guinea

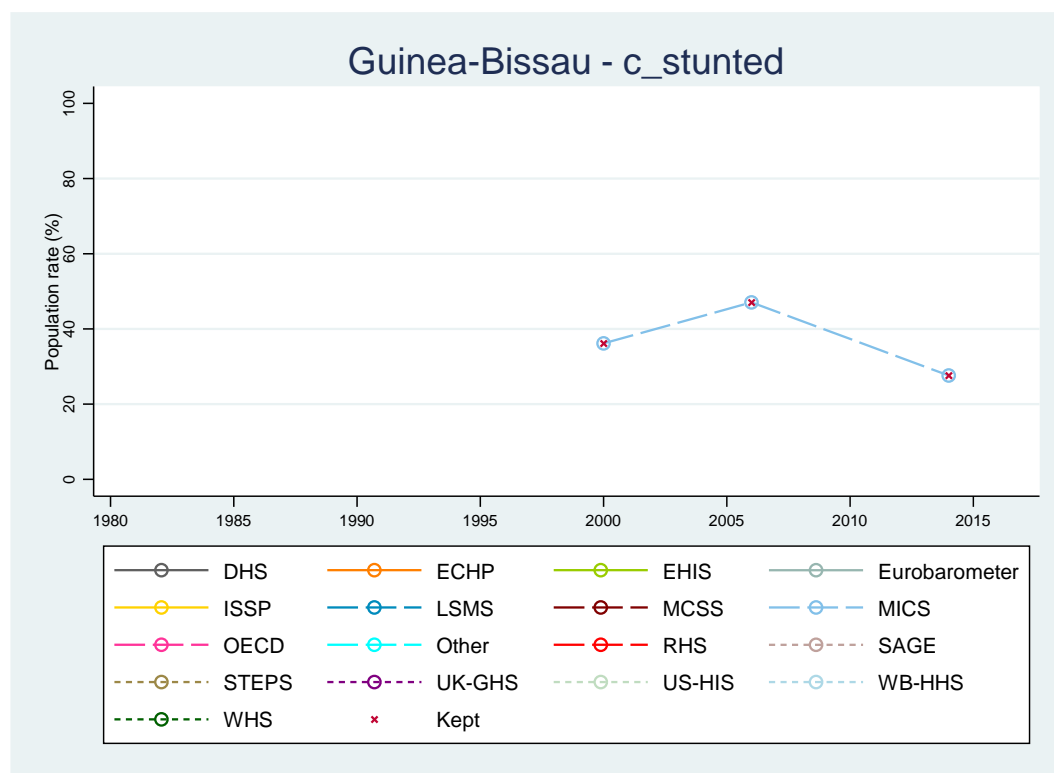


Note: see note to data table for explanation of legend.

Surveys for Guinea

Year	Coll.	Ref ID.	Recall period	N	Kept	Pop
1999	DHS	GIN_1999_DHS_v01_M	.	2958	1	30.50
2005	DHS	GIN_2005_DHS_v01_M	.	2599	1	39.18
2012	DHS	GIN_2012_DHS_v01_M	.	3077	1	31.08
2016	MICS	GIN_2016_MICS_v01_M	.	7065	1	32.42

Note: A note.

Guinea-Bissau

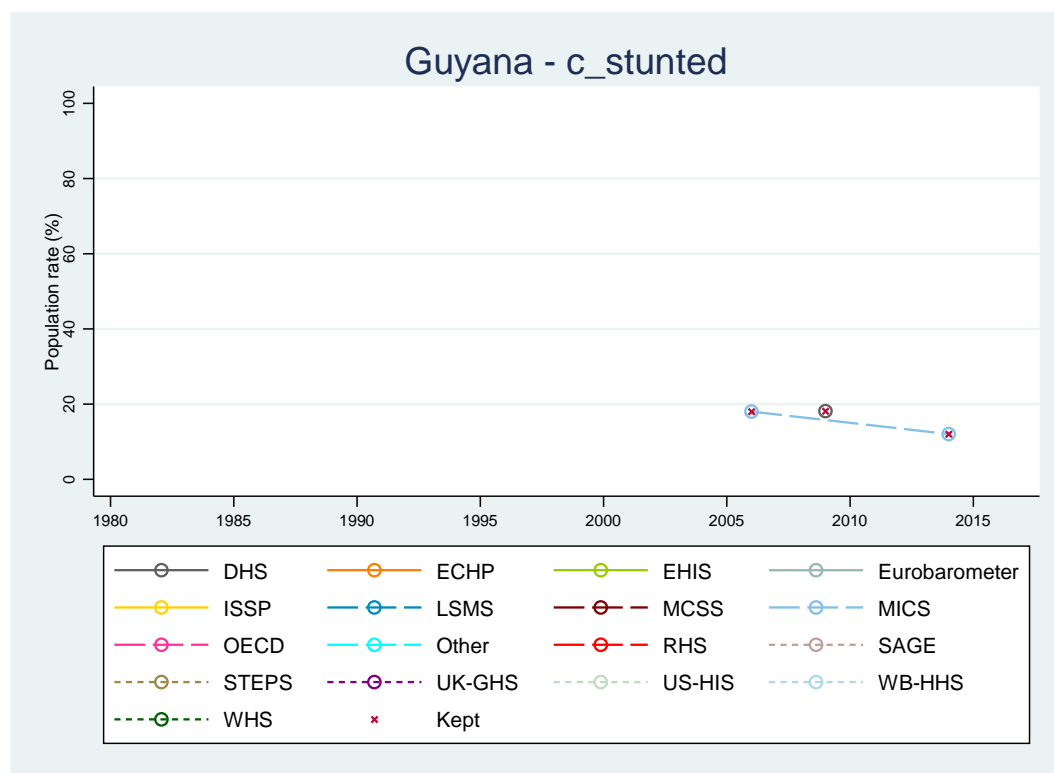
Note: see note to data table for explanation of legend.

Surveys for Guinea-Bissau

<i>Year</i>	<i>Coll.</i>	<i>Ref ID.</i>	<i>Recall period</i>	<i>N</i>	<i>Kept</i>	<i>Pop</i>
2000	MICS	GNB_2000_MICS_v01_M	.	5503	1	36.16
2006	MICS	GNB_2006_MICS_v01_M	.	4848	1	47.06
2014	MICS	GNB_2014_MICS_v01_M	.	7445	1	27.61

Note: A note.

Guyana

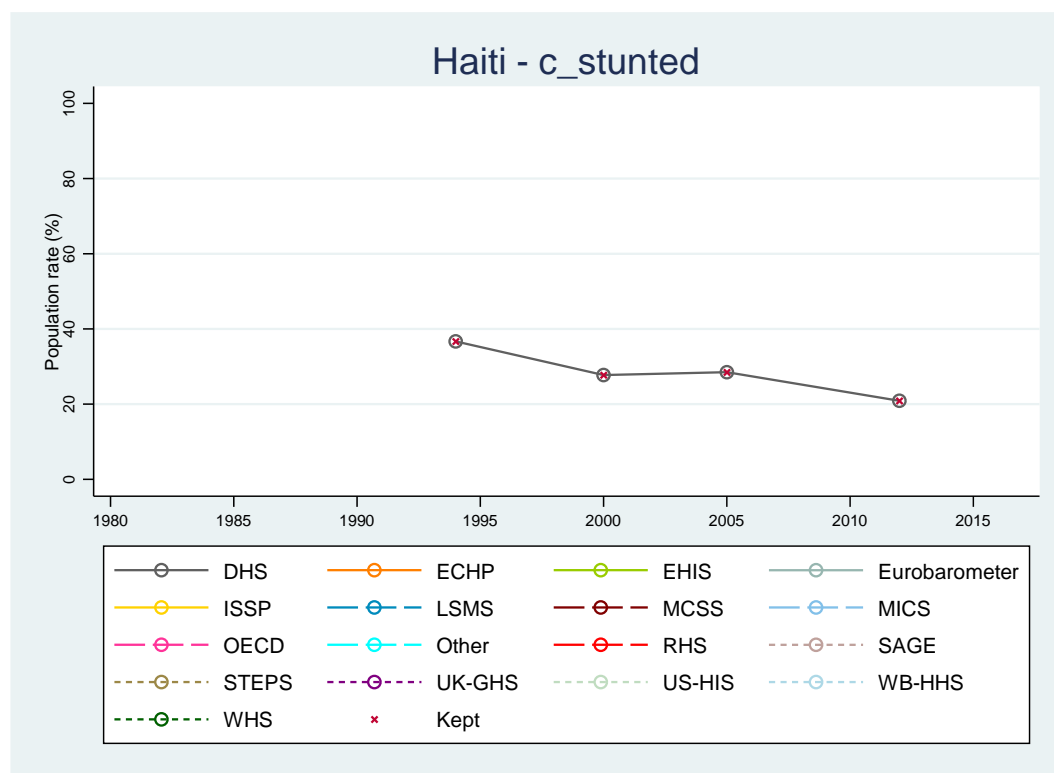


Note: see note to data table for explanation of legend.

Surveys for Guyana

Year	Coll.	Ref ID.	Recall period	N	Kept	Pop
2006	MICS	GUY_2006_MICS_v01_M	.	2237	1	18.03
2009	DHS	GUY_2009_DHS_v01_M	.	1555	1	18.15
2014	MICS	GUY_2014_MICS_v01_M	.	2990	1	12.04

Note: A note.

Haiti

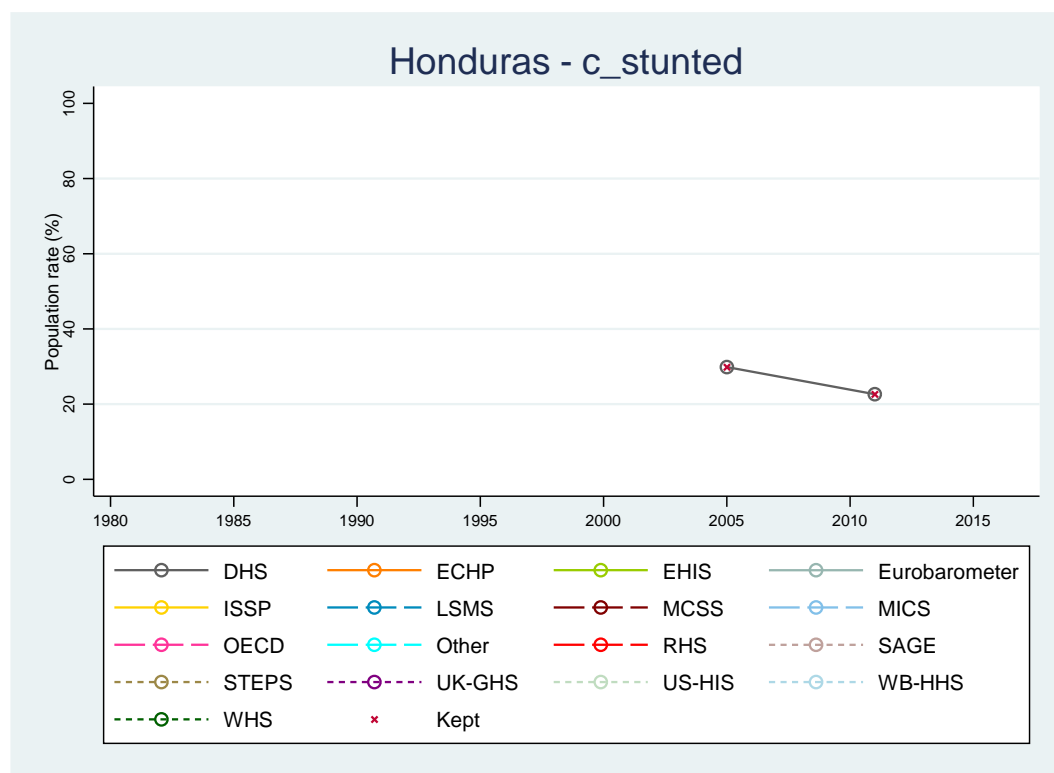
Note: see note to data table for explanation of legend.

Surveys for Haiti

<i>Year</i>	<i>Coll.</i>	<i>Ref ID.</i>	<i>Recall period</i>	<i>N</i>	<i>Kept</i>	<i>Pop</i>
1994	DHS	HTI_1994_DHS_v01_M	.	2742	1	36.68
2000	DHS	HTI_2000_DHS_v01_M	.	5523	1	27.74
2005	DHS	HTI_2005_DHS_v01_M	.	2539	1	28.49
2012	DHS	HTI_2012_DHS_v01_M	.	3970	1	20.90

Note: A note.

Honduras



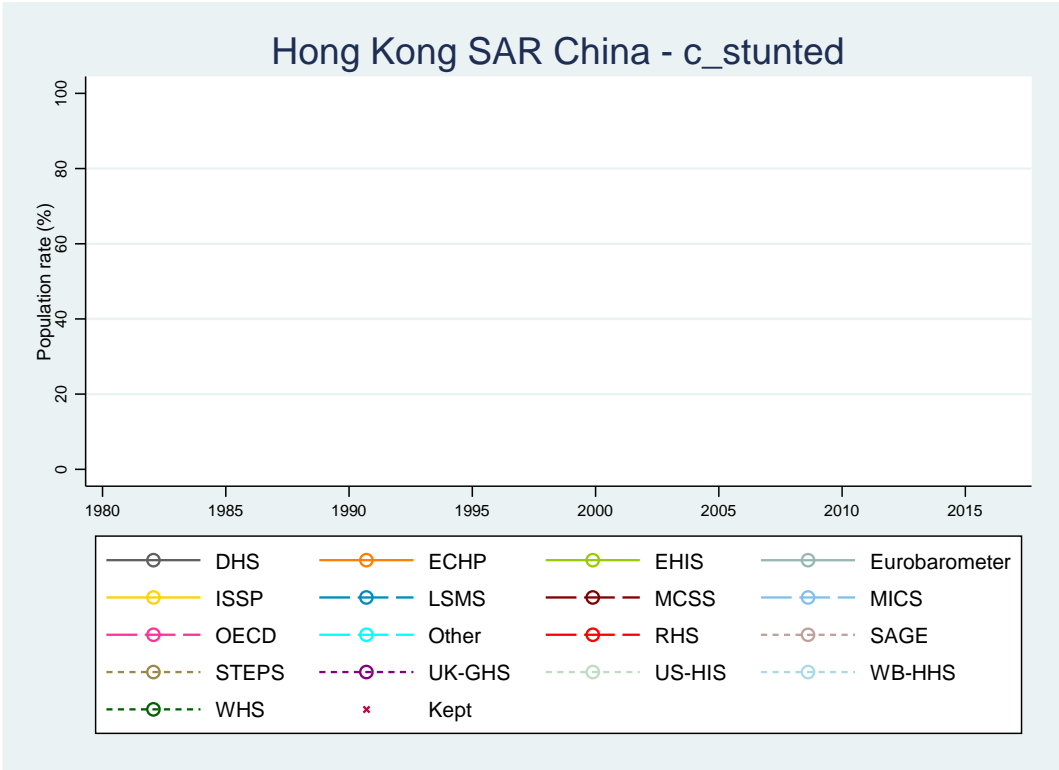
Note: see note to data table for explanation of legend.

Surveys for Honduras

Year	Coll.	Ref ID.	Recall period	N	Kept	Pop
2005	DHS	HND_2005_DHS_v01_M	.	8905	1	29.86
2011	DHS	HND_2011_DHS_v01_M	.	9934	1	22.65

Note: A note.

Hong Kong SAR China



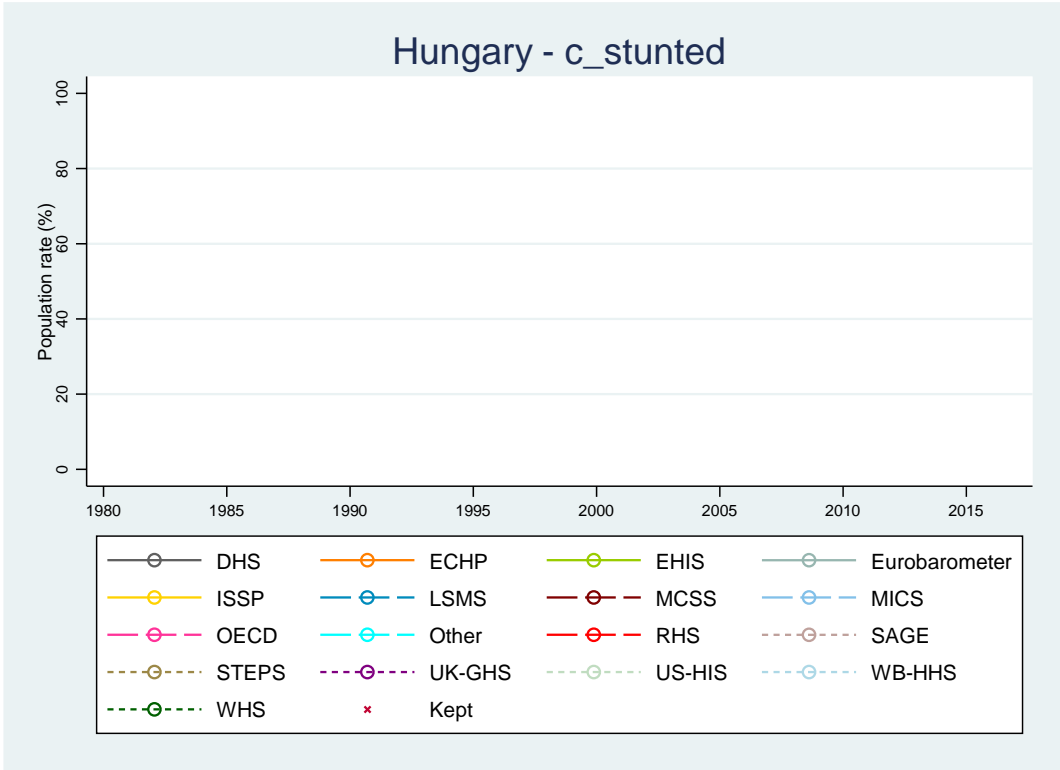
Note: see note to data table for explanation of legend.

Surveys for Hong Kong SAR China

Year	Coll.	Ref ID.	Recall	period	N	Kept	Pop
------	-------	---------	--------	--------	---	------	-----

Note: A note.

Hungary



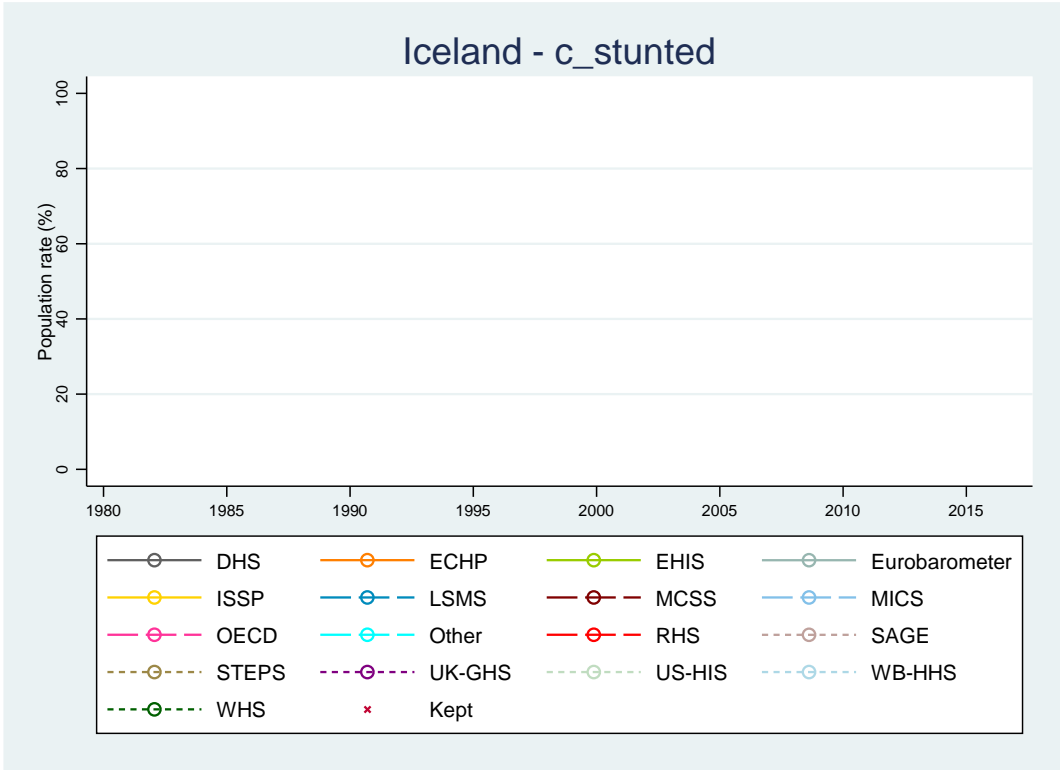
Note: see note to data table for explanation of legend.

Surveys for Hungary

Year	Coll.	Ref ID.	Recall period	N	Kept	Pop
------	-------	---------	---------------	---	------	-----

Note: A note.

Iceland

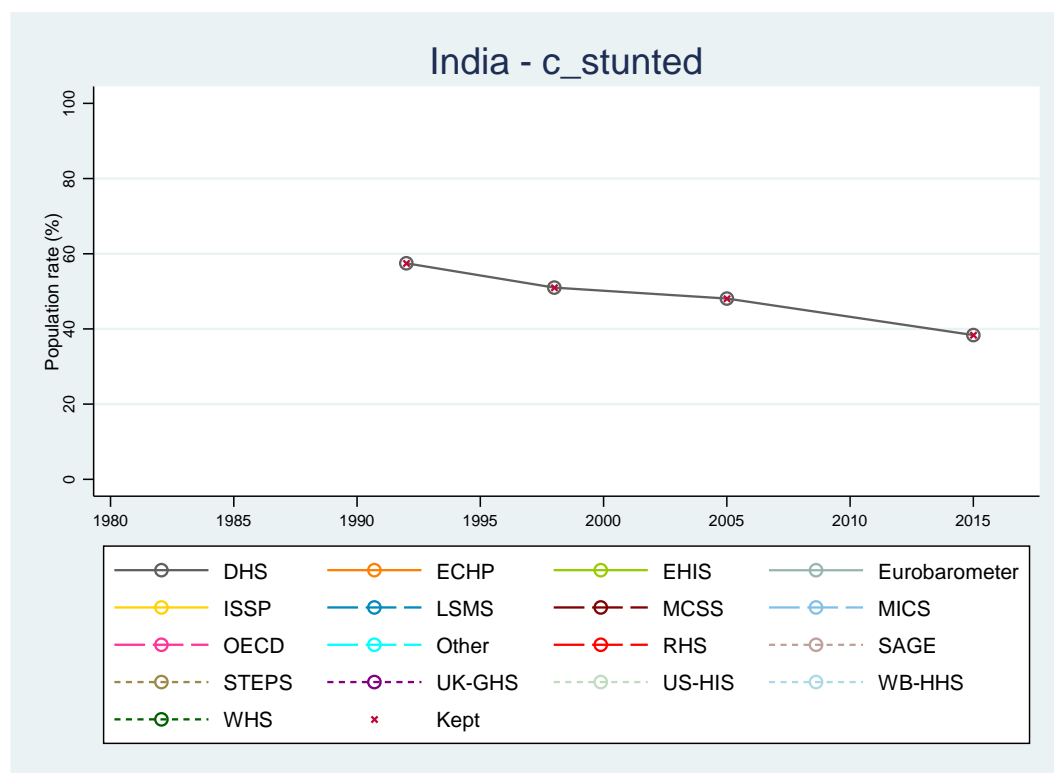


Note: see note to data table for explanation of legend.

Surveys for Iceland

Year	Coll.	Ref ID.	Recall period	N	Kept	Pop
------	-------	---------	---------------	---	------	-----

Note: A note.

India

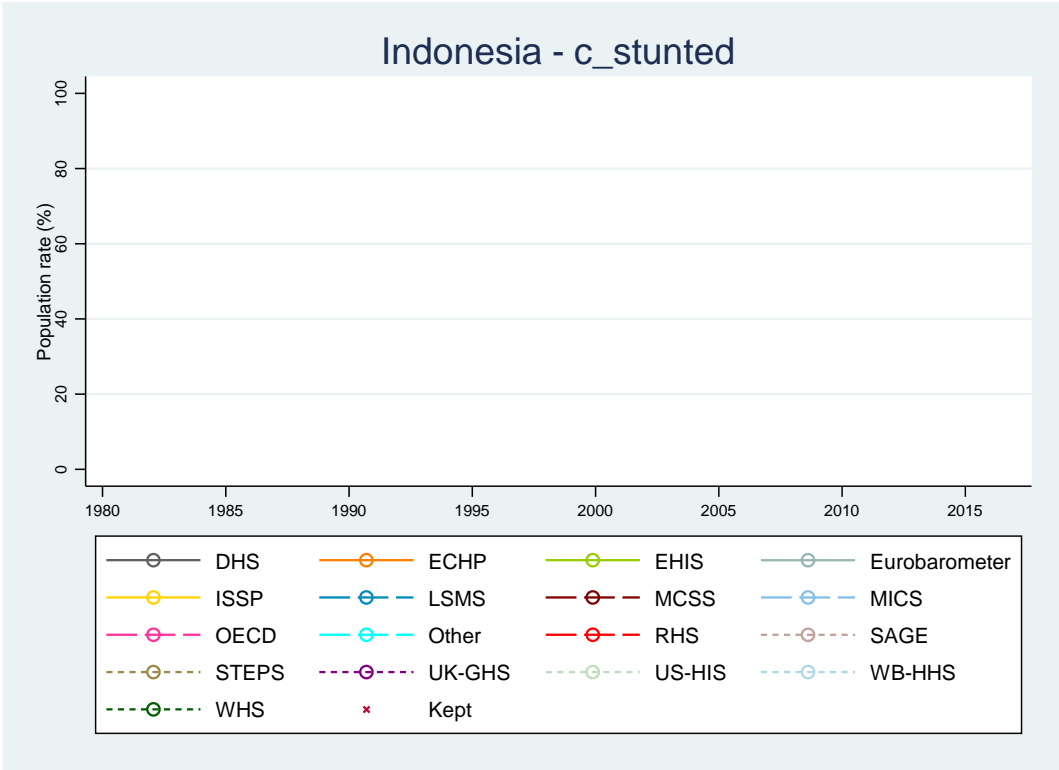
Note: see note to data table for explanation of legend.

Surveys for India

<i>Year</i>	<i>Coll.</i>	<i>Ref ID.</i>	<i>Recall period</i>	<i>N</i>	<i>Kept</i>	<i>Pop</i>
1992	DHS	IND_1992_DHS_v01_M	.	26755	1	57.47
1998	DHS	IND_1998_DHS_v01_M	.	24855	1	51.00
2005	DHS	IND_2005_DHS_v01_M	.	41211	1	48.08
2015	DHS	IND_2015_DHS_v01_M	.	224533	1	38.37

Note: A note.

Indonesia



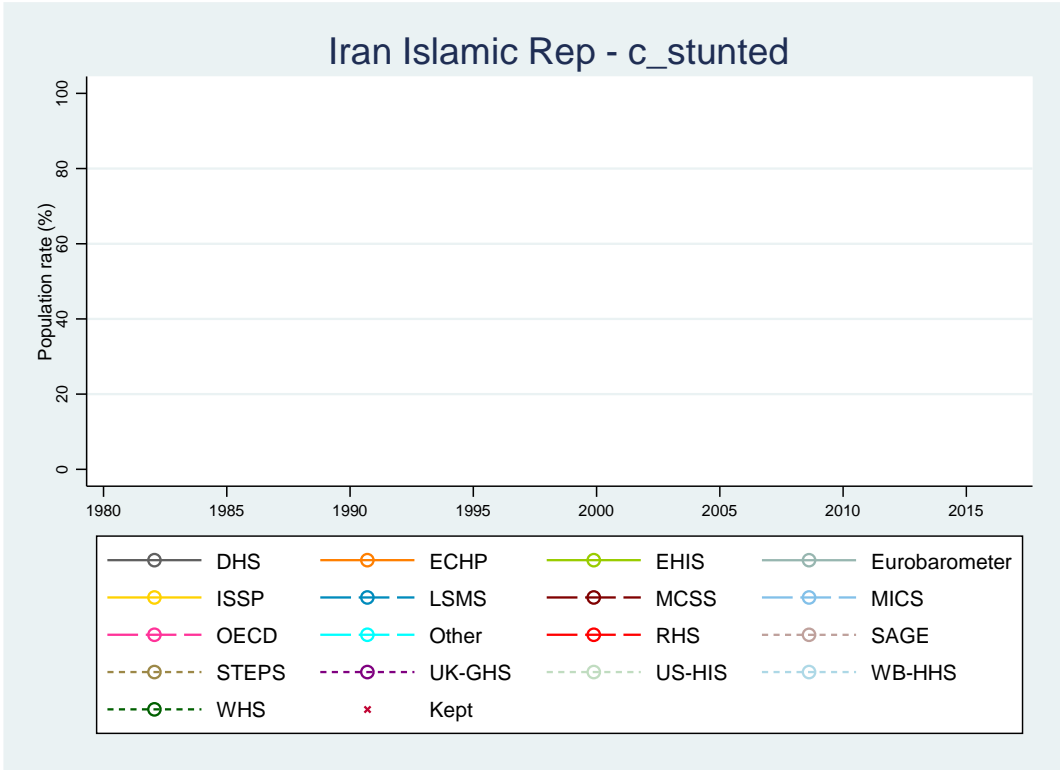
Note: see note to data table for explanation of legend.

Surveys for Indonesia

Year	Coll.	Ref ID.	Recall period	N	Kept	Pop
------	-------	---------	---------------	---	------	-----

Note: A note.

Iran Islamic Rep



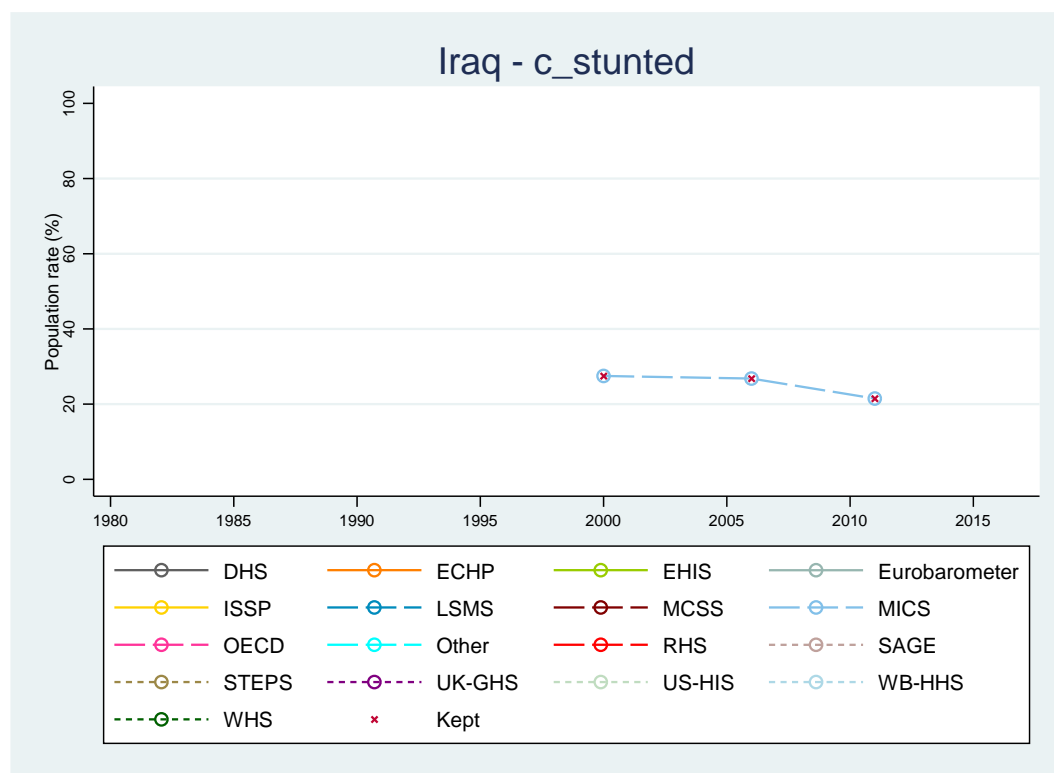
Note: see note to data table for explanation of legend.

Surveys for Iran Islamic Rep

Year	Coll.	Ref ID.	Recall	period	N	Kept	Pop
------	-------	---------	--------	--------	---	------	-----

Note: A note.

Iraq



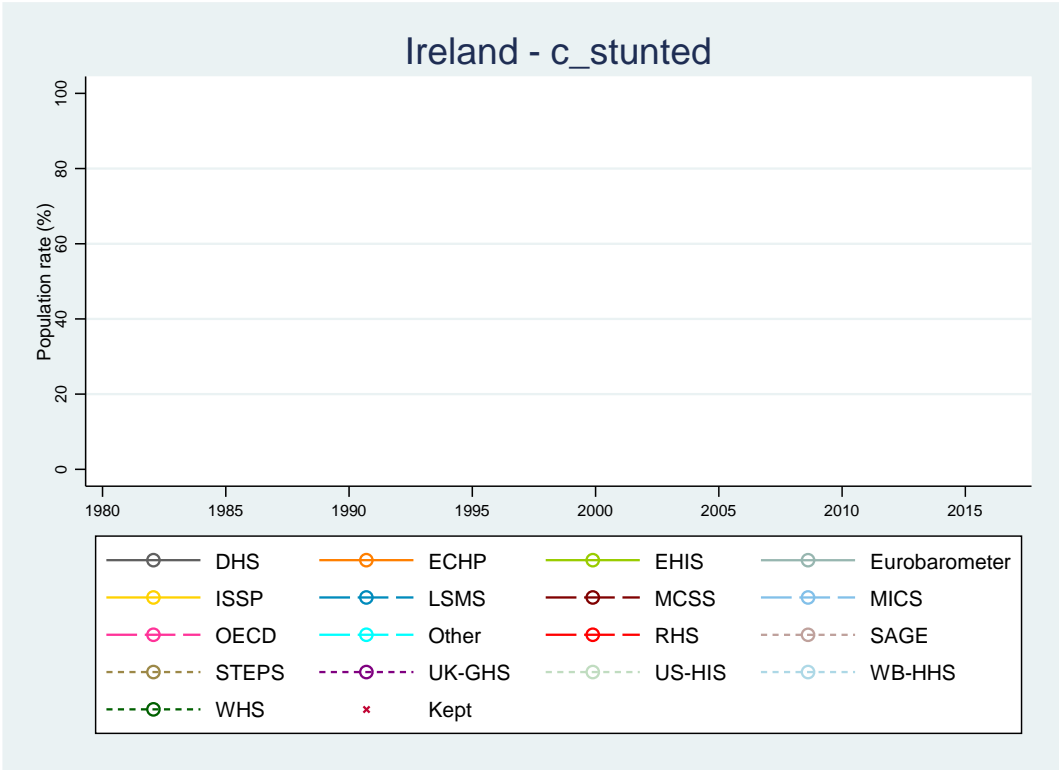
Note: see note to data table for explanation of legend.

Surveys for Iraq

Year	Coll.	Ref ID.	Recall period	N	Kept	Pop
2000	MICS	IRQ_2000_MICS_v01_M	.	14047	1	27.49
2006	MICS	IRQ_2006_MICS_v01_M	.	16072	1	26.81
2011	MICS	IRQ_2011_MICS_v01_M	.	35475	1	21.49

Note: A note.

Ireland



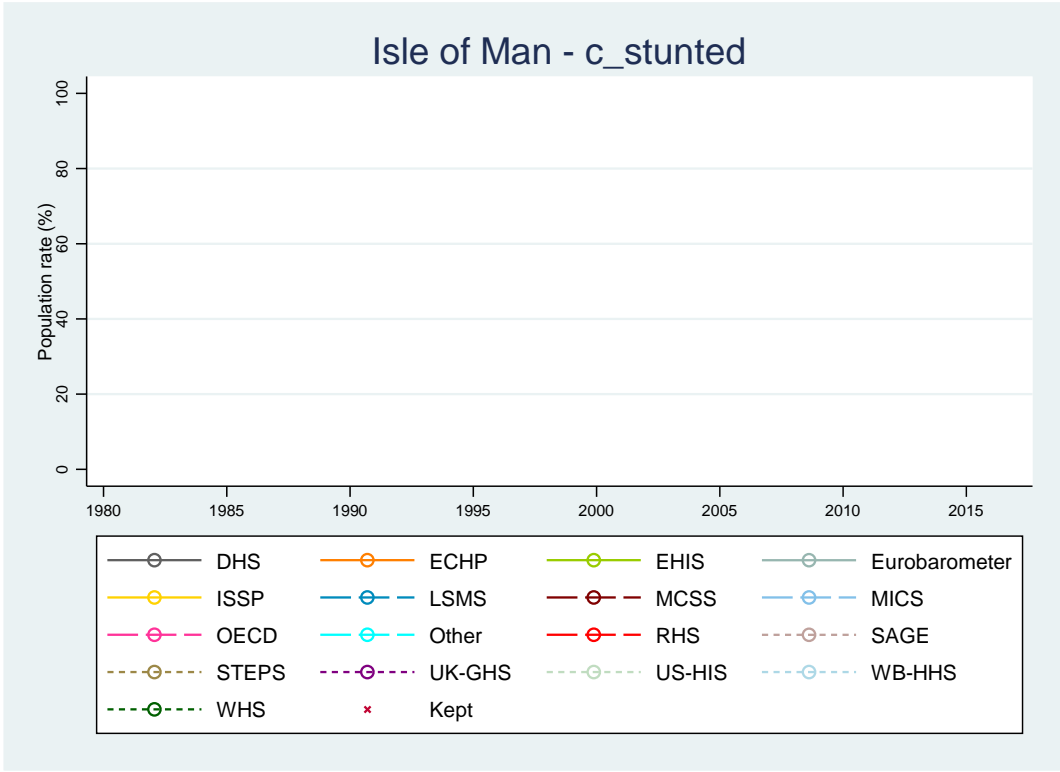
Note: see note to data table for explanation of legend.

Surveys for Ireland

Year	Coll.	Ref ID.	Recall period	N	Kept	Pop
------	-------	---------	---------------	---	------	-----

Note: A note.

Isle of Man



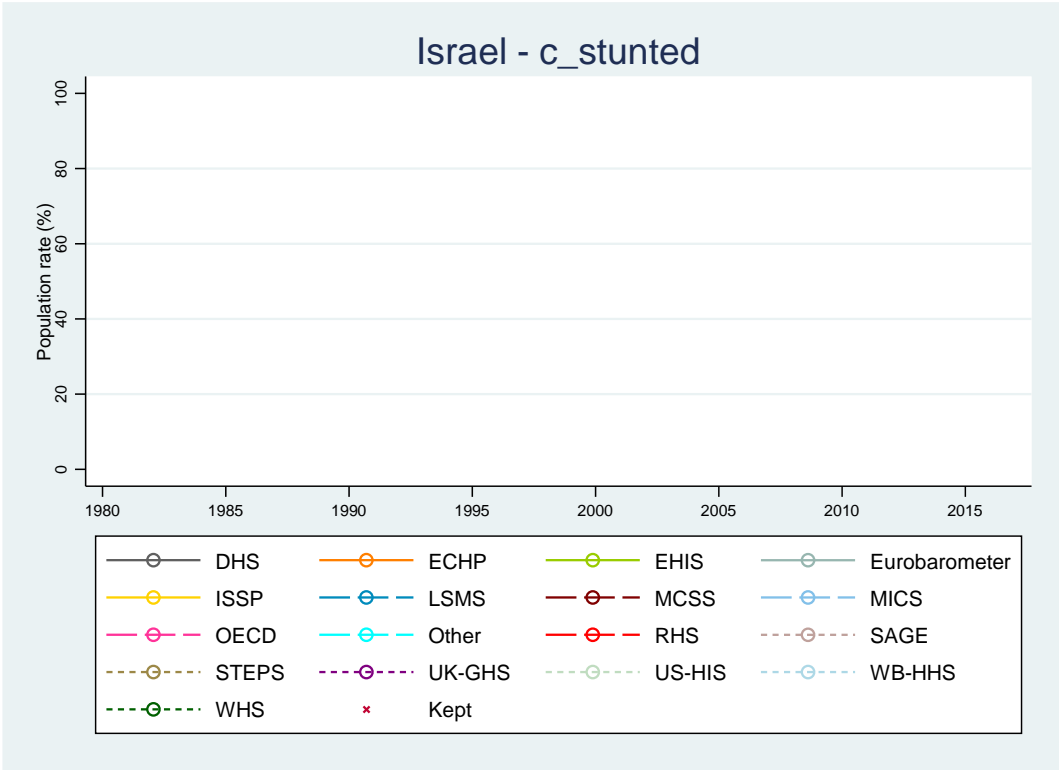
Note: see note to data table for explanation of legend.

Surveys for Isle of Man

Year	Coll.	Ref ID.	Recall period	N	Kept	Pop
------	-------	---------	---------------	---	------	-----

Note: A note.

Israel



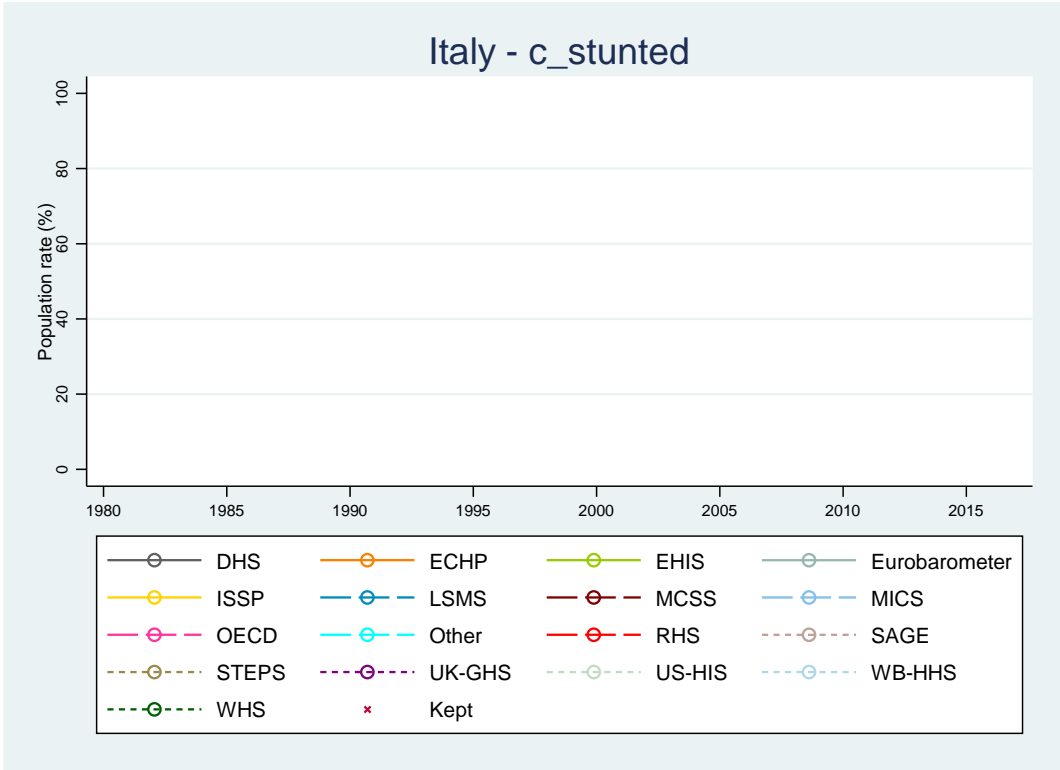
Note: see note to data table for explanation of legend.

Surveys for Israel

Year	Coll.	Ref ID.	Recall period	N	Kept	Pop
------	-------	---------	---------------	---	------	-----

Note: A note.

Italy



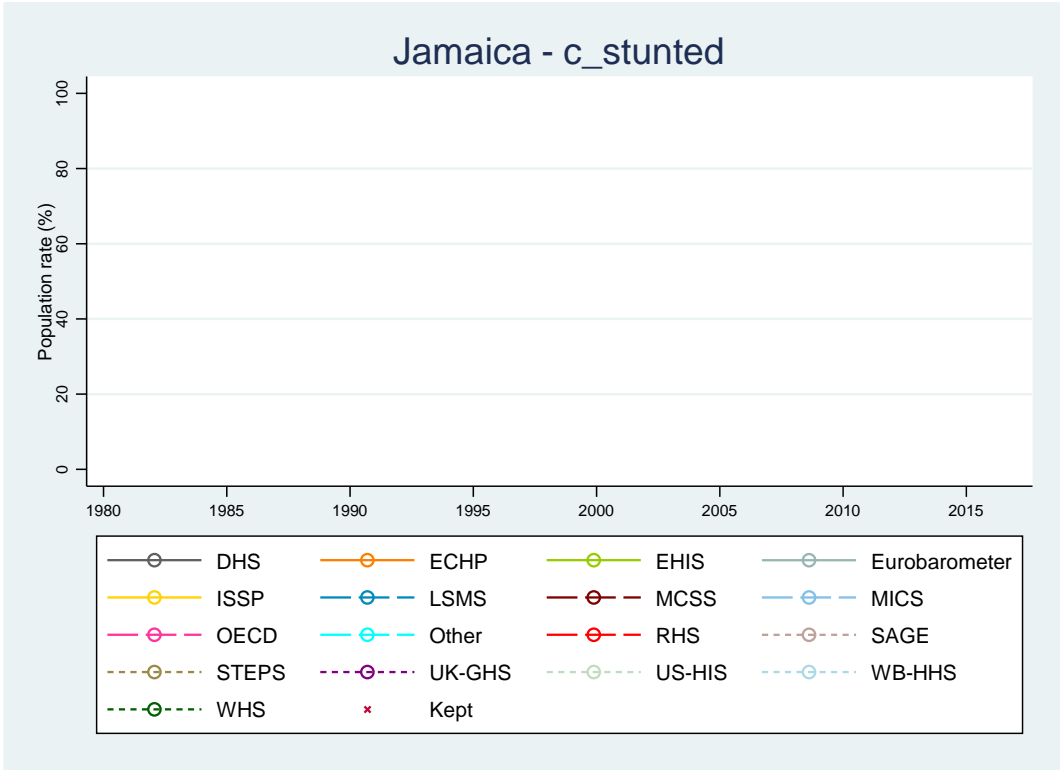
Note: see note to data table for explanation of legend.

Surveys for Italy

Year	Coll.	Ref ID.	Recall period	N	Kept	Pop
------	-------	---------	---------------	---	------	-----

Note: A note.

Jamaica



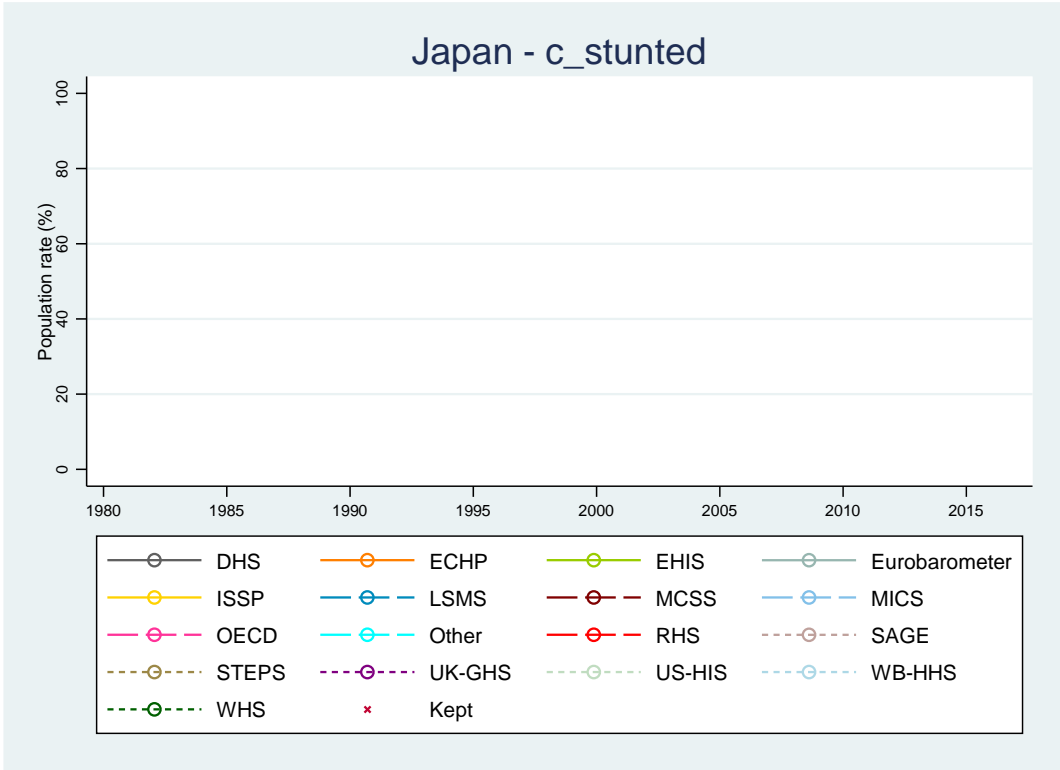
Note: see note to data table for explanation of legend.

Surveys for Jamaica

Year	Coll.	Ref ID.	Recall period	N	Kept	Pop
------	-------	---------	---------------	---	------	-----

Note: A note.

Japan

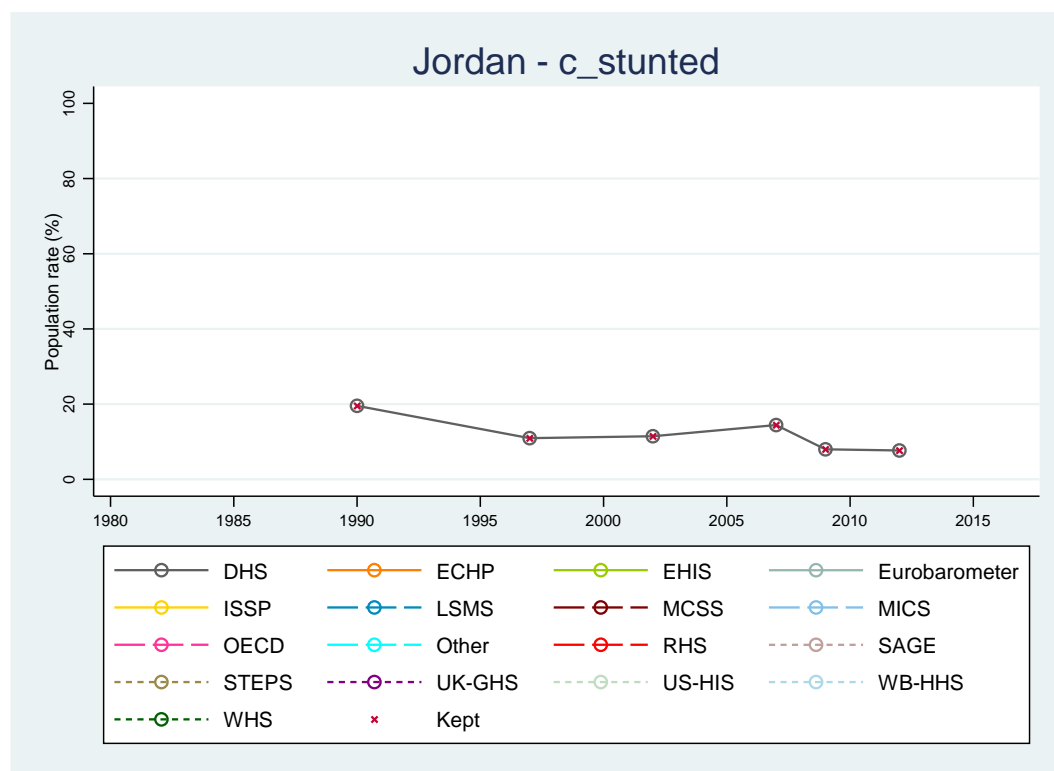


Note: see note to data table for explanation of legend.

Surveys for Japan

Year	Coll.	Ref ID.	Recall period	N	Kept	Pop
------	-------	---------	---------------	---	------	-----

Note: A note.

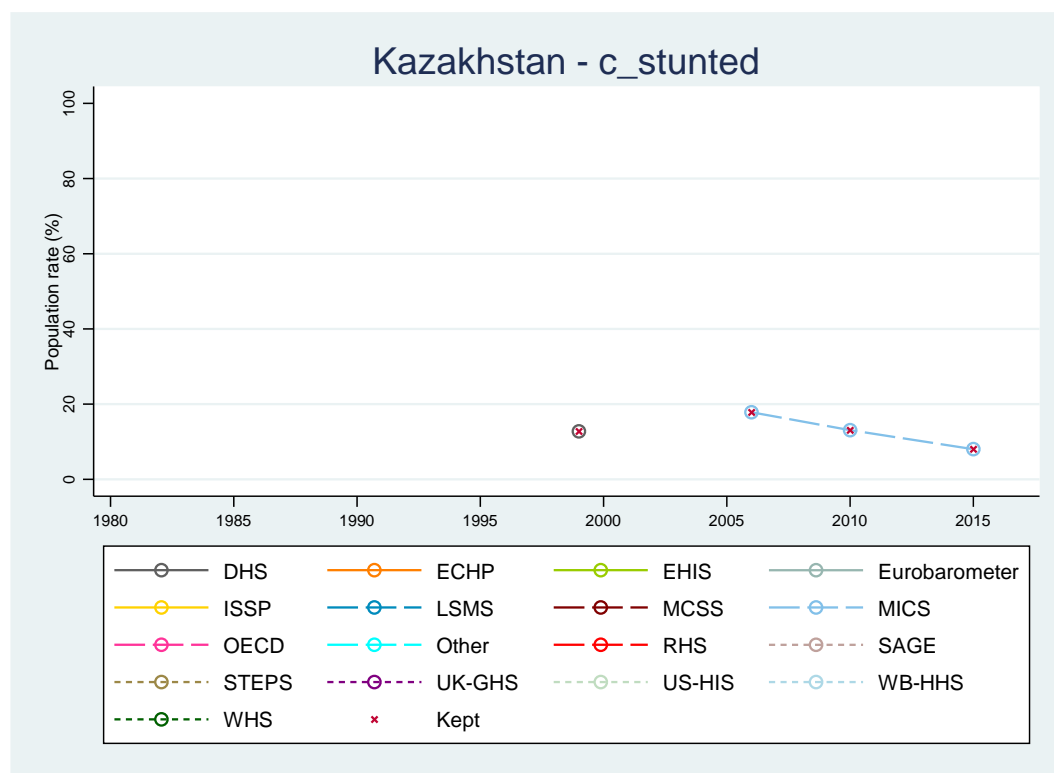
Jordan

Note: see note to data table for explanation of legend.

Surveys for Jordan

<i>Year</i>	<i>Coll.</i>	<i>Ref ID.</i>	<i>Recall period</i>	<i>N</i>	<i>Kept</i>	<i>Pop</i>
1990	DHS	JOR_1990_DHS_v01_M	.	6644	1	19.55
1997	DHS	JOR_1997_DHS_v01_M	.	5608	1	10.96
2002	DHS	JOR_2002_DHS_v01_M	.	4875	1	11.46
2007	DHS	JOR_2007_DHS_v01_M	.	4399	1	14.44
2009	DHS	JOR_2009_DHS_v01_M	.	4365	1	7.99
2012	DHS	JOR_2012_DHS_v01_M	.	6262	1	7.68

Note: A note.

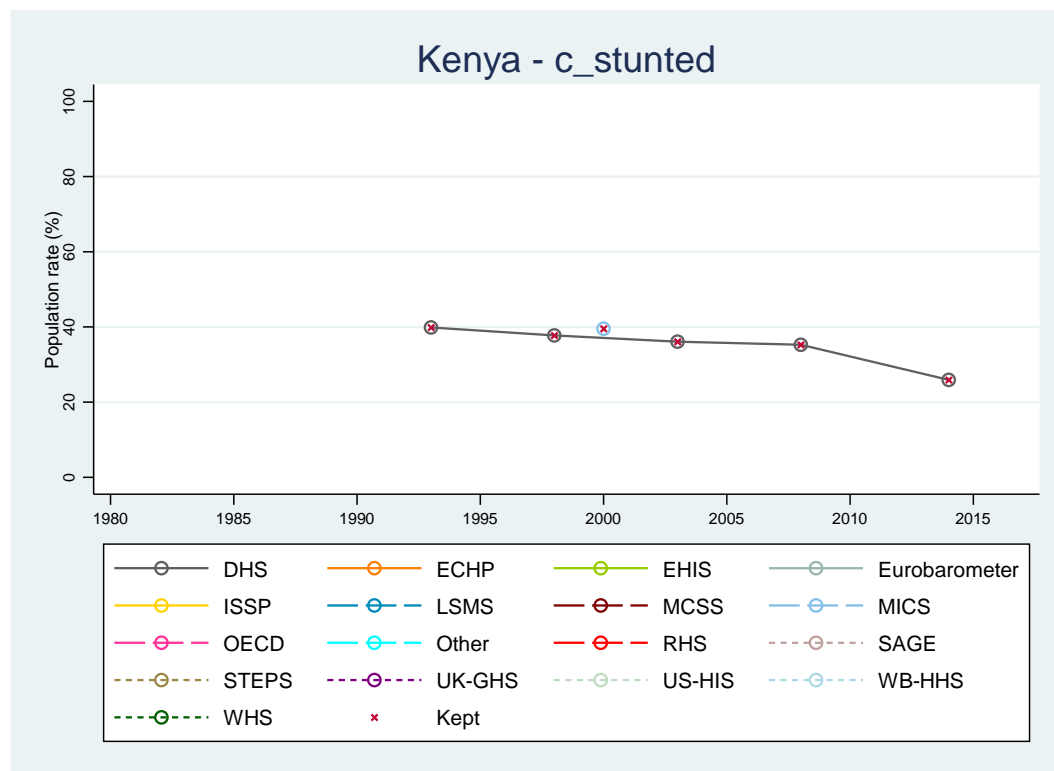
Kazakhstan

Note: see note to data table for explanation of legend.

Surveys for Kazakhstan

<i>Year</i>	<i>Coll.</i>	<i>Ref ID.</i>	<i>Recall period</i>	<i>N</i>	<i>Kept</i>	<i>Pop</i>
1999	DHS	KAZ_1999_DHS_v01_M	.	569	1	12.76
2006	MICS	KAZ_2006_MICS_v01_M	.	4309	1	17.84
2010	MICS	KAZ_2010_MICS_v01_M	.	4968	1	13.08
2015	MICS	KAZ_2015_MICS_v01_M	.	5264	1	8.04

Note: A note.

Kenya

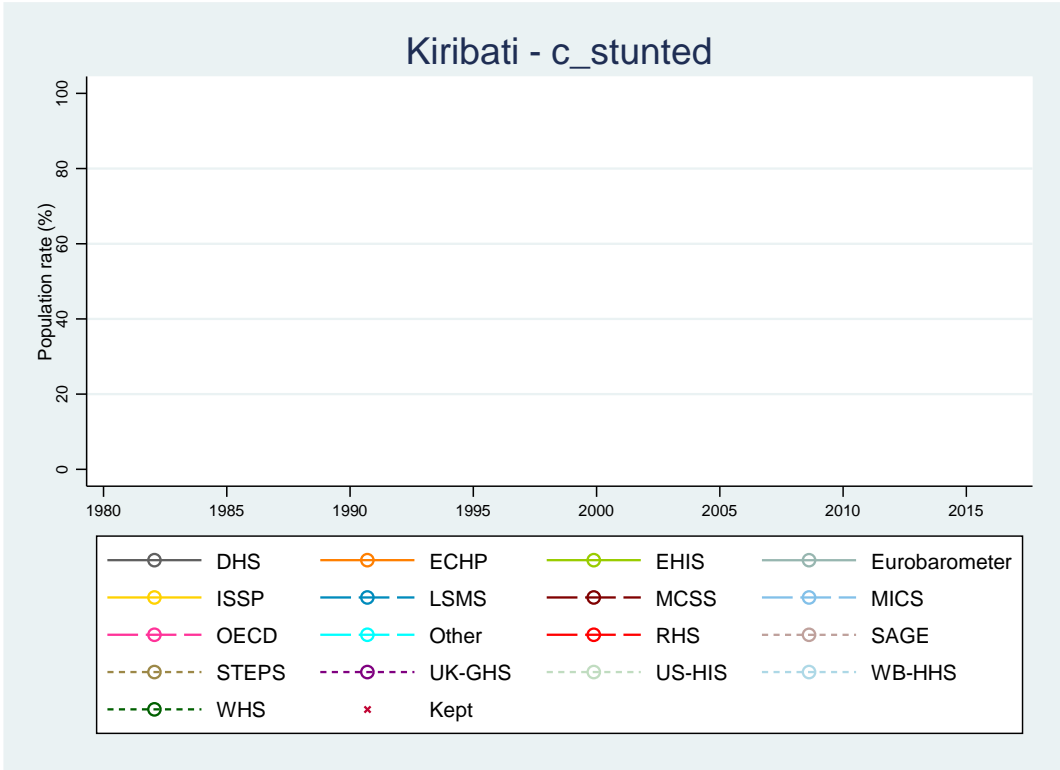
Note: see note to data table for explanation of legend.

Surveys for Kenya

<i>Year</i>	<i>Coll.</i>	<i>Ref ID.</i>	<i>Recall period</i>	<i>N</i>	<i>Kept</i>	<i>Pop</i>
1993	DHS	KEN_1993_DHS_v01_M	.	4829	1	39.86
1998	DHS	KEN_1998_DHS_v01_M	.	4539	1	37.75
2000	MICS	KEN_2000_MICS_v01_M	.	6254	1	39.53
2003	DHS	KEN_2003_DHS_v01_M	.	4711	1	36.09
2008	DHS	KEN_2008_DHS_v01_M	.	5089	1	35.27
2014	DHS	KEN_2014_DHS_v01_M	.	18603	1	25.92

Note: A note.

Kiribati



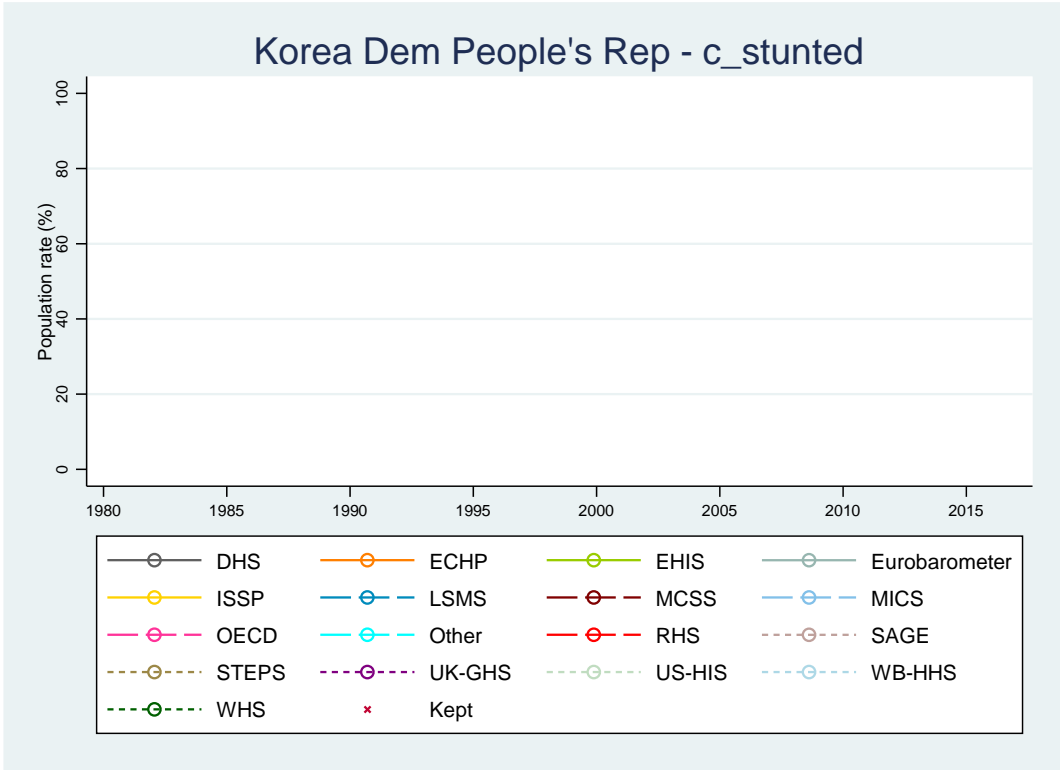
Note: see note to data table for explanation of legend.

Surveys for Kiribati

Year	Coll.	Ref ID.	Recall period	N	Kept	Pop
------	-------	---------	---------------	---	------	-----

Note: A note.

Korea Dem People's Rep



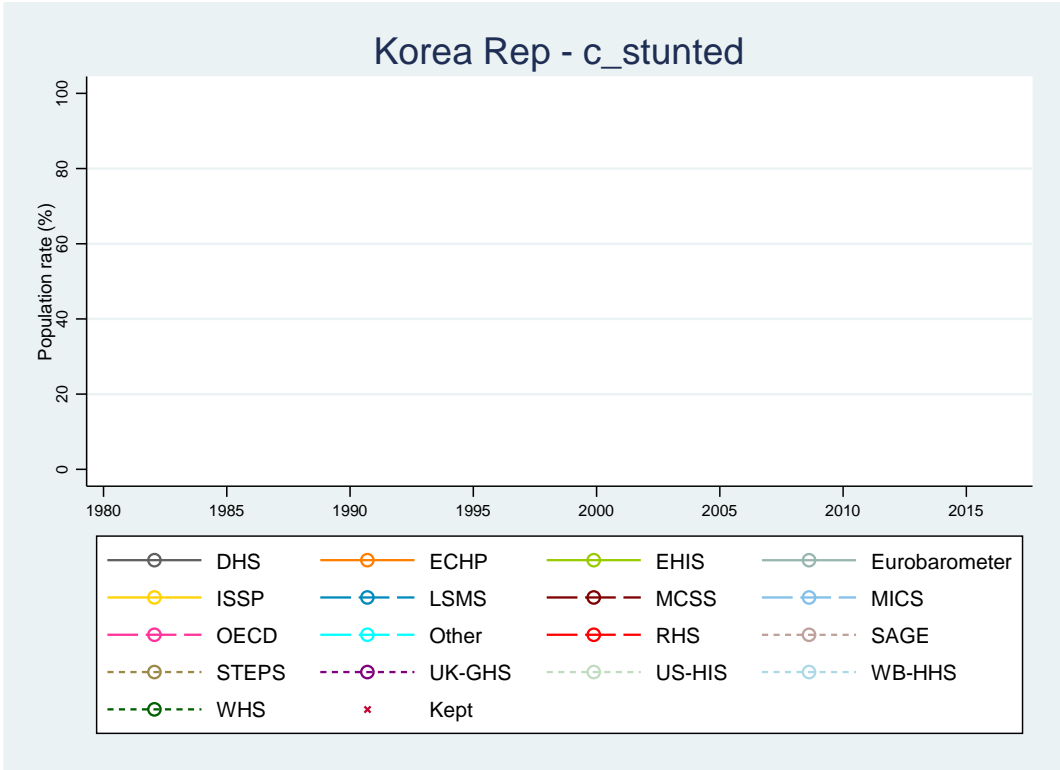
Note: see note to data table for explanation of legend.

Surveys for Korea Dem People's Rep

Year	Coll.	Ref ID.	Recall period	N	Kept	Pop
------	-------	---------	---------------	---	------	-----

Note: A note.

Korea Rep



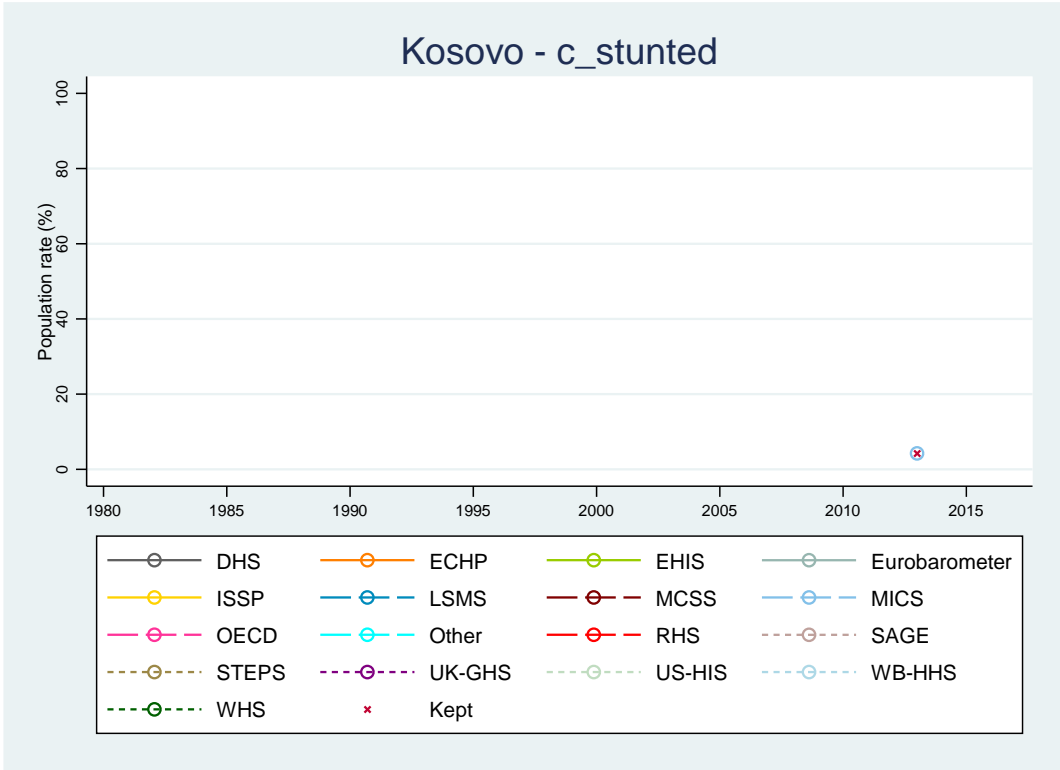
Note: see note to data table for explanation of legend.

Surveys for Korea Rep

Year	Coll.	Ref ID.	Recall period	N	Kept	Pop
------	-------	---------	---------------	---	------	-----

Note: A note.

Kosovo



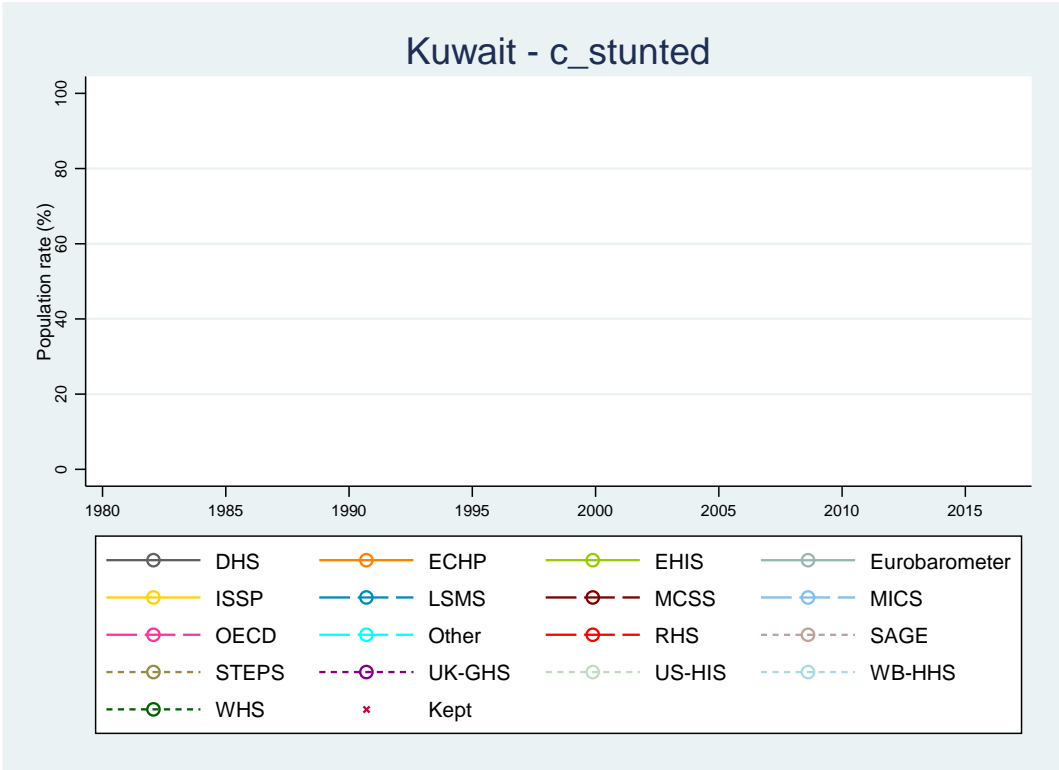
Note: see note to data table for explanation of legend.

Surveys for Kosovo

Year	Coll.	Ref ID.	Recall period	N	Kept	Pop
2013	MICS	XKX_2013_MICS_v01_M	.	1510	1	4.25

Note: A note.

Kuwait



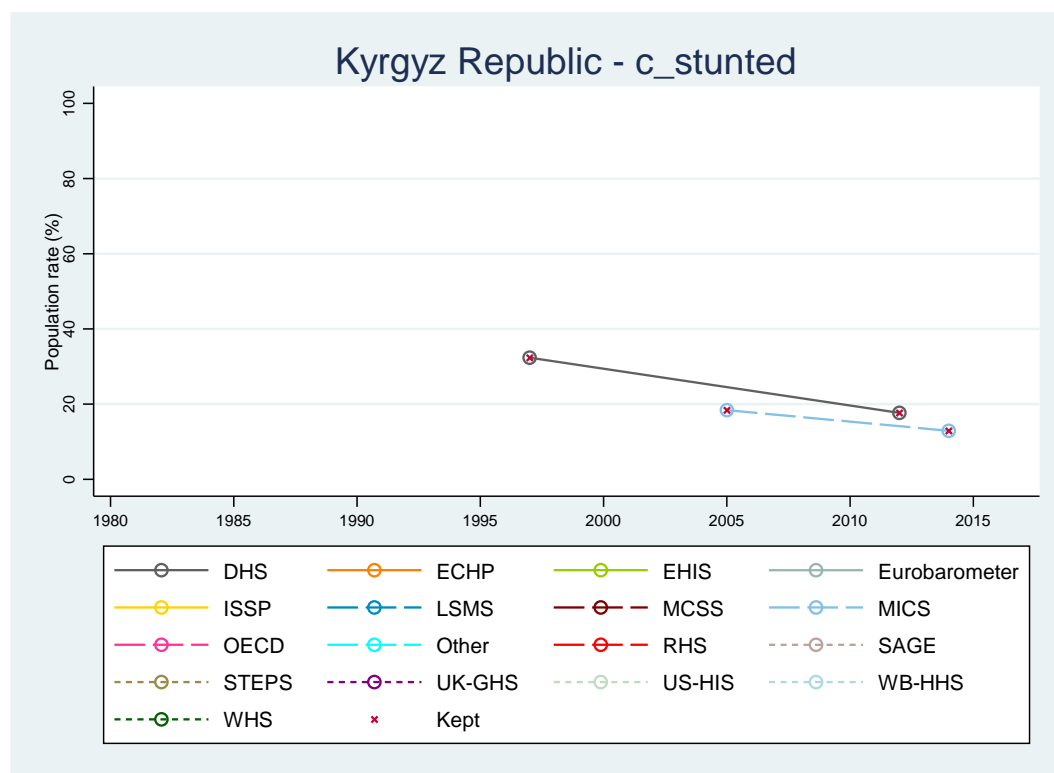
Note: see note to data table for explanation of legend.

Surveys for Kuwait

Year	Coll.	Ref ID.	Recall period	N	Kept	Pop
------	-------	---------	---------------	---	------	-----

Note: A note.

Kyrgyz Republic

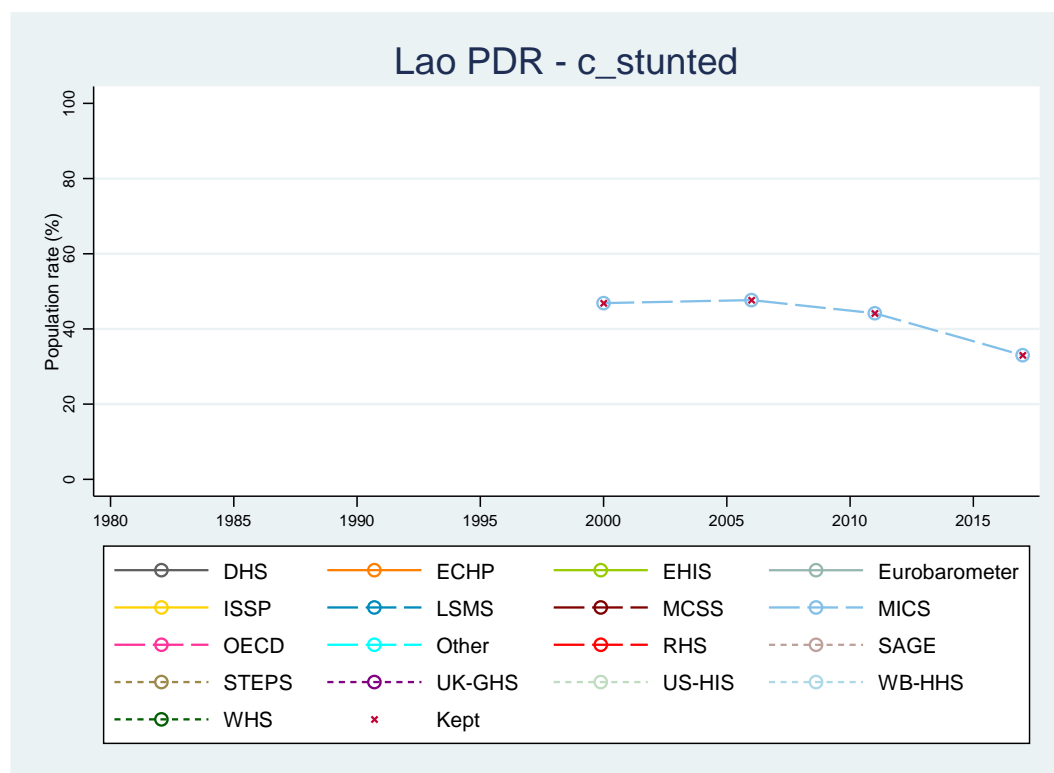


Note: see note to data table for explanation of legend.

Surveys for Kyrgyz Republic

Year	Coll.	Ref ID.	Recall period	N	Kept	Pop
1997	DHS	KGZ_1997_DHS_v01_M	.	969	1	32.36
2005	MICS	KGZ_2005_MICS_v01_M	.	2894	1	18.41
2012	DHS	KGZ_2012_DHS_v01_M	.	4007	1	17.68
2014	MICS	KGZ_2014_MICS_v01_M	.	4445	1	12.92

Note: A note.

Lao PDR

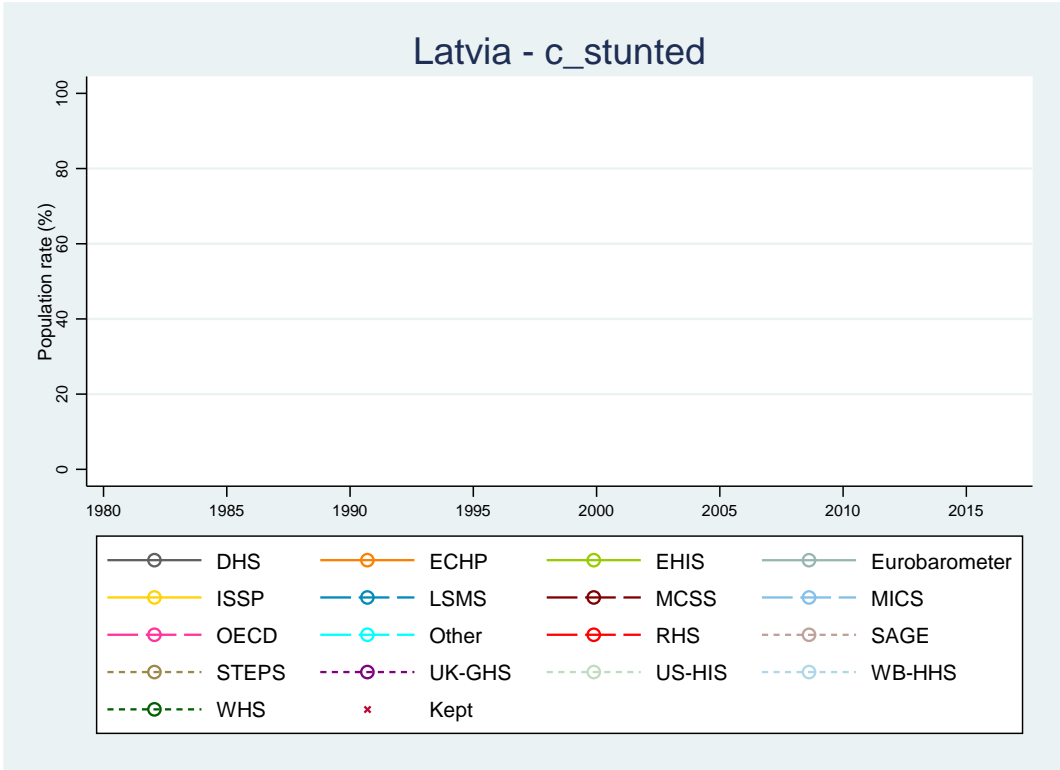
Note: see note to data table for explanation of legend.

Surveys for Lao PDR

<i>Year</i>	<i>Coll.</i>	<i>Ref ID.</i>	<i>Recall period</i>	<i>N</i>	<i>Kept</i>	<i>Pop</i>
2000	MICS	LAO_2000_MICS_v01_M	.	1487	1	46.87
2006	MICS	LAO_2006_MICS_v01_M	.	3994	1	47.67
2011	MICS	LAO_2011_MICS_v01_M	.	10613	1	44.17
2017	MICS	LAO_2017_MICS_v01_M	.	11368	1	33.02

Note: A note.

Latvia



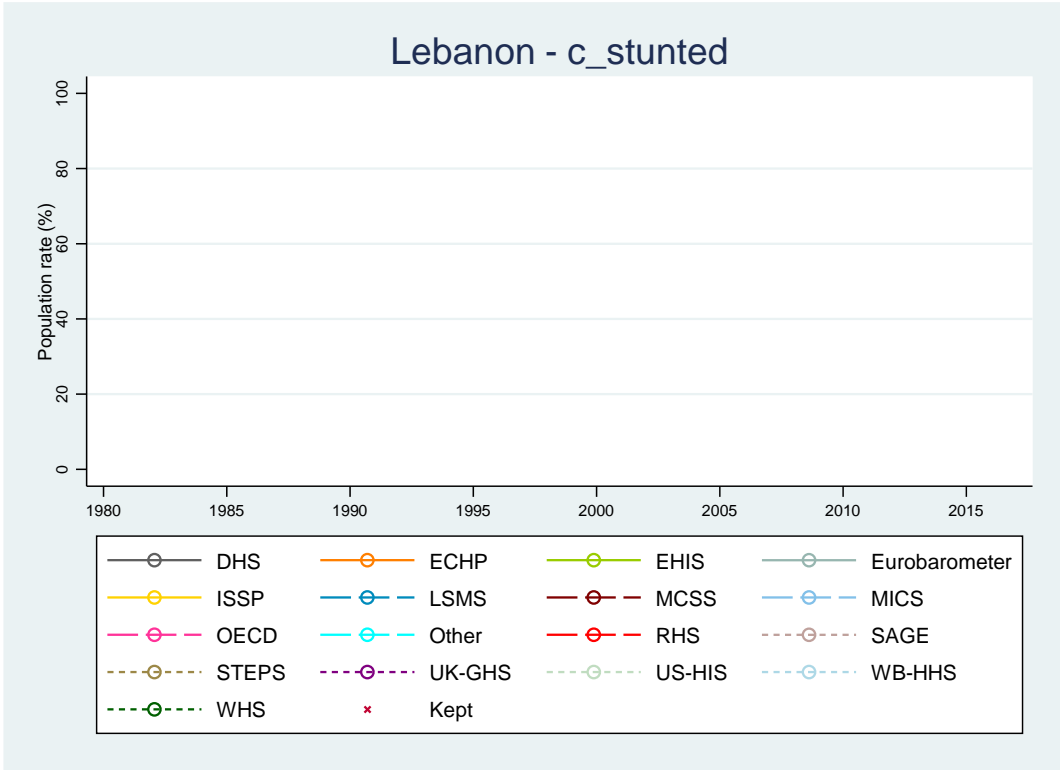
Note: see note to data table for explanation of legend.

Surveys for Latvia

Year	Coll.	Ref ID.	Recall period	N	Kept	Pop
------	-------	---------	---------------	---	------	-----

Note: A note.

Lebanon

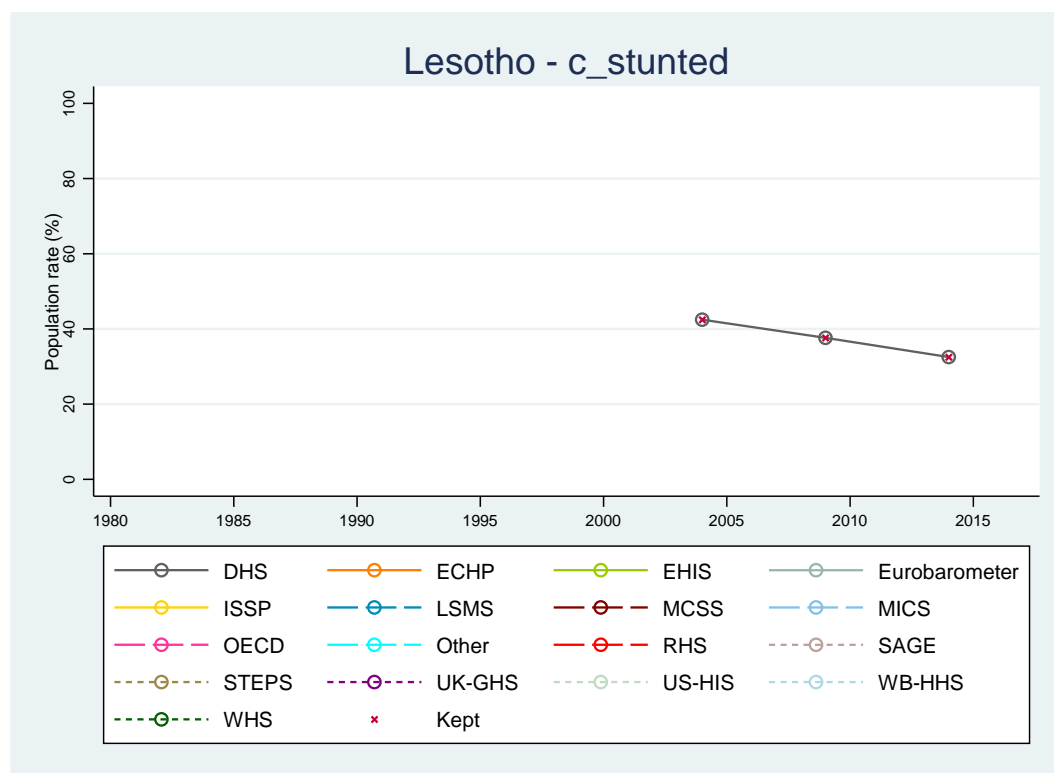


Note: see note to data table for explanation of legend.

Surveys for Lebanon

Year	Coll.	Ref ID.	Recall period	N	Kept	Pop
------	-------	---------	---------------	---	------	-----

Note: A note.

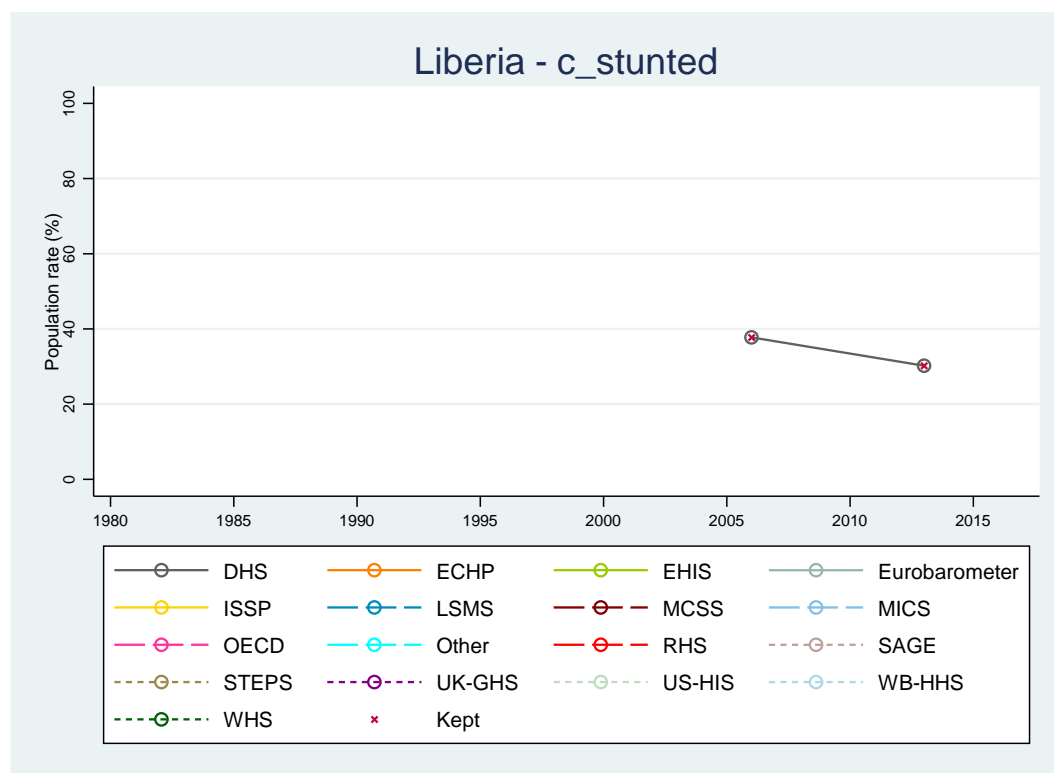
Lesotho

Note: see note to data table for explanation of legend.

Surveys for Lesotho

<i>Year</i>	<i>Coll.</i>	<i>Ref ID.</i>	<i>Recall period</i>	<i>N</i>	<i>Kept</i>	<i>Pop</i>
2004	DHS	LSO_2004_DHS_v01_M	.	1369	1	42.47
2009	DHS	LSO_2009_DHS_v01_M	.	1604	1	37.64
2014	DHS	LSO_2014_DHS_v01_M	.	1296	1	32.52

Note: A note.

Liberia

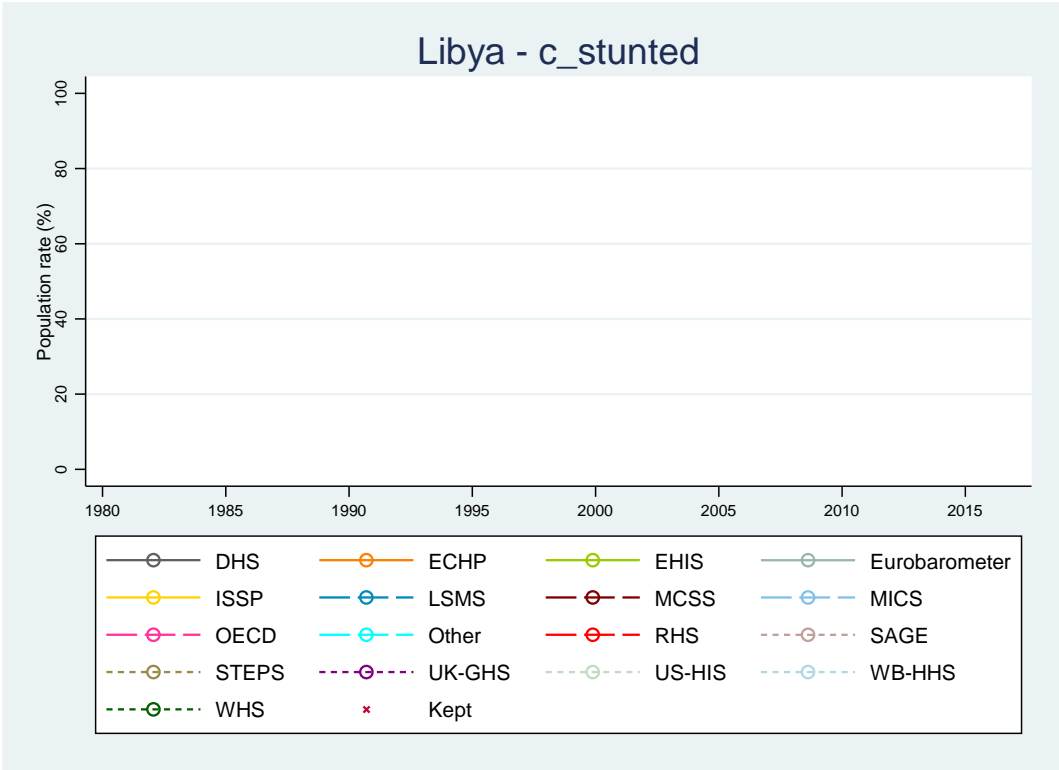
Note: see note to data table for explanation of legend.

Surveys for Liberia

<i>Year</i>	<i>Coll.</i>	<i>Ref ID.</i>	<i>Recall period</i>	<i>N</i>	<i>Kept</i>	<i>Pop</i>
2006	DHS	LBR_2006_DHS_v01_M	.	4310	1	37.76
2013	DHS	LBR_2013_DHS_v01_M	.	3158	1	30.22

Note: A note.

Libya



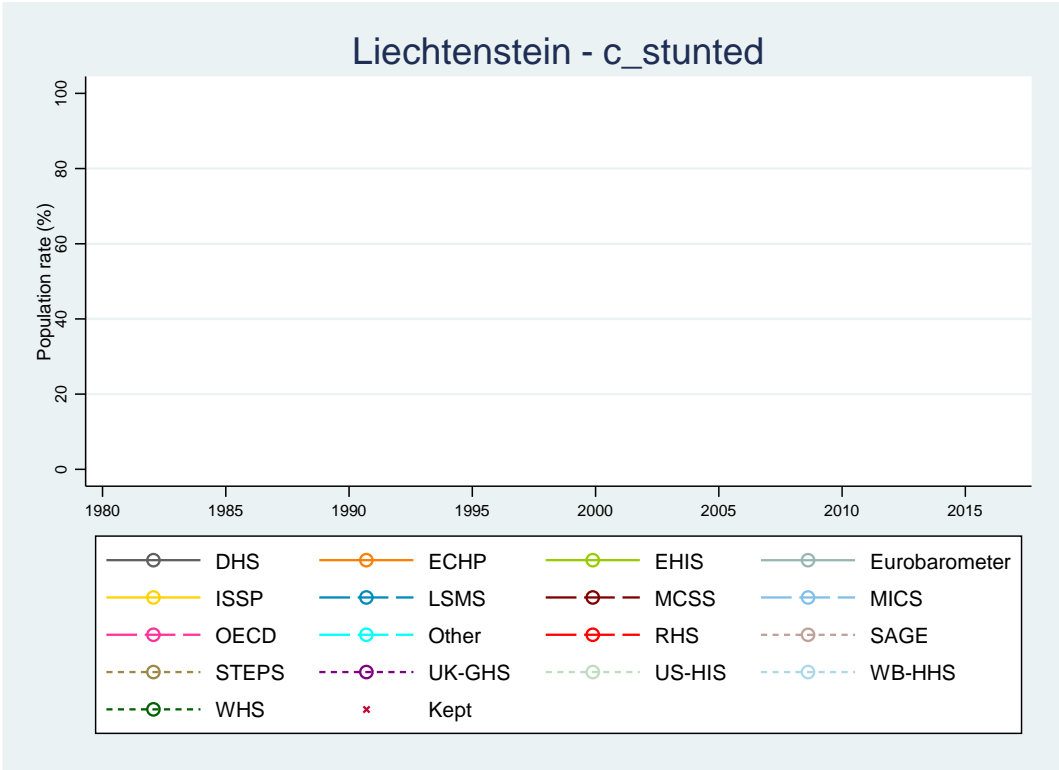
Note: see note to data table for explanation of legend.

Surveys for Libya

Year	Coll.	Ref ID.	Recall period	N	Kept	Pop
------	-------	---------	---------------	---	------	-----

Note: A note.

Liechtenstein



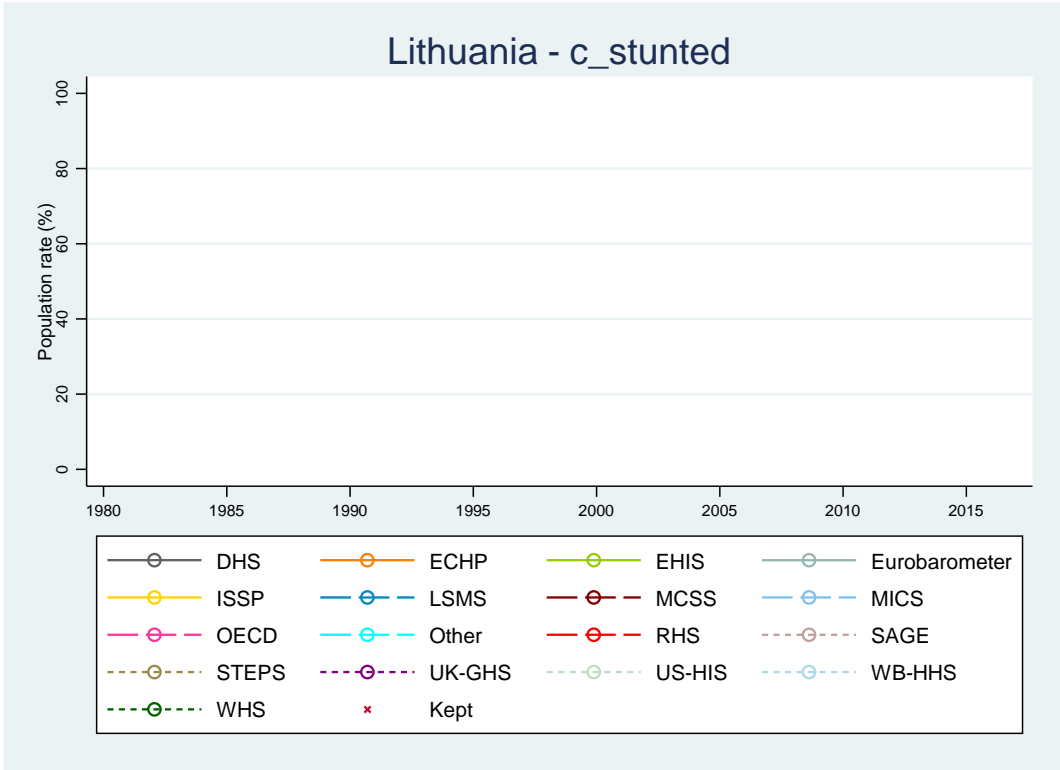
Note: see note to data table for explanation of legend.

Surveys for Liechtenstein

Year	Coll.	Ref ID.	Recall period	N	Kept	Pop
------	-------	---------	---------------	---	------	-----

Note: A note.

Lithuania



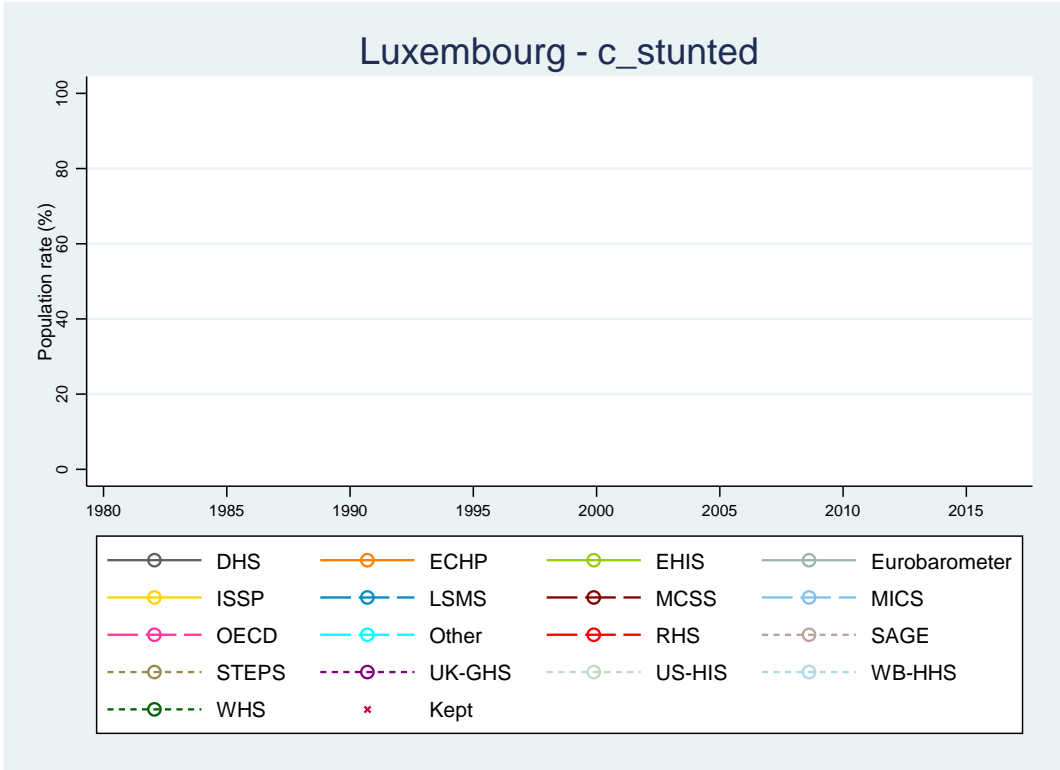
Note: see note to data table for explanation of legend.

Surveys for Lithuania

Year	Coll.	Ref ID.	Recall period	N	Kept	Pop
------	-------	---------	---------------	---	------	-----

Note: A note.

Luxembourg



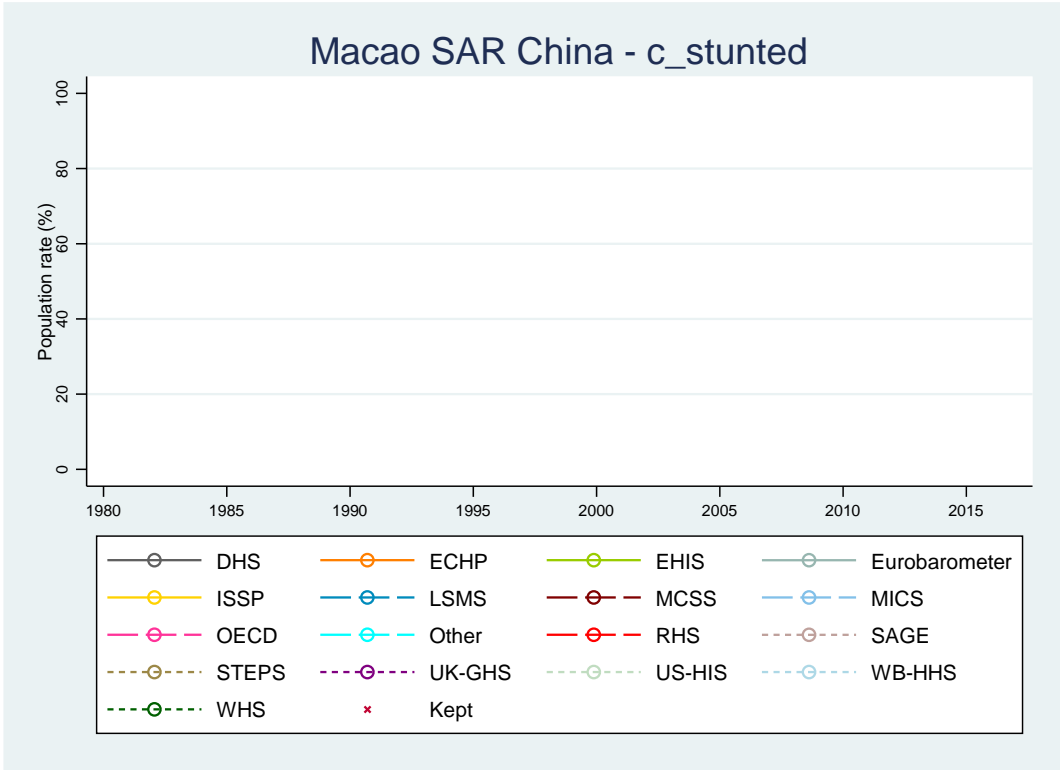
Note: see note to data table for explanation of legend.

Surveys for Luxembourg

Year	Coll.	Ref ID.	Recall period	N	Kept	Pop
------	-------	---------	---------------	---	------	-----

Note: A note.

Macao SAR China

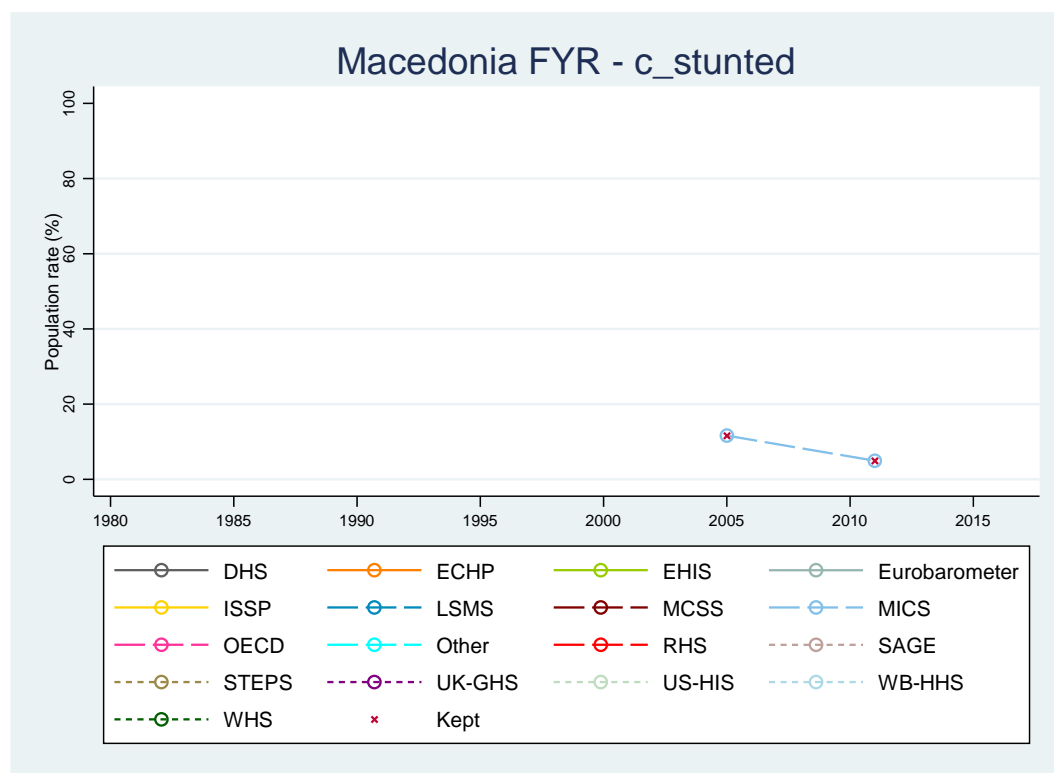


Note: see note to data table for explanation of legend.

Surveys for Macao SAR China

Year	Coll.	Ref ID.	Recall period	N	Kept	Pop
------	-------	---------	---------------	---	------	-----

Note: A note.

Macedonia FYR

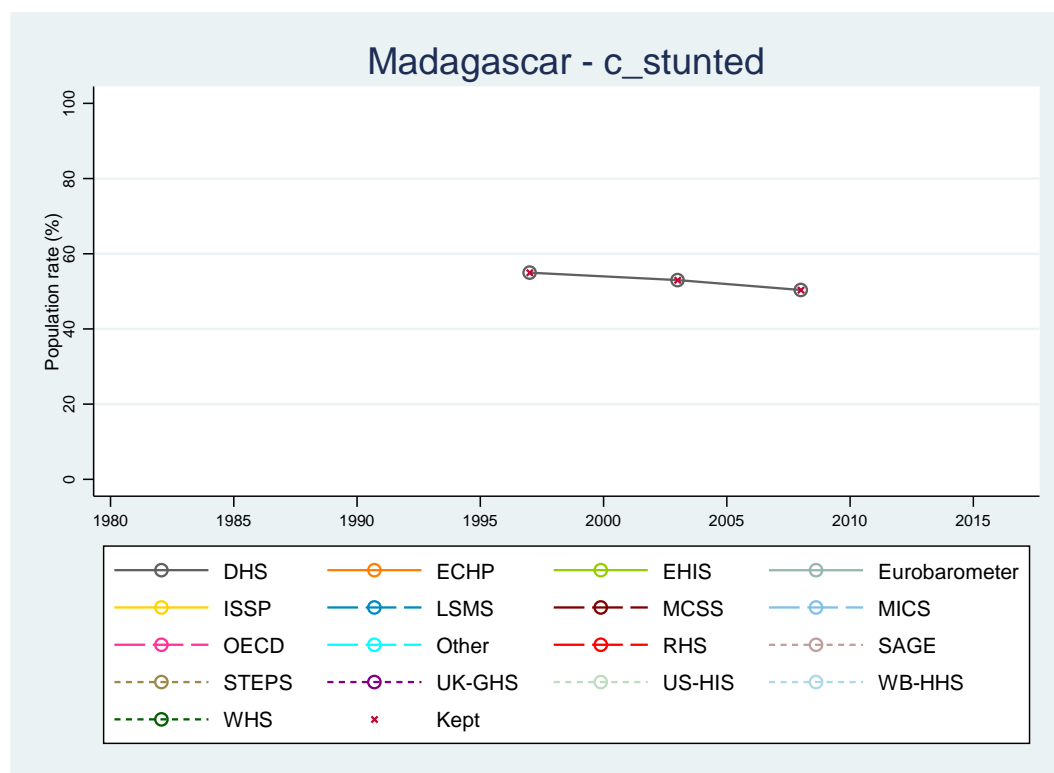
Note: see note to data table for explanation of legend.

Surveys for Macedonia FYR

<i>Year</i>	<i>Coll.</i>	<i>Ref ID.</i>	<i>Recall period</i>	<i>N</i>	<i>Kept</i>	<i>Pop</i>
2005	MICS	MKD_2005_MICS_v01_M	.	4319	1	11.63
2011	MICS	MKD_2011_MICS_v01_M	.	1317	1	4.95

Note: A note.

Madagascar

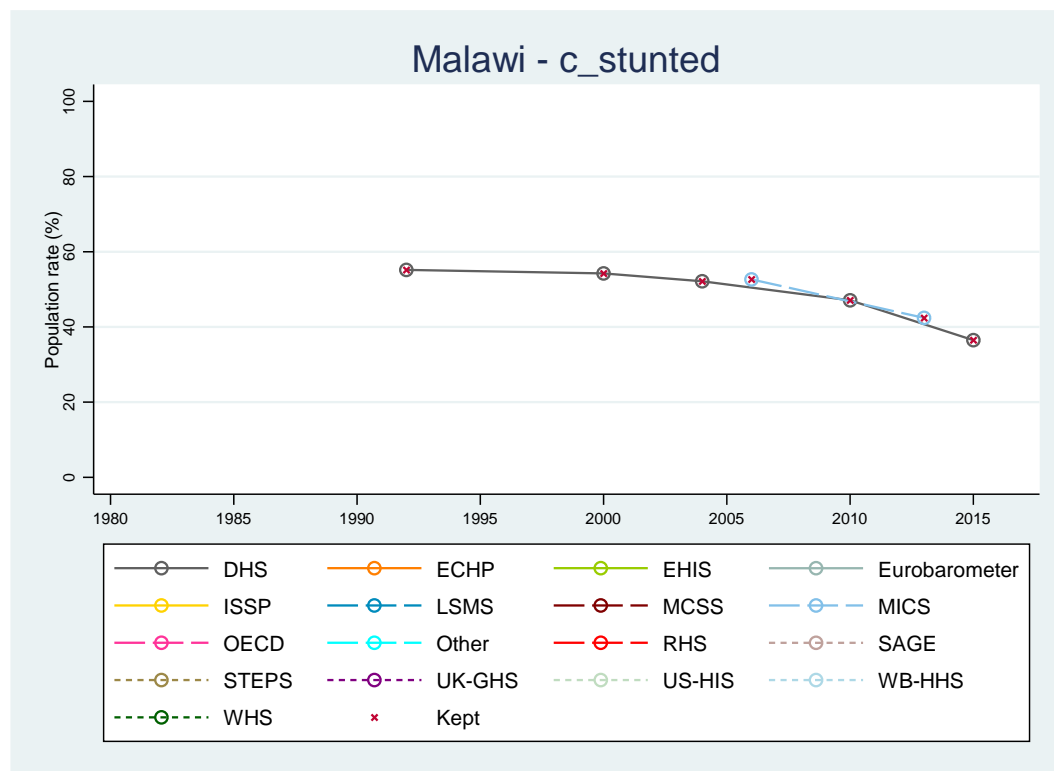


Note: see note to data table for explanation of legend.

Surveys for Madagascar

Year	Coll.	Ref ID.	Recall period	N	Kept	Pop
1997	DHS	MDG_1997_DHS_v01_M	.	2903	1	54.97
2003	DHS	MDG_2003_DHS_v01_M	.	4429	1	53.00
2008	DHS	MDG_2008_DHS_v01_M	.	4849	1	50.37

Note: A note.

Malawi

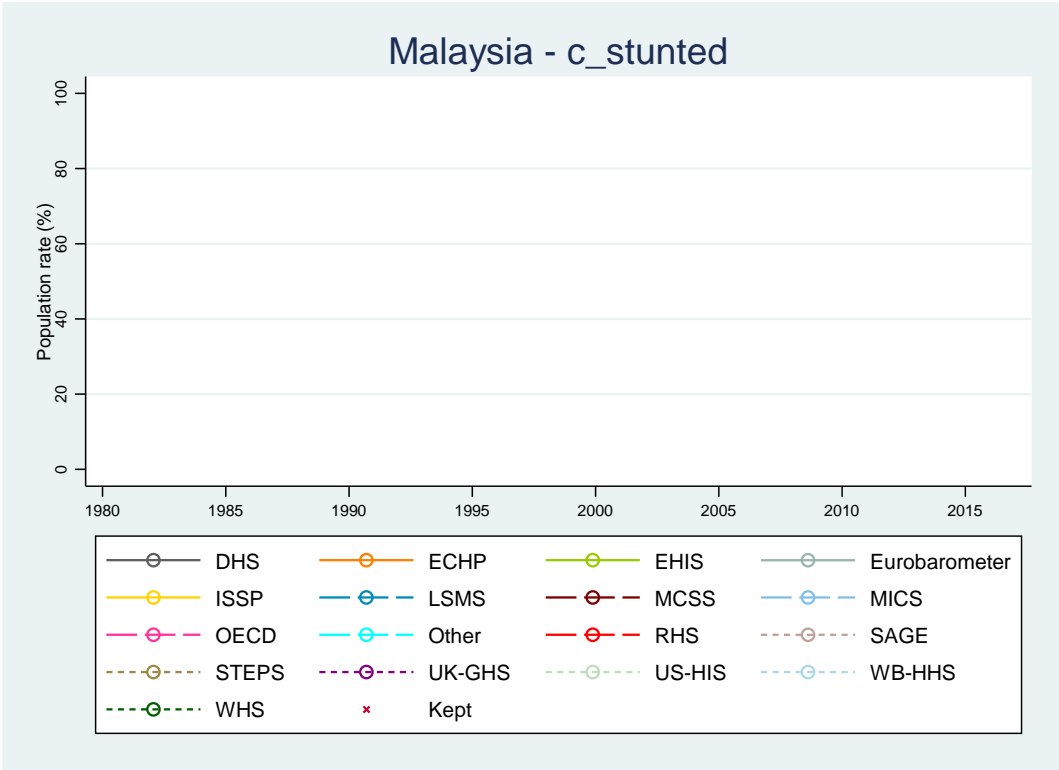
Note: see note to data table for explanation of legend.

Surveys for Malawi

<i>Year</i>	<i>Coll.</i>	<i>Ref ID.</i>	<i>Recall period</i>	<i>N</i>	<i>Kept</i>	<i>Pop</i>
1992	DHS	MWI_1992_DHS_v01_M	.	3174	1	55.17
2000	DHS	MWI_2000_DHS_v01_M	.	9169	1	54.24
2004	DHS	MWI_2004_DHS_v01_M	.	8068	1	52.16
2006	MICS	MWI_2006_MICS_v01_M	.	21491	1	52.65
2010	DHS	MWI_2010_DHS_v01_M	.	4569	1	47.10
2013	MICS	MWI_2013_MICS_v01_M	.	18200	1	42.40
2015	DHS	MWI_2015_DHS_v01_M	.	5092	1	36.50

Note: A note.

Malaysia



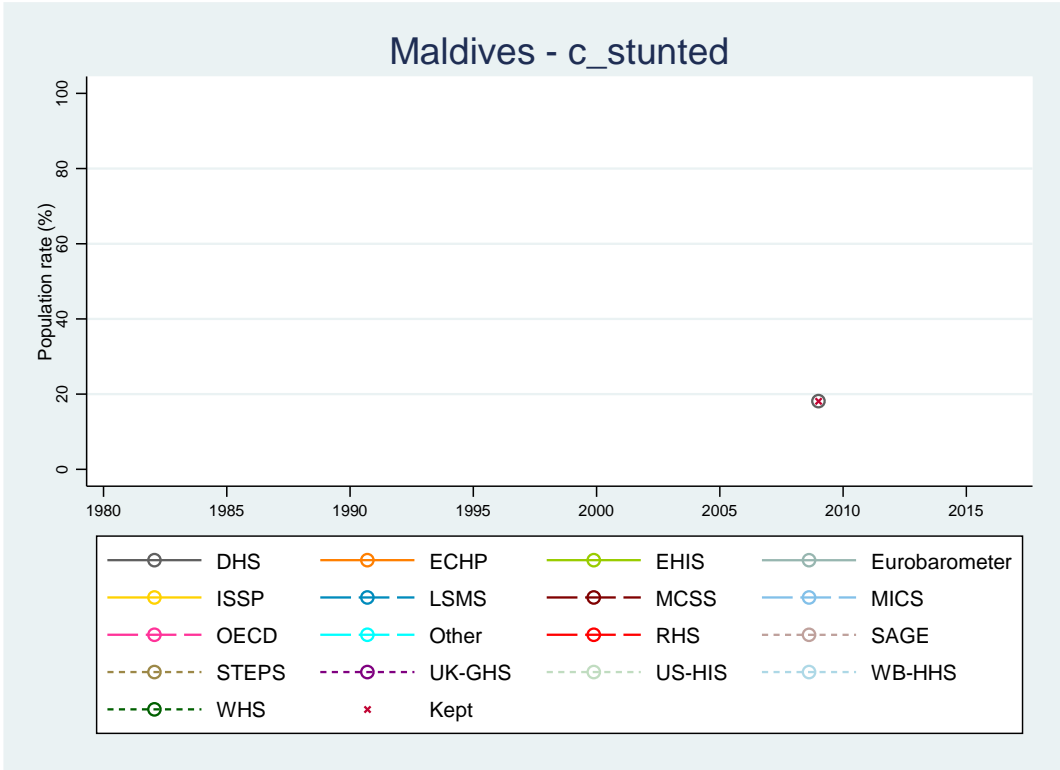
Note: see note to data table for explanation of legend.

Surveys for Malaysia

Year	Coll.	Ref ID.	Recall period	N	Kept	Pop
------	-------	---------	---------------	---	------	-----

Note: A note.

Maldives

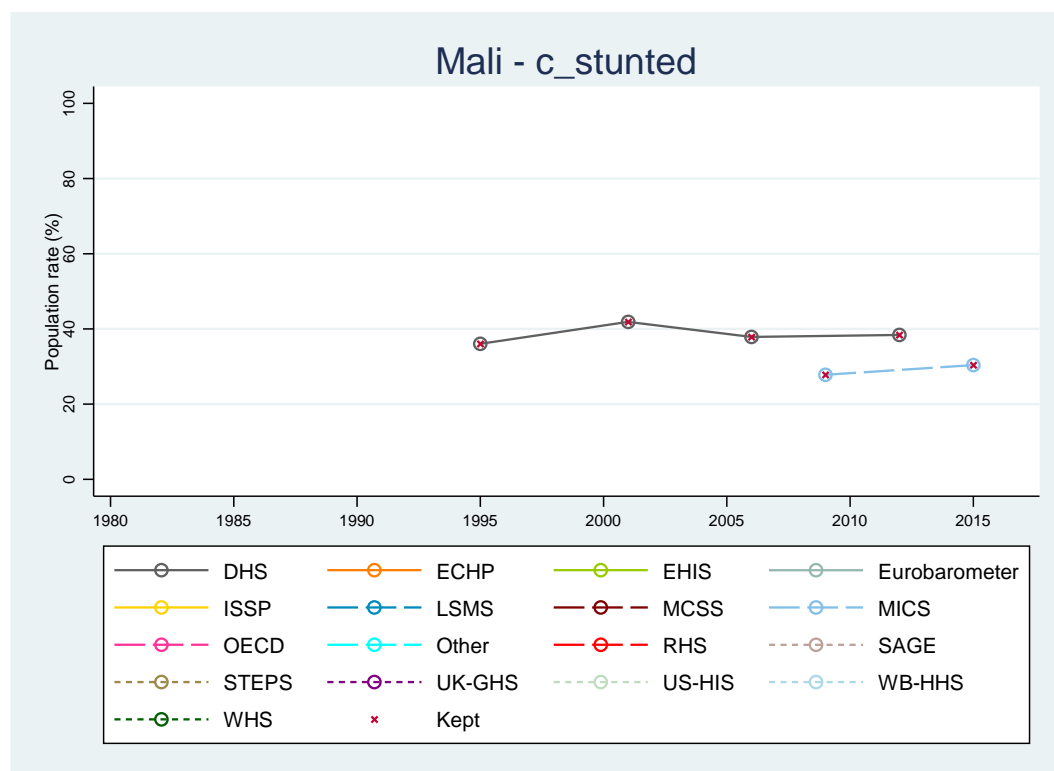


Note: see note to data table for explanation of legend.

Surveys for Maldives

Year	Coll.	Ref ID.	Recall period	N	Kept	Pop
2009	DHS	MDV_2009_DHS_v01_M	.	2348	1	18.14

Note: A note.

Mali

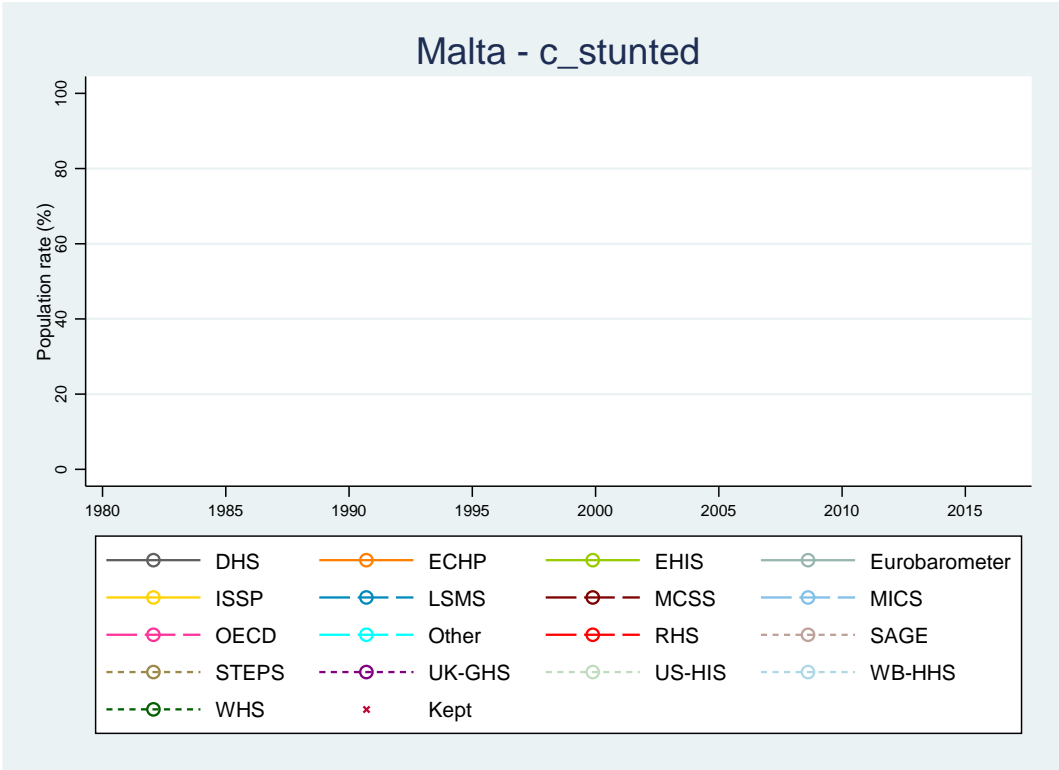
Note: see note to data table for explanation of legend.

Surveys for Mali

<i>Year</i>	<i>Coll.</i>	<i>Ref ID.</i>	<i>Recall period</i>	<i>N</i>	<i>Kept</i>	<i>Pop</i>
1995	DHS	MLI_1995_DHS_v01_M	.	4670	1	36.04
2001	DHS	MLI_2001_DHS_v01_M	.	9343	1	41.88
2006	DHS	MLI_2006_DHS_v01_M	.	10756	1	37.88
2009	MICS	MLI_2009_MICS_v01_M	.	22881	1	27.81
2012	DHS	MLI_2012_DHS_v01_M	.	4306	1	38.41
2015	MICS	MLI_2015_MICS_v01_M	.	14771	1	30.39

Note: A note.

Malta



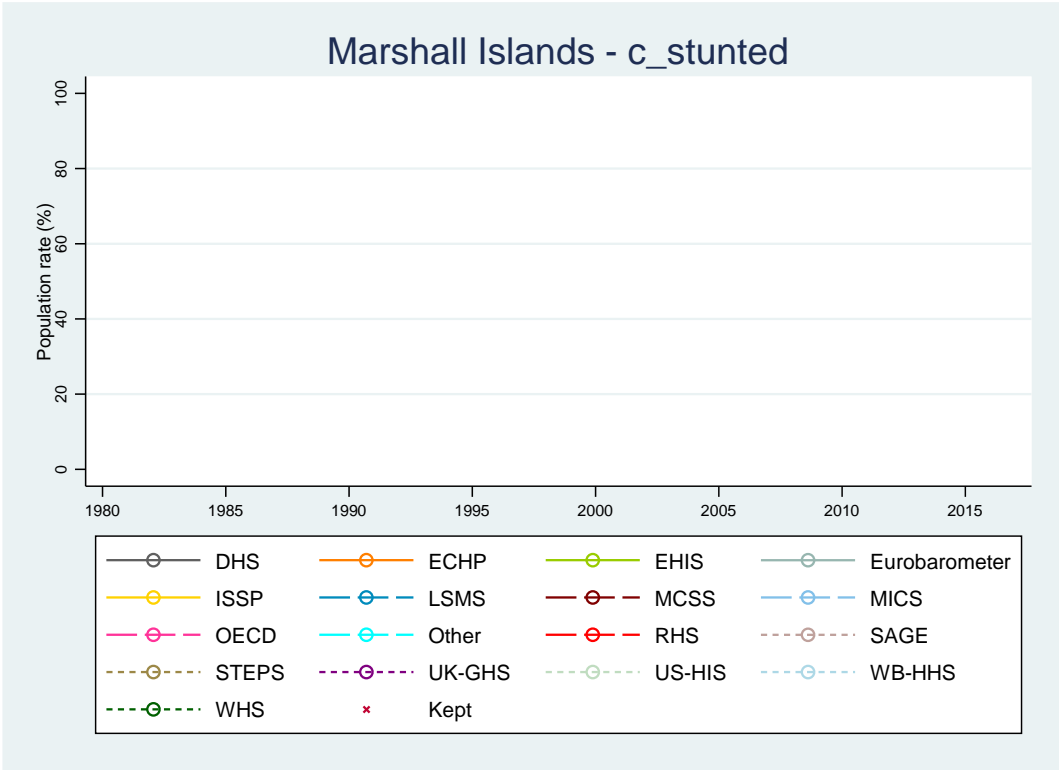
Note: see note to data table for explanation of legend.

Surveys for Malta

Year	Coll.	Ref ID.	Recall period	N	Kept	Pop
------	-------	---------	---------------	---	------	-----

Note: A note.

Marshall Islands

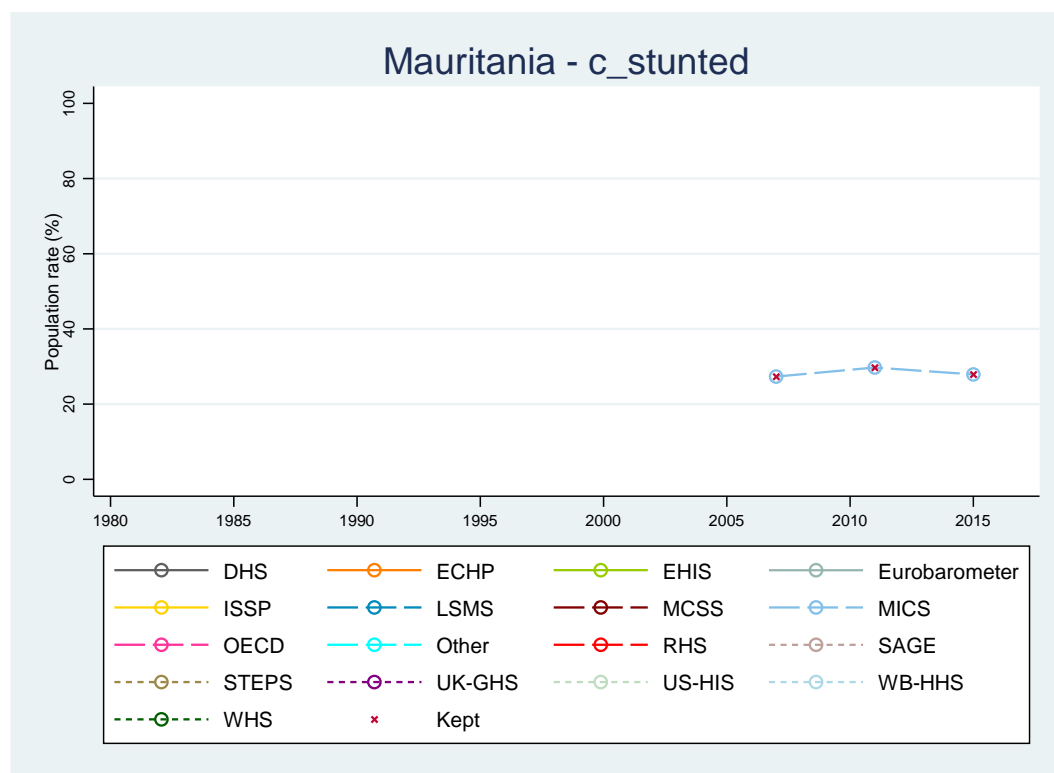


Note: see note to data table for explanation of legend.

Surveys for Marshall Islands

Year	Coll.	Ref ID.	Recall	period	N	Kept	Pop
------	-------	---------	--------	--------	---	------	-----

Note: A note.

Mauritania

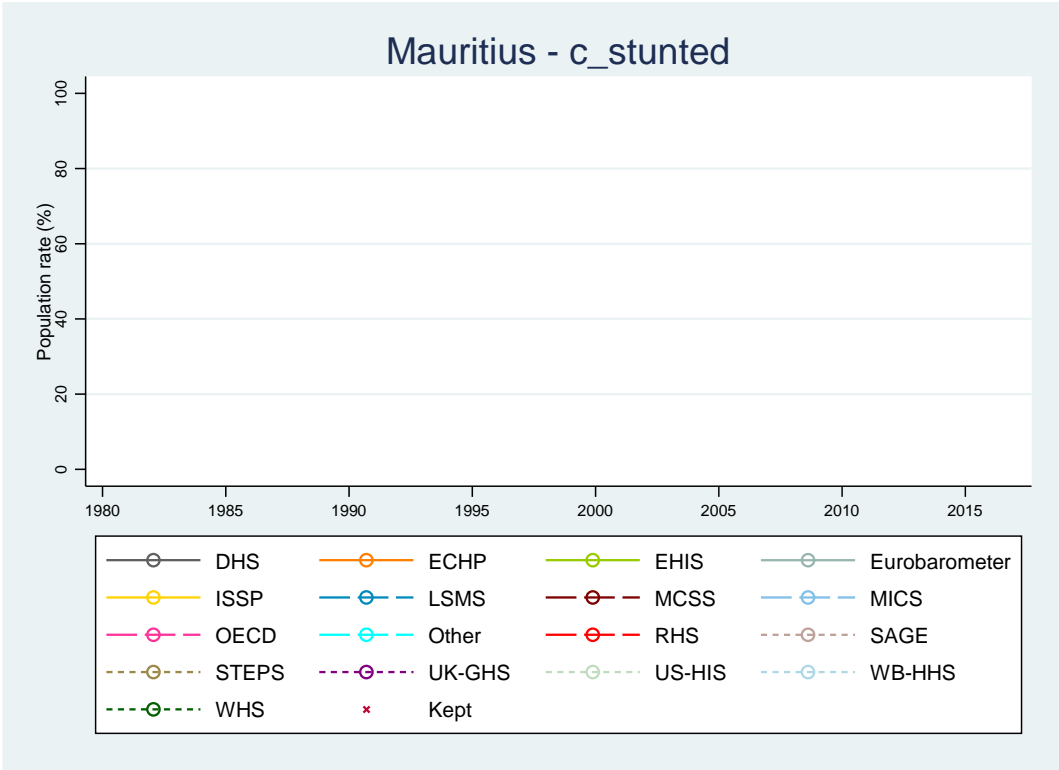
Note: see note to data table for explanation of legend.

Surveys for Mauritania

<i>Year</i>	<i>Coll.</i>	<i>Ref ID.</i>	<i>Recall period</i>	<i>N</i>	<i>Kept</i>	<i>Pop</i>
2007	MICS	MRT_2007_MICS_v01_M	.	8034	1	27.34
2011	MICS	MRT_2011_MICS_v01_M	.	8278	1	29.74
2015	MICS	MRT_2015_MICS_v01_M	.	9786	1	27.91

Note: A note.

Mauritius



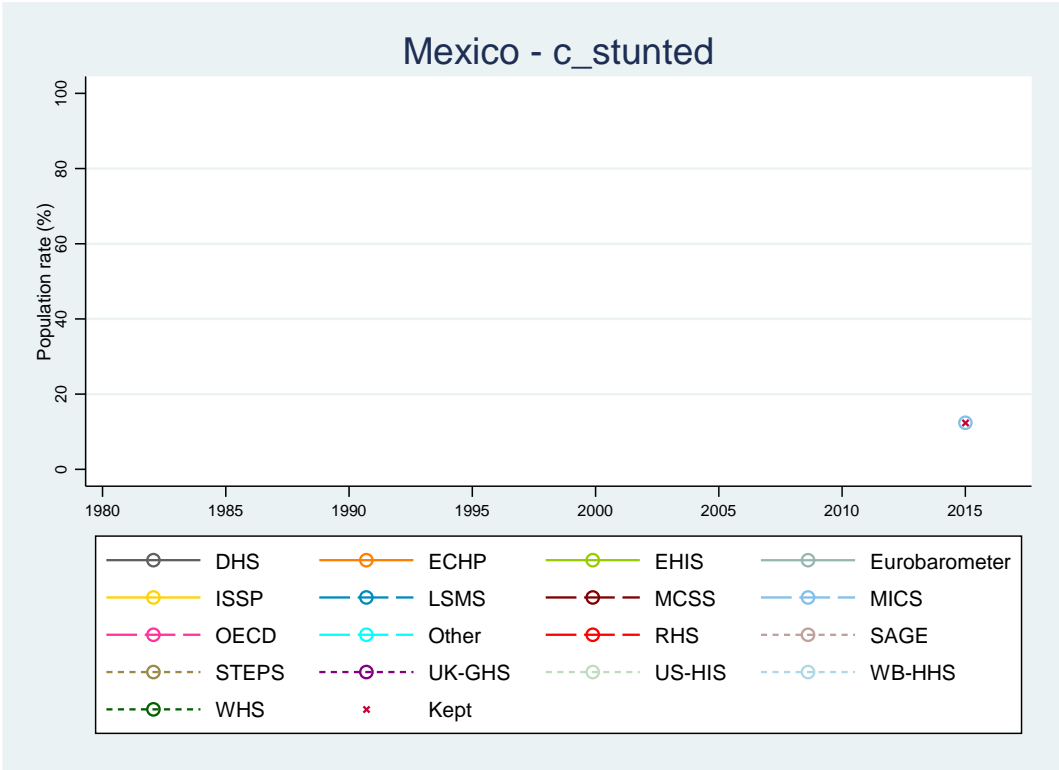
Note: see note to data table for explanation of legend.

Surveys for Mauritius

Year	Coll.	Ref ID.	Recall period	N	Kept	Pop
------	-------	---------	---------------	---	------	-----

Note: A note.

Mexico



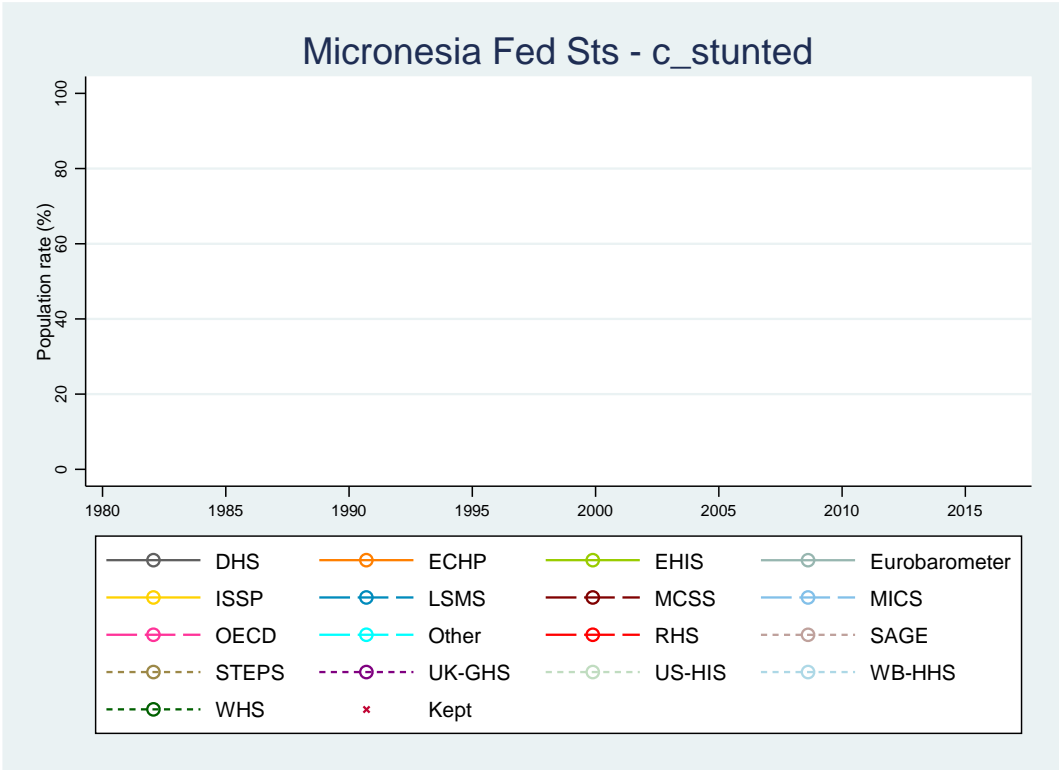
Note: see note to data table for explanation of legend.

Surveys for Mexico

Year	Coll.	Ref ID.	Recall period	N	Kept	Pop
2015	MICS	MEX_2015_MICS_v01_M	.	7854	1	12.38

Note: A note.

Micronesia Fed Sts



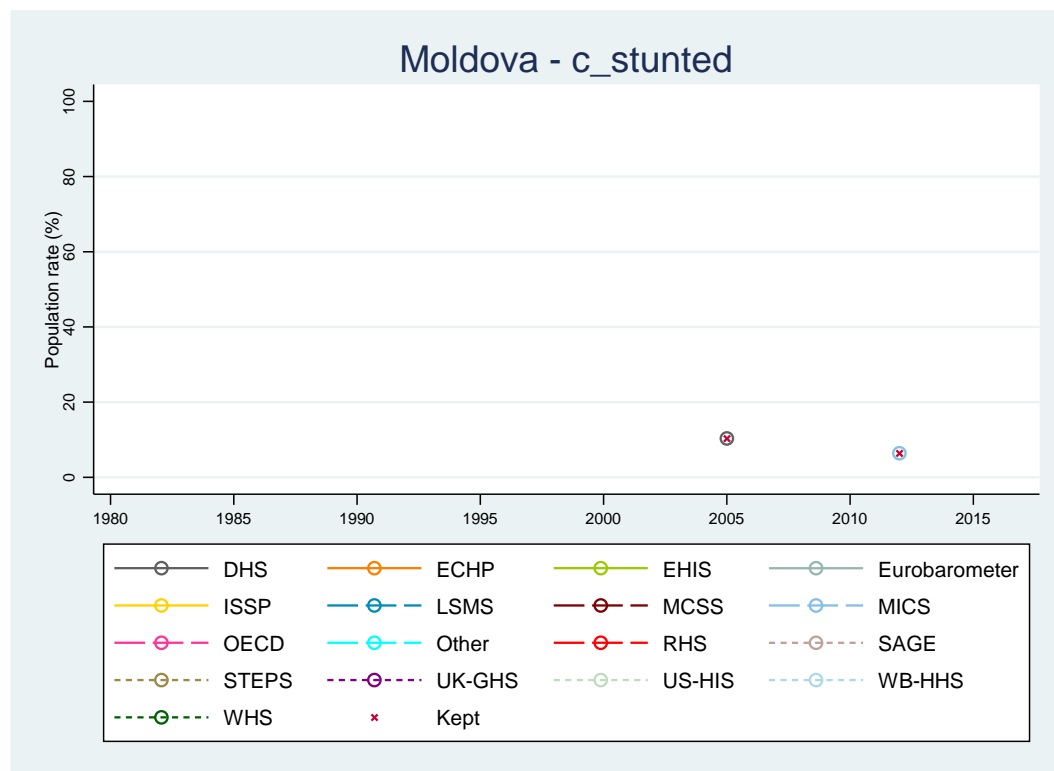
Note: see note to data table for explanation of legend.

Surveys for Micronesia Fed Sts

Year	Coll.	Ref ID.	Recall period	N	Kept	Pop
------	-------	---------	---------------	---	------	-----

Note: A note.

Moldova



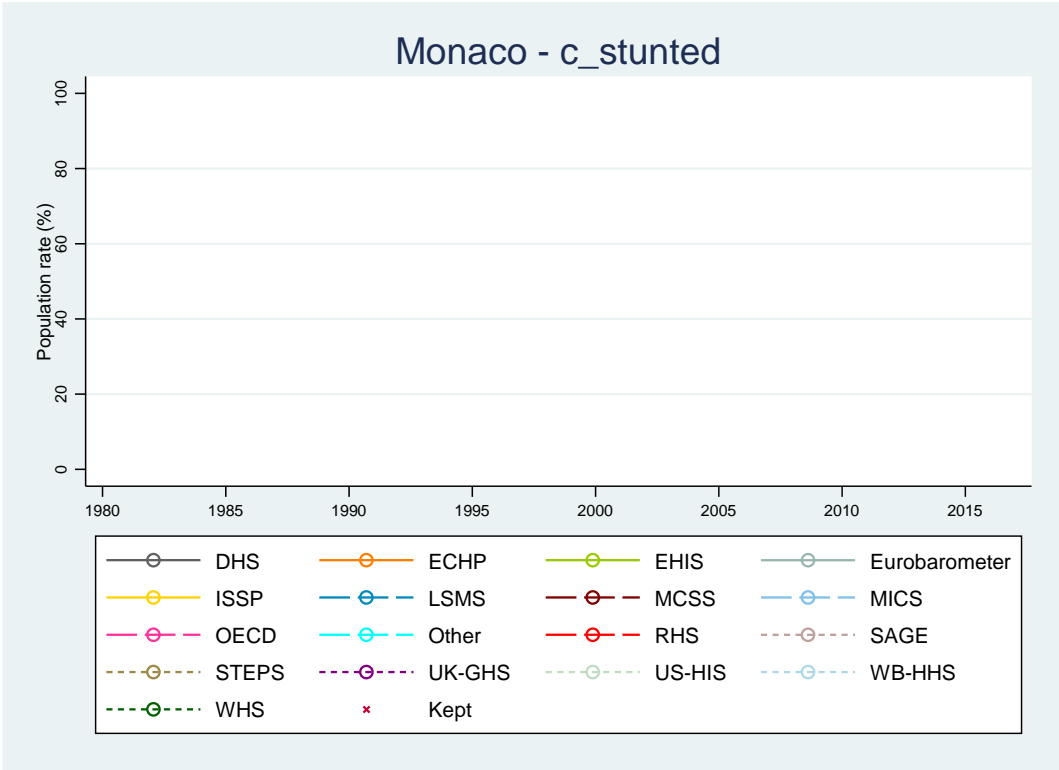
Note: see note to data table for explanation of legend.

Surveys for Moldova

Year	Coll.	Ref ID.	Recall period	N	Kept	Pop
2005	DHS	MDA_2005_DHS_v01_M	.	1299	1	10.35
2012	MICS	MDA_2012_MICS_v01_M	.	1670	1	6.41

Note: A note.

Monaco



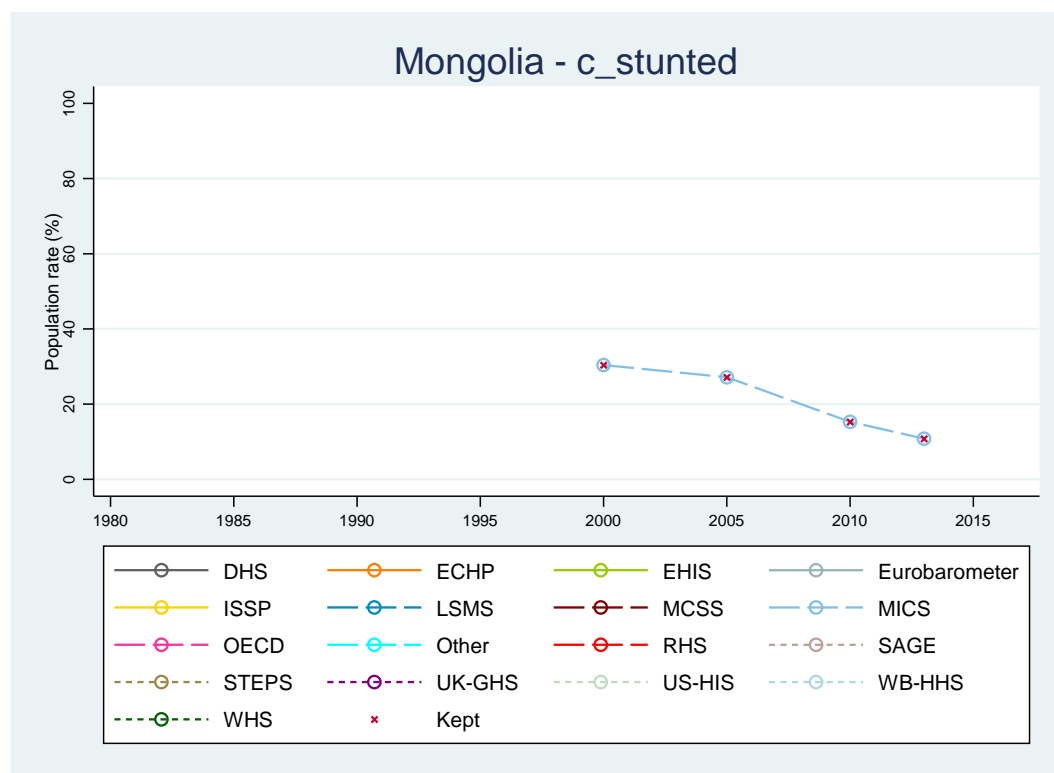
Note: see note to data table for explanation of legend.

Surveys for Monaco

Year	Coll.	Ref ID.	Recall period	N	Kept	Pop
------	-------	---------	---------------	---	------	-----

Note: A note.

Mongolia



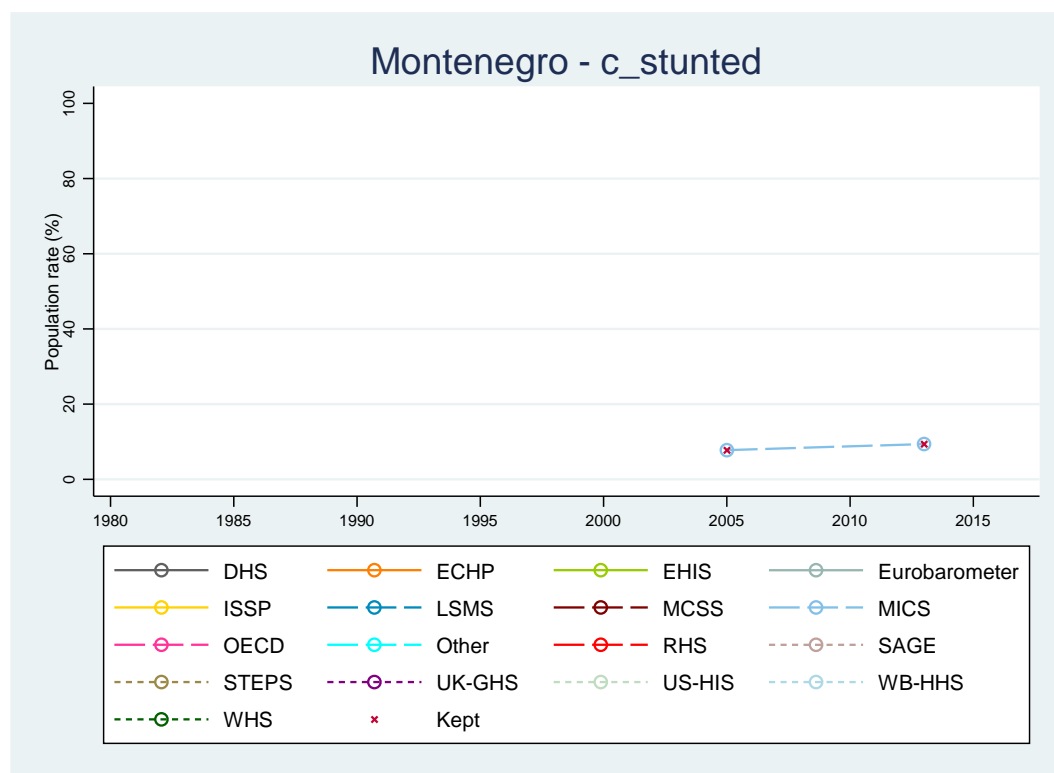
Note: see note to data table for explanation of legend.

Surveys for Mongolia

<i>Year</i>	<i>Coll.</i>	<i>Ref ID.</i>	<i>Recall period</i>	<i>N</i>	<i>Kept</i>	<i>Pop</i>
2000	MICS	MNG_2000_MICS_v01_M	.	5899	1	30.39
2005	MICS	MNG_2005_MICS_v01_M	.	3337	1	27.15
2010	MICS	MNG_2010_MICS_v01_M	.	3690	1	15.29
2013	MICS	MNG_2013_MICS_v01_M	.	5739	1	10.81

Note: A note.

Montenegro

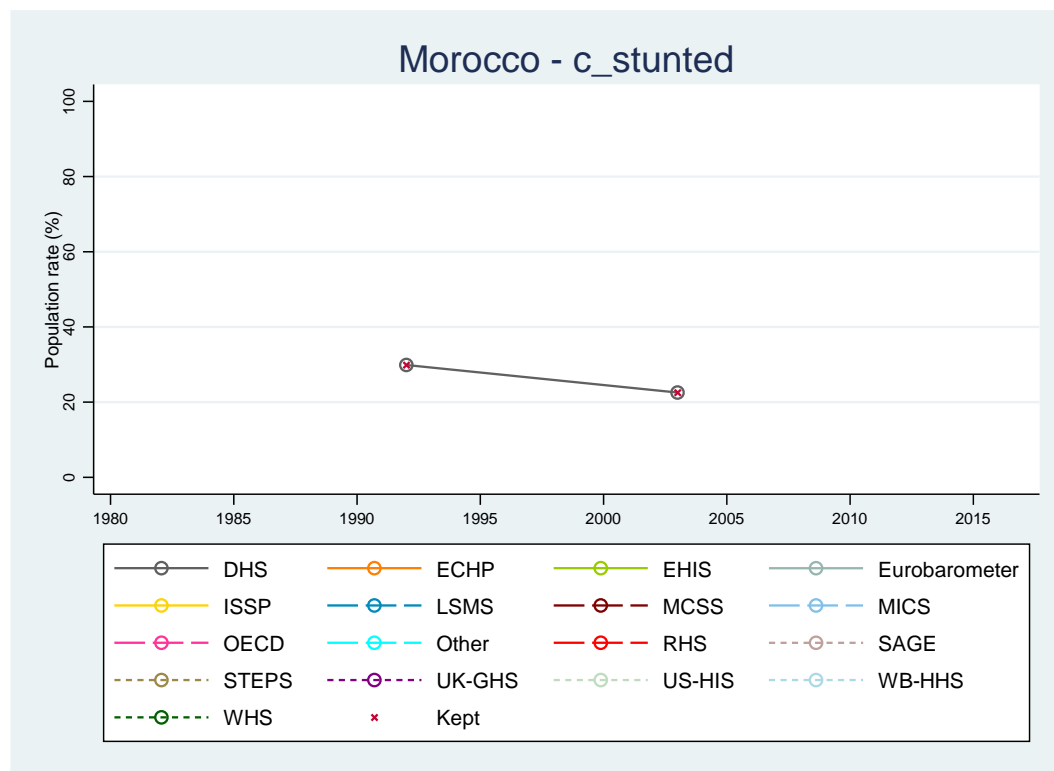


Note: see note to data table for explanation of legend.

Surveys for Montenegro

Year	Coll.	Ref ID.	Recall period	N	Kept	Pop
2005	MICS	MNE_2005_MICS_v01_M	.	859	1	7.77
2013	MICS	MNE_2013_MICS_v01_M	.	1366	1	9.39

Note: A note.

Morocco

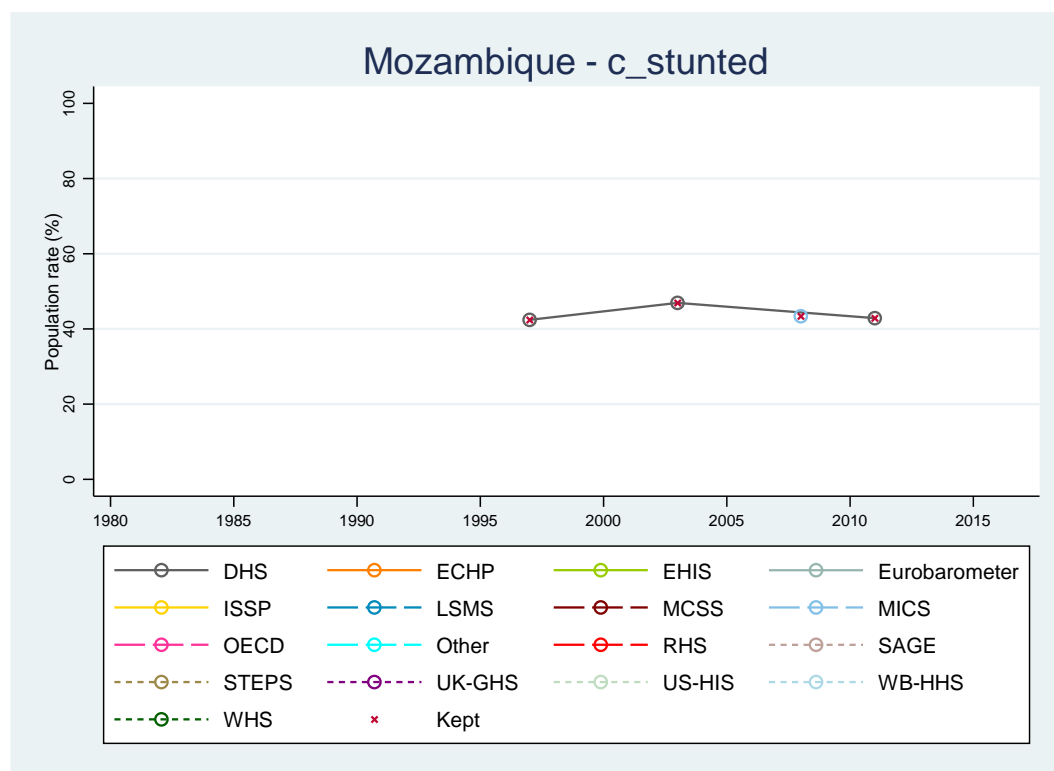
Note: see note to data table for explanation of legend.

Surveys for Morocco

<i>Year</i>	<i>Coll.</i>	<i>Ref ID.</i>	<i>Recall period</i>	<i>N</i>	<i>Kept</i>	<i>Pop</i>
1992	DHS	MAR_1992_DHS_v01_M	.	4534	1	29.89
2003	DHS	MAR_2003_DHS_v01_M	.	5367	1	22.56

Note: A note.

Mozambique



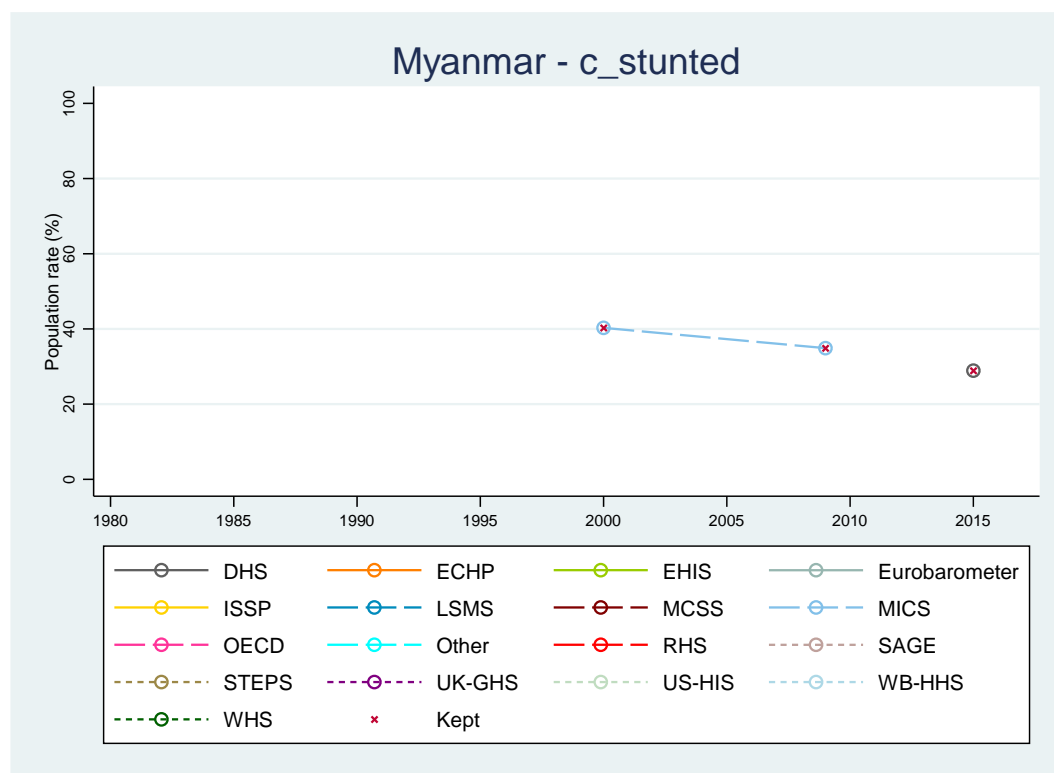
Note: see note to data table for explanation of legend.

Surveys for Mozambique

<i>Year</i>	<i>Coll.</i>	<i>Ref ID.</i>	<i>Recall period</i>	<i>N</i>	<i>Kept</i>	<i>Pop</i>
1997	DHS	MOZ_1997_DHS_v01_M	.	3096	1	42.41
2003	DHS	MOZ_2003_DHS_v01_M	.	8041	1	46.94
2008	MICS	MOZ_2008_MICS_v01_M	.	10670	1	43.39
2011	DHS	MOZ_2011_DHS_v01_M	.	9260	1	42.88

Note: A note.

Myanmar



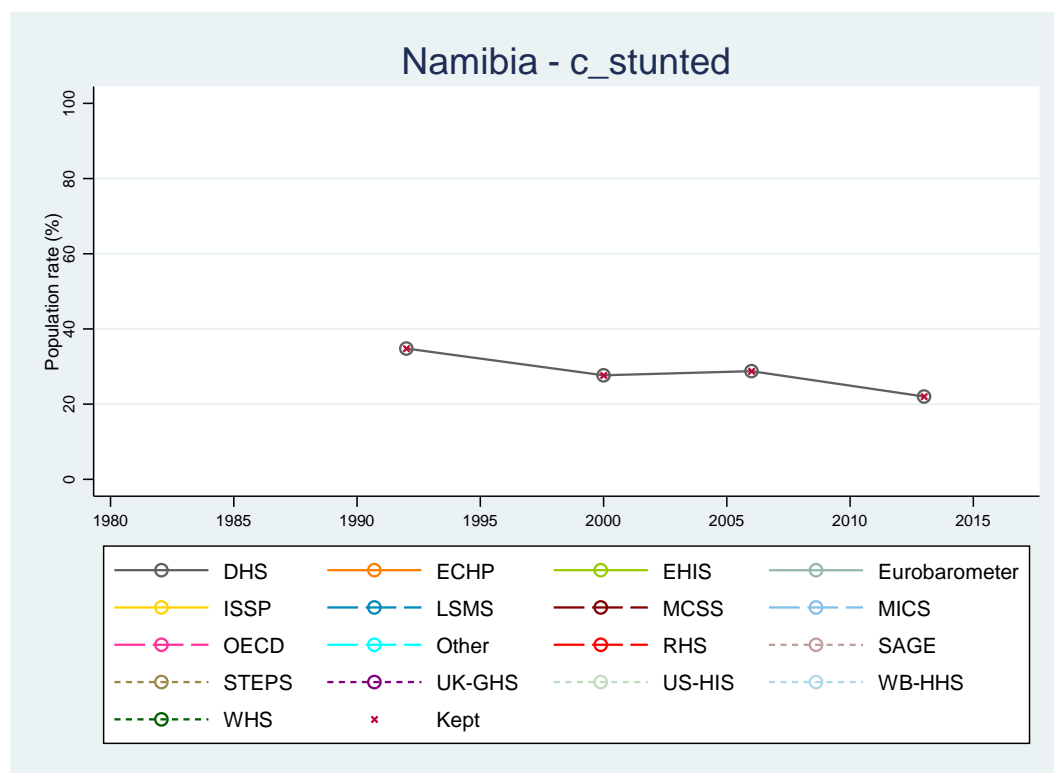
Note: see note to data table for explanation of legend.

Surveys for Myanmar

Year	Coll.	Ref ID.	Recall period	N	Kept	Pop
2000	MICS	MMR_2000_MICS_v01_M	.	8293	1	40.29
2009	MICS	MMR_2009_MICS_v01_M	.	15361	1	34.89
2015	DHS	MMR_2015_DHS_v01_M	.	4196	1	28.91

Note: A note.

Namibia



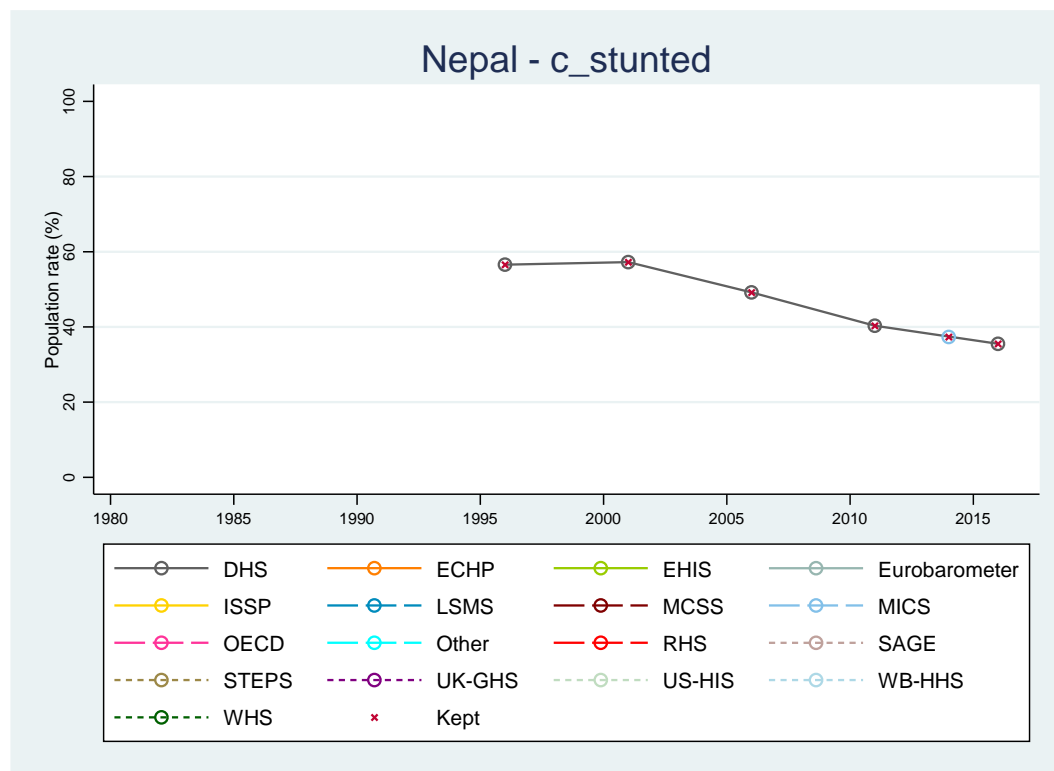
Note: see note to data table for explanation of legend.

Surveys for Namibia

Year	Coll.	Ref ID.	Recall period	N	Kept	Pop
1992	DHS	NAM_1992_DHS_v01_M	.	2503	1	34.79
2000	DHS	NAM_2000_DHS_v01_M	.	2914	1	27.67
2006	DHS	NAM_2006_DHS_v01_M	.	3683	1	28.78
2013	DHS	NAM_2013_DHS_v01_M	.	1553	1	22.03

Note: A note.

Nepal



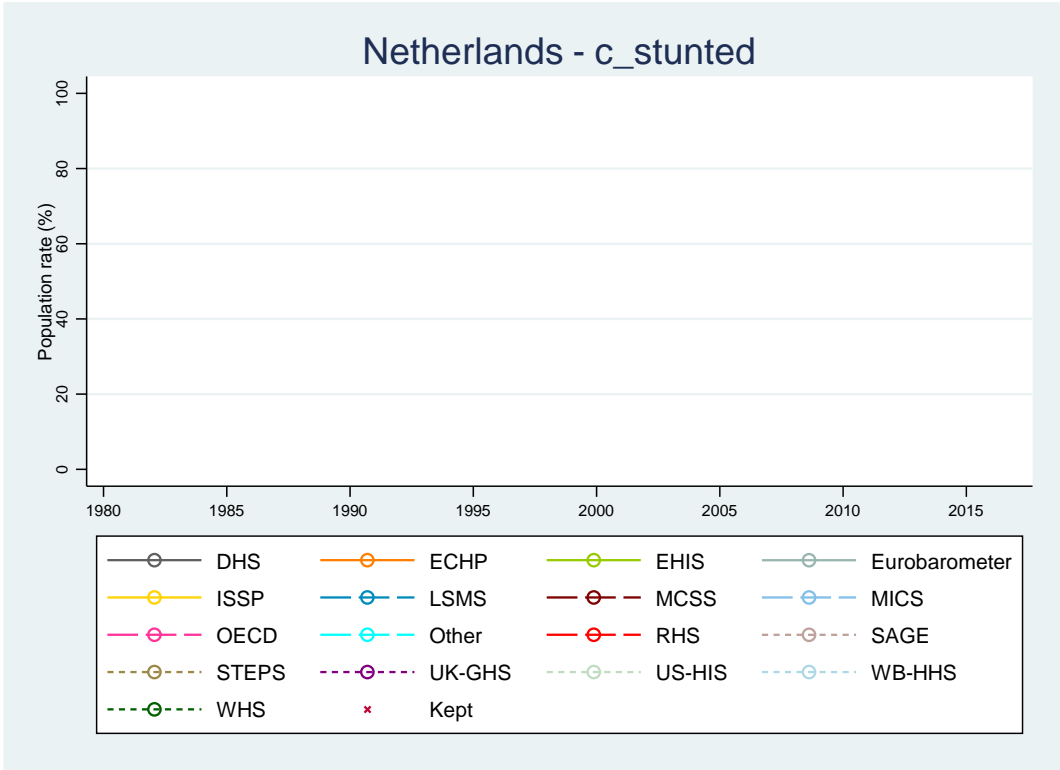
Note: see note to data table for explanation of legend.

Surveys for Nepal

Year	Coll.	Ref ID.	Recall period	N	Kept	Pop
1996	DHS	NPL_1996_DHS_v01_M	.	3734	1	56.57
2001	DHS	NPL_2001_DHS_v01_M	.	6185	1	57.24
2006	DHS	NPL_2006_DHS_v01_M	.	5216	1	49.19
2011	DHS	NPL_2011_DHS_v01_M	.	2330	1	40.33
2014	MICS	NPL_2014_MICS_v01_M	.	5138	1	37.35
2016	DHS	NPL_2016_DHS_v01_M	.	2340	1	35.52

Note: A note.

Netherlands



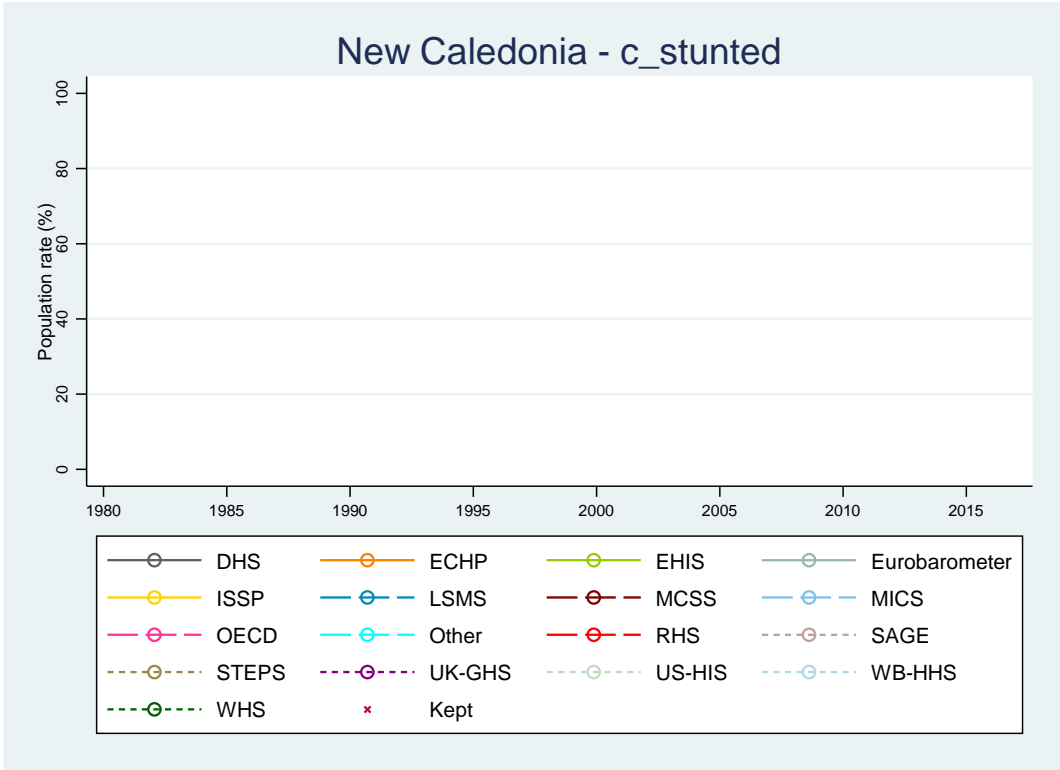
Note: see note to data table for explanation of legend.

Surveys for Netherlands

Year	Coll.	Ref ID.	Recall period	N	Kept	Pop
------	-------	---------	---------------	---	------	-----

Note: A note.

New Caledonia



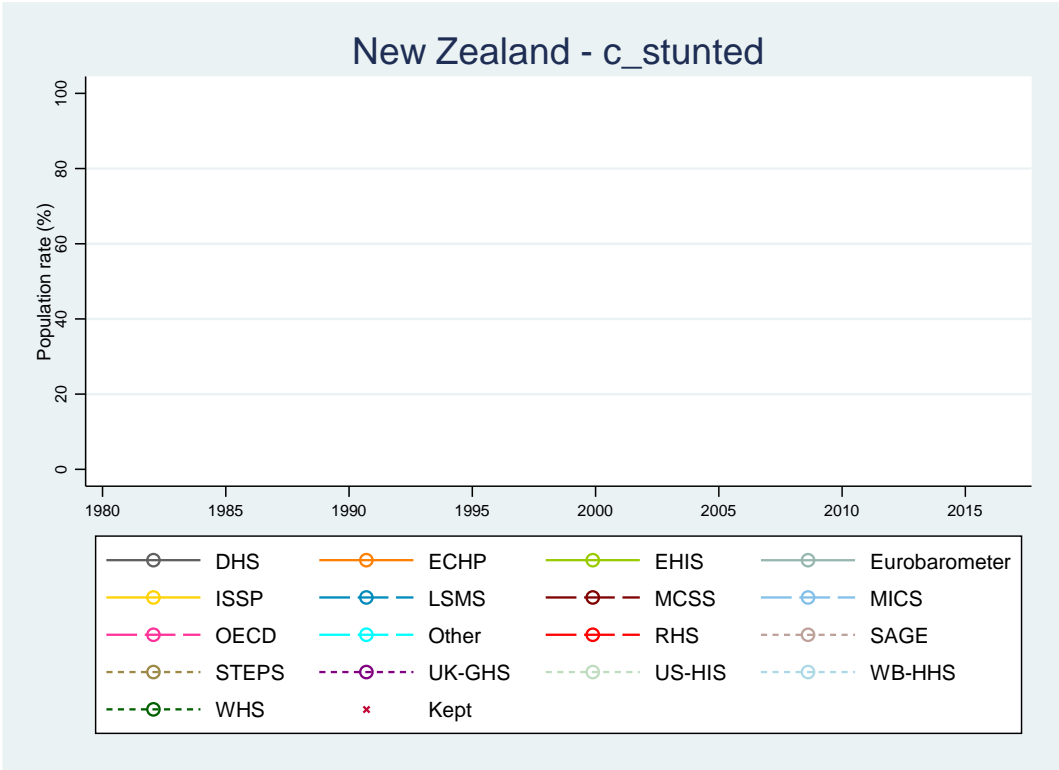
Note: see note to data table for explanation of legend.

Surveys for New Caledonia

Year	Coll.	Ref ID.	Recall period	N	Kept	Pop
------	-------	---------	---------------	---	------	-----

Note: A note.

New Zealand



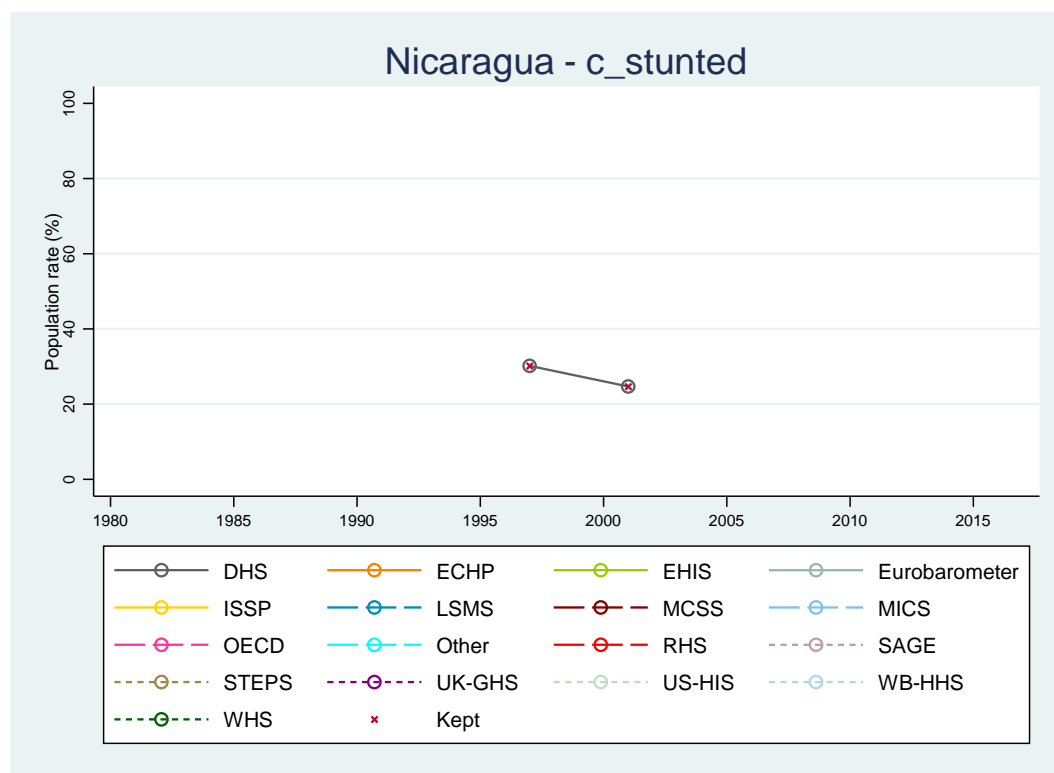
Note: see note to data table for explanation of legend.

Surveys for New Zealand

Year	Coll.	Ref ID.	Recall period	N	Kept	Pop
------	-------	---------	---------------	---	------	-----

Note: A note.

Nicaragua



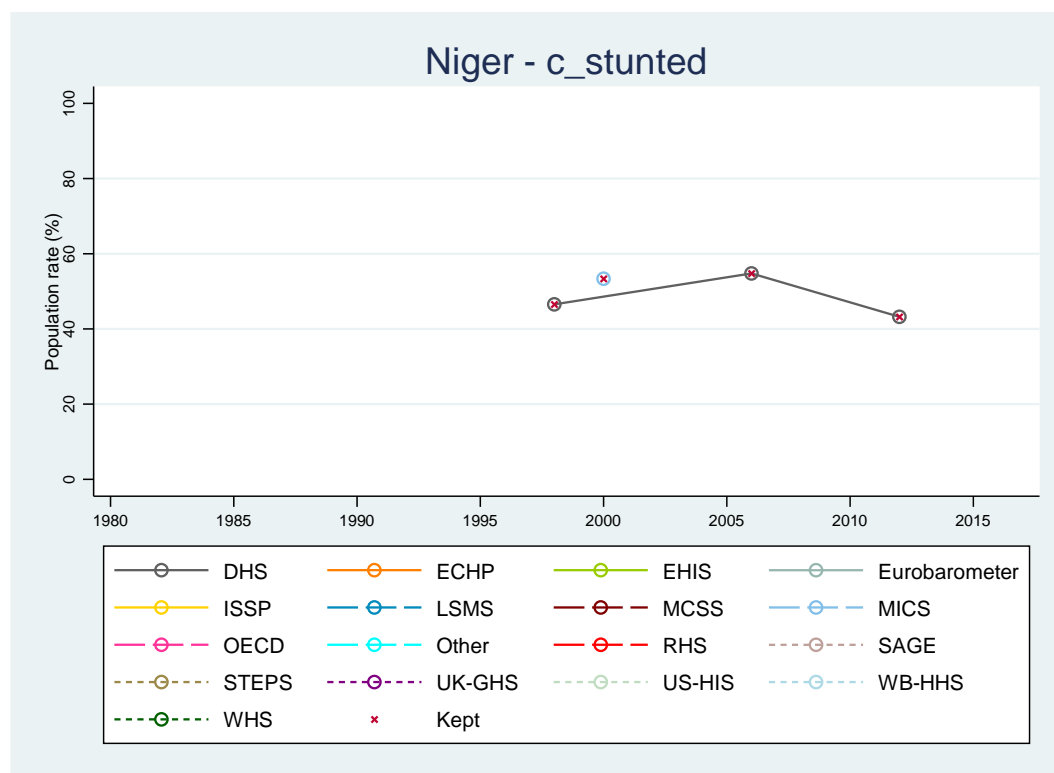
Note: see note to data table for explanation of legend.

Surveys for Nicaragua

Year	Coll.	Ref ID.	Recall period	N	Kept	Pop
1997	DHS	NIC_1997_DHS_v01_M	.	6837	1	30.18
2001	DHS	NIC_2001_DHS_v01_M	.	5863	1	24.70

Note: A note.

Niger



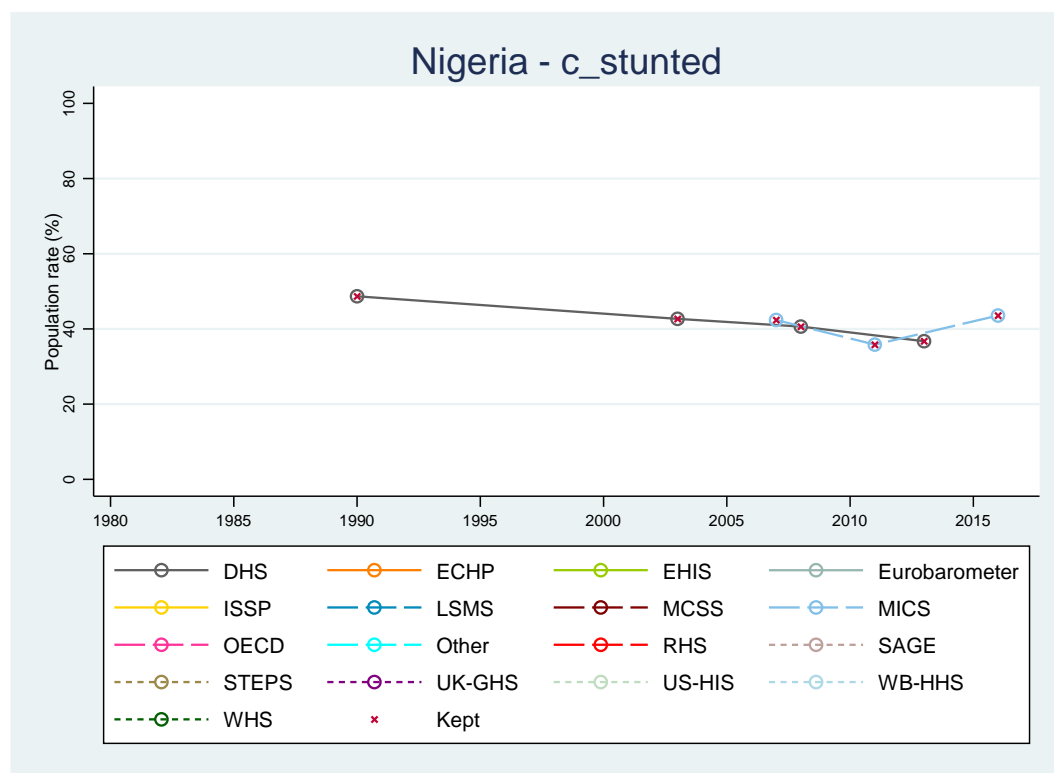
Note: see note to data table for explanation of legend.

Surveys for Niger

<i>Year</i>	<i>Coll.</i>	<i>Ref ID.</i>	<i>Recall period</i>	<i>N</i>	<i>Kept</i>	<i>Pop</i>
1998	DHS	NER_1998_DHS_v01_M	.	3880	1	46.55
2000	MICS	NER_2000_MICS_v01_M	.	4814	1	53.36
2006	DHS	NER_2006_DHS_v01_M	.	3695	1	54.77
2012	DHS	NER_2012_DHS_v01_M	.	4763	1	43.24

Note: A note.

Nigeria



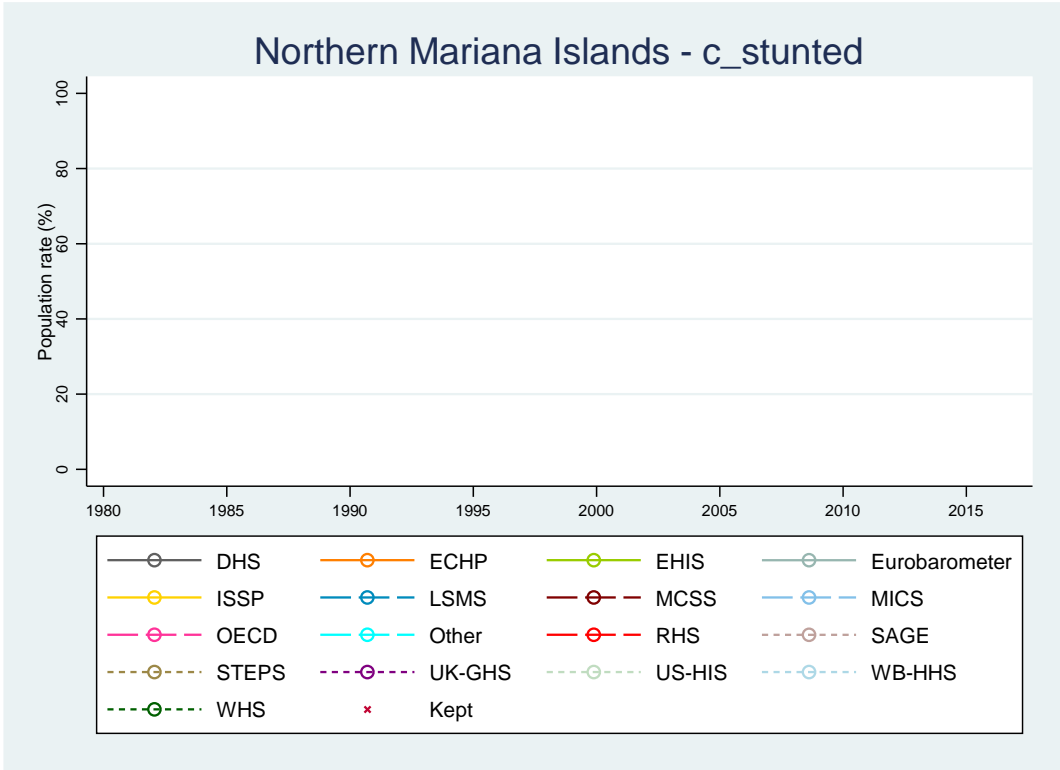
Note: see note to data table for explanation of legend.

Surveys for Nigeria

Year	Coll.	Ref ID.	Recall period	N	Kept	Pop
1990	DHS	NGA_1990_DHS_v01_M	.	5496	1	48.69
2003	DHS	NGA_2003_DHS_v01_M	.	4278	1	42.69
2007	MICS	NGA_2007_MICS_v01_M	.	15580	1	42.39
2008	DHS	NGA_2008_DHS_v01_M	.	18997	1	40.63
2011	MICS	NGA_2011_MICS_v01_M	.	23978	1	35.83
2013	DHS	NGA_2013_DHS_v01_M	.	24488	1	36.75
2016	MICS	NGA_2016_MICS_v01_M	.	27357	1	43.57

Note: A note.

Northern Mariana Islands



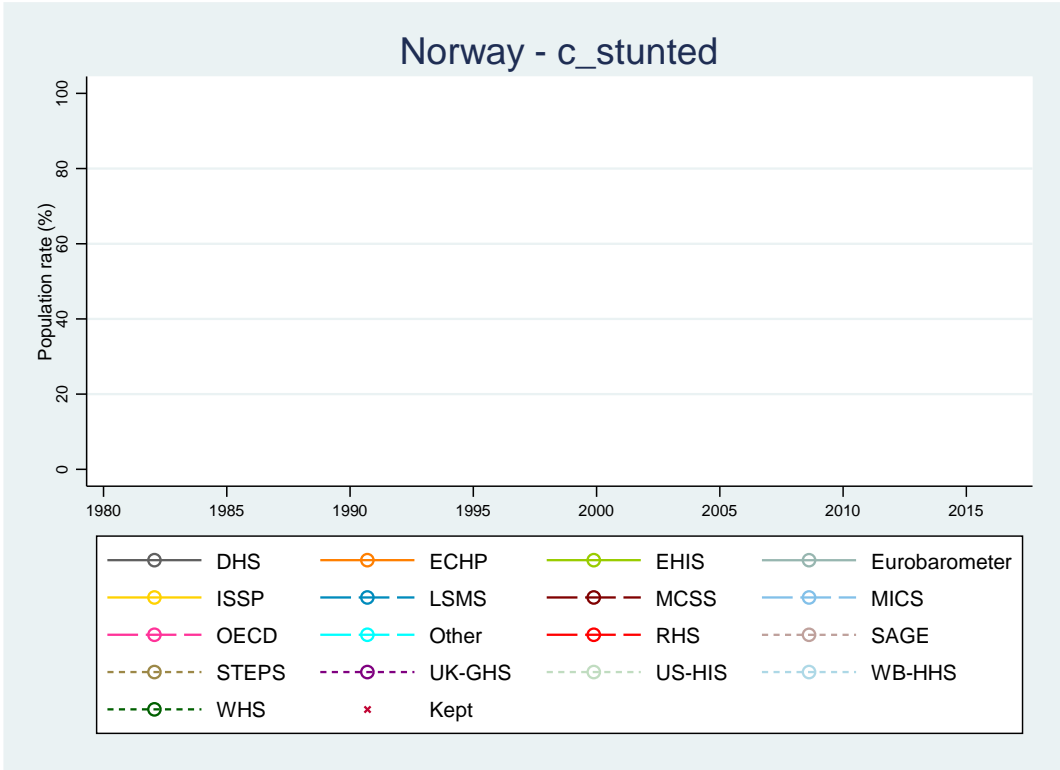
Note: see note to data table for explanation of legend.

Surveys for Northern Mariana Islands

Year	Coll.	Ref ID.	Recall period	N	Kept	Pop
------	-------	---------	---------------	---	------	-----

Note: A note.

Norway

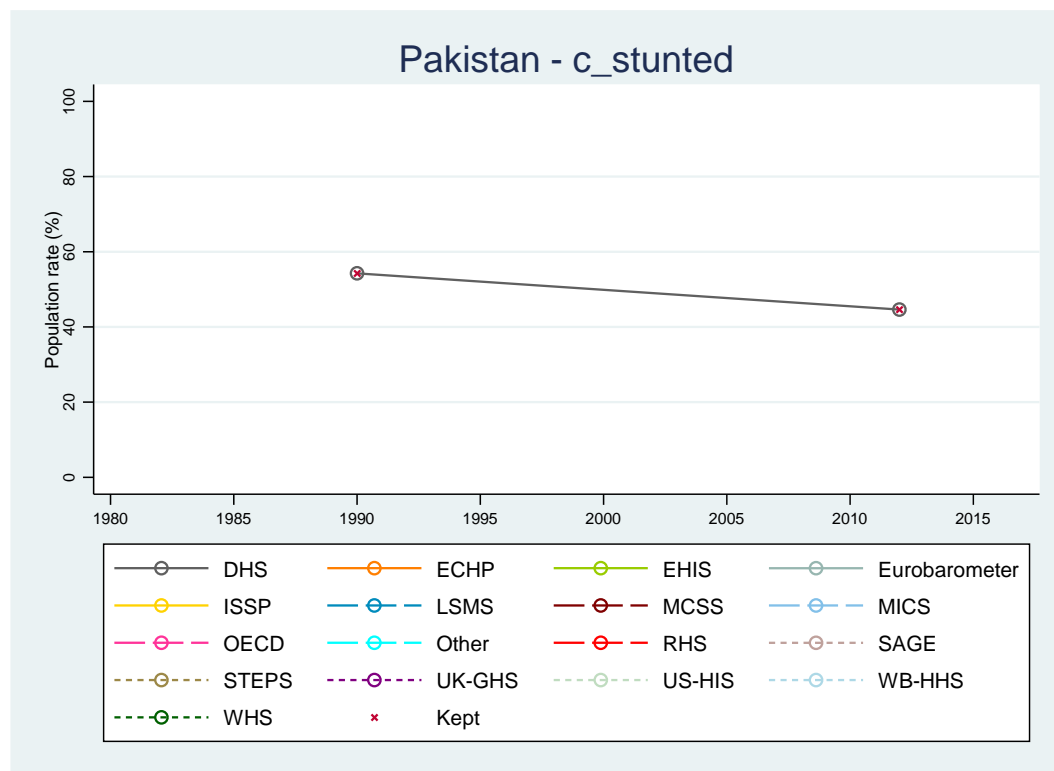


Note: see note to data table for explanation of legend.

Surveys for Norway

Year	Coll.	Ref ID.	Recall period	N	Kept	Pop
------	-------	---------	---------------	---	------	-----

Note: A note.

Pakistan

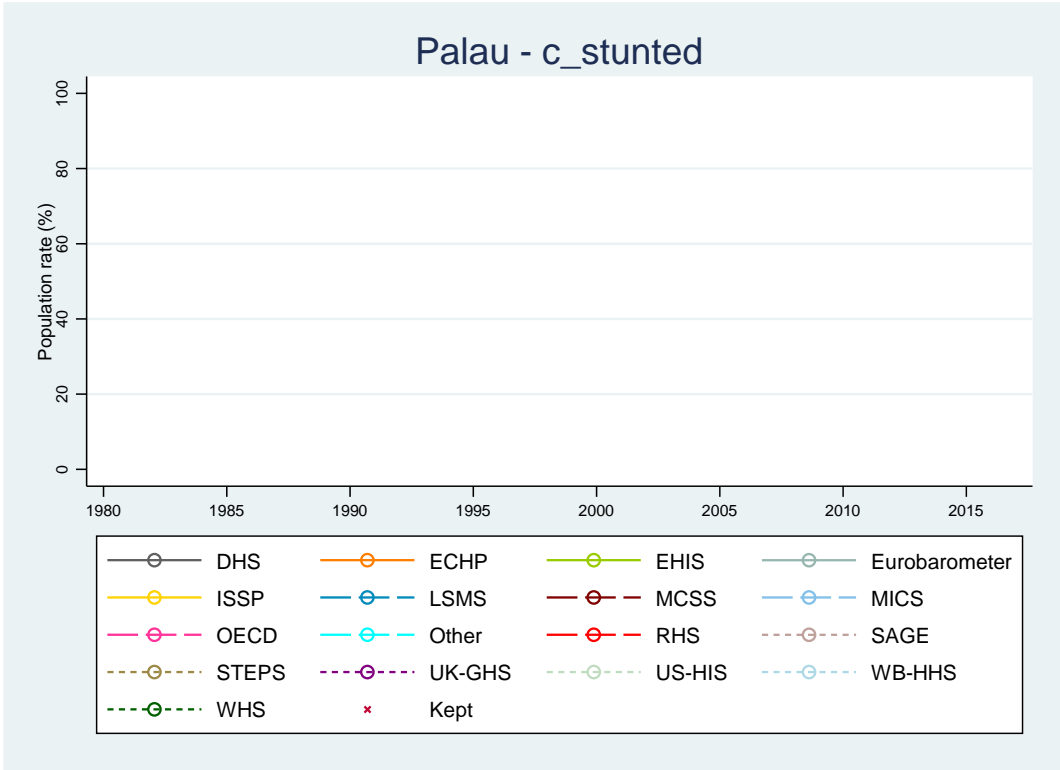
Note: see note to data table for explanation of legend.

Surveys for Pakistan

<i>Year</i>	<i>Coll.</i>	<i>Ref ID.</i>	<i>Recall period</i>	<i>N</i>	<i>Kept</i>	<i>Pop</i>
1990	DHS	PAK_1990_DHS_v01_M	.	4043	1	54.27
2012	DHS	PAK_2012_DHS_v01_M	.	3071	1	44.63

Note: A note.

Palau



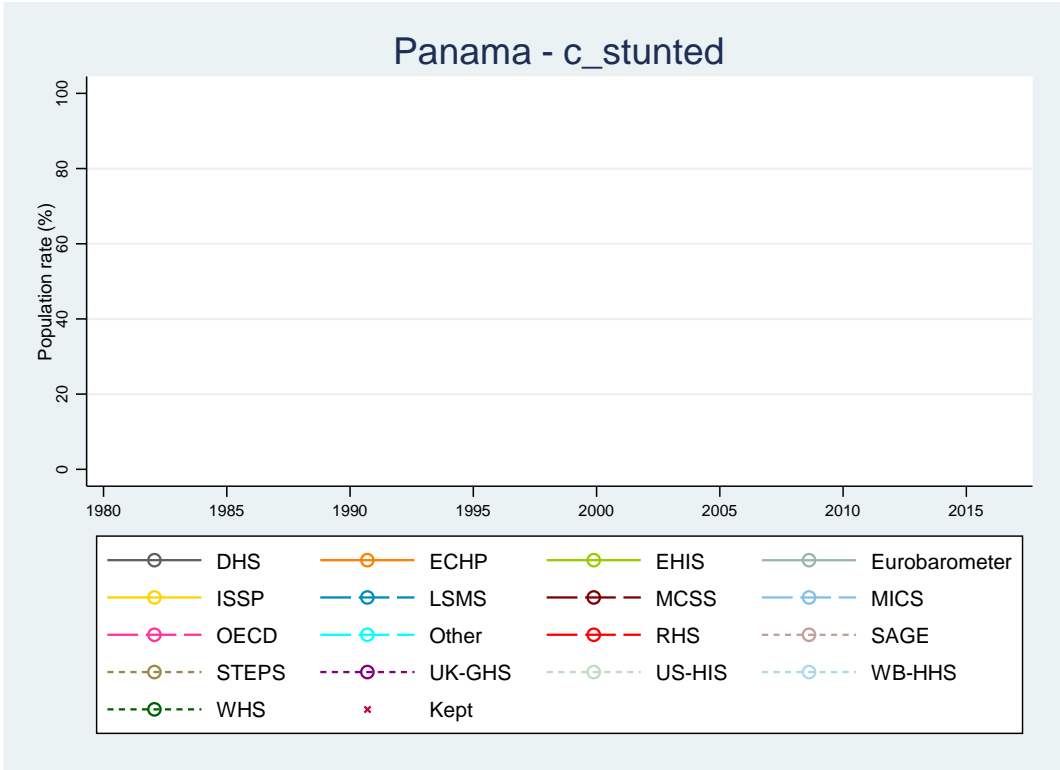
Note: see note to data table for explanation of legend.

Surveys for Palau

Year	Coll.	Ref ID.	Recall period	N	Kept	Pop
------	-------	---------	---------------	---	------	-----

Note: A note.

Panama



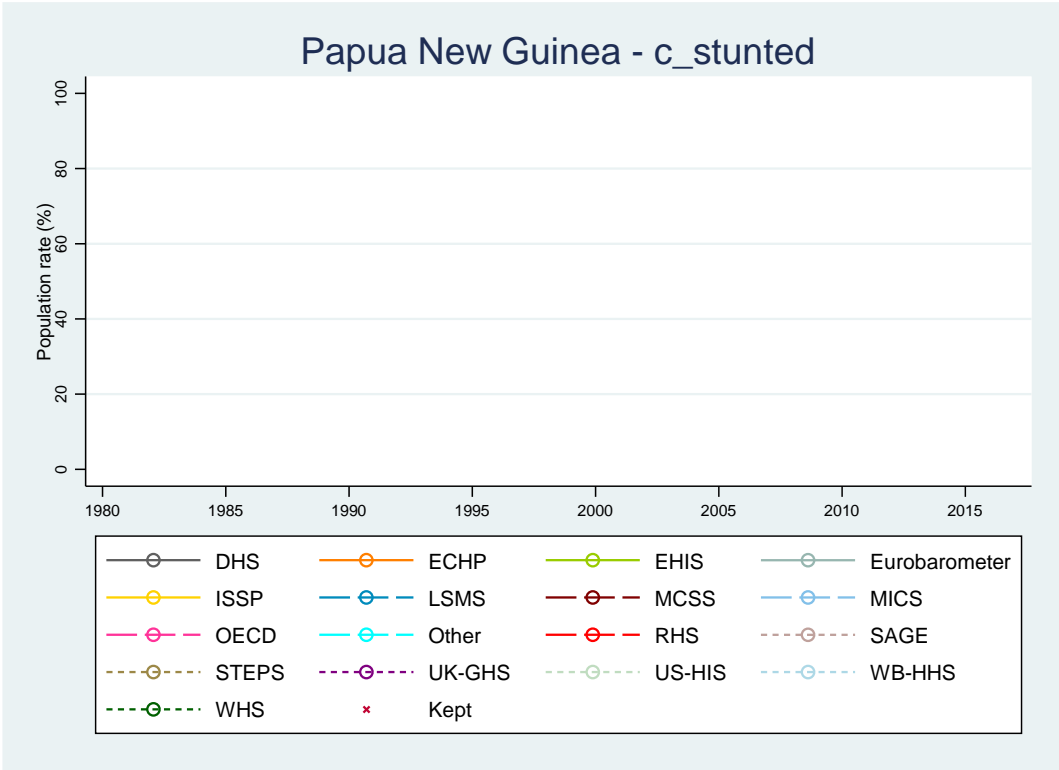
Note: see note to data table for explanation of legend.

Surveys for Panama

Year	Coll.	Ref ID.	Recall period	N	Kept	Pop
------	-------	---------	---------------	---	------	-----

Note: A note.

Papua New Guinea



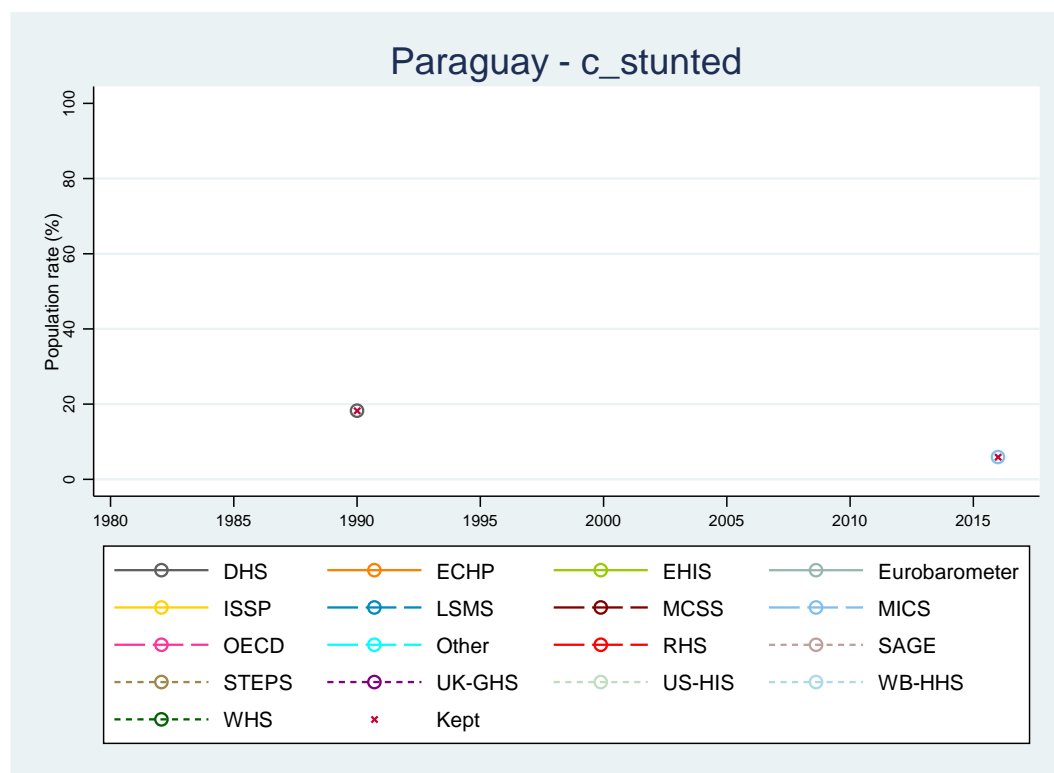
Note: see note to data table for explanation of legend.

Surveys for Papua New Guinea

Year	Coll.	Ref ID.	Recall period	N	Kept	Pop
------	-------	---------	---------------	---	------	-----

Note: A note.

Paraguay



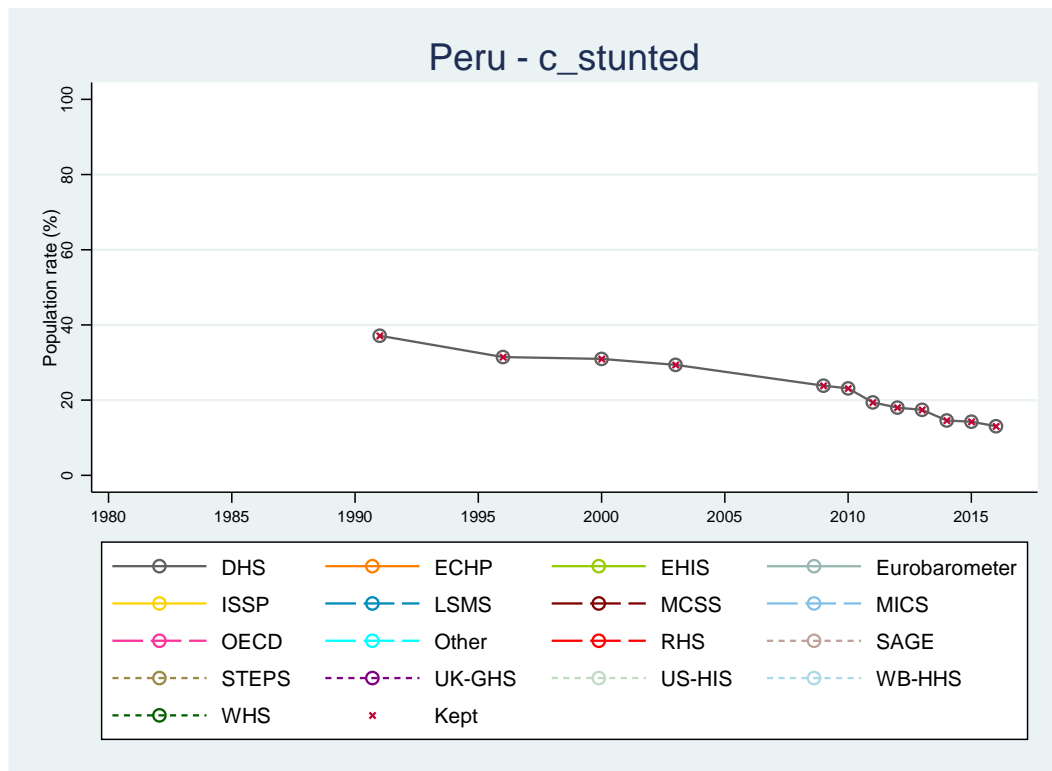
Note: see note to data table for explanation of legend.

Surveys for Paraguay

Year	Coll.	Ref ID.	Recall period	N	Kept	Pop
1990	DHS	PRY_1990_DHS_v01_M	.	3623	1	18.25
2016	MICS	PRY_2016_MICS_v01_M	.	4417	1	5.94

Note: A note.

Peru



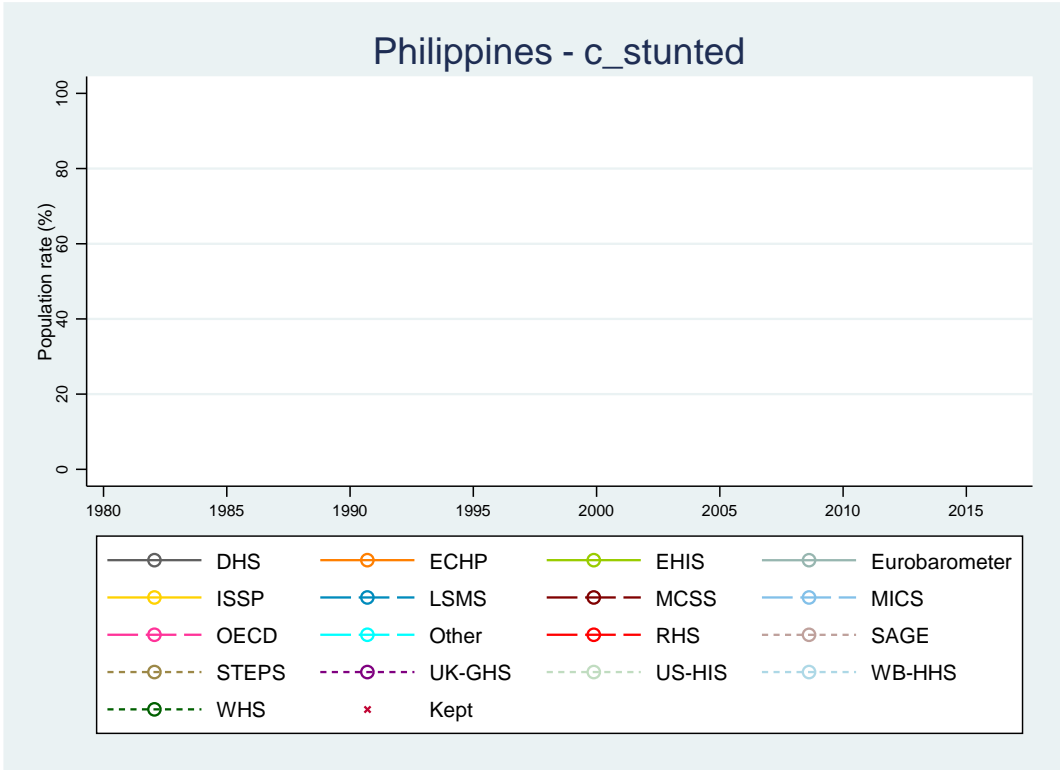
Note: see note to data table for explanation of legend.

Surveys for Peru

Year	Coll.	Ref ID.	Recall period	N	Kept	Pop
1991	DHS	PER_1991_DHS_v01_M	.	7704	1	37.13
1996	DHS	PER_1996_DHS_v01_M	.	14877	1	31.46
2000	DHS	PER_2000_DHS_v01_M	.	11587	1	30.96
2003	DHS	PER_2003_DHS_v01_M	.	2303	1	29.38
2009	DHS	PER_2009_DHS_v01_M	.	9352	1	23.84
2010	DHS	PER_2010_DHS_v01_M	.	8746	1	23.13
2011	DHS	PER_2011_DHS_v01_M	.	8707	1	19.40
2012	DHS	PER_2012_DHS_v01_M	.	9188	1	18.02
2013	DHS	PER_2013_DHS_v01_M	.	8551	1	17.43
2014	DHS	PER_2014_DHS_v01_M	.	9160	1	14.59
2015	DHS	PER_2015_DHS_v01_M	.	23085	1	14.28
2016	DHS	PER_2016_DHS_v01_M	.	20439	1	13.07

Note: A note.

Philippines



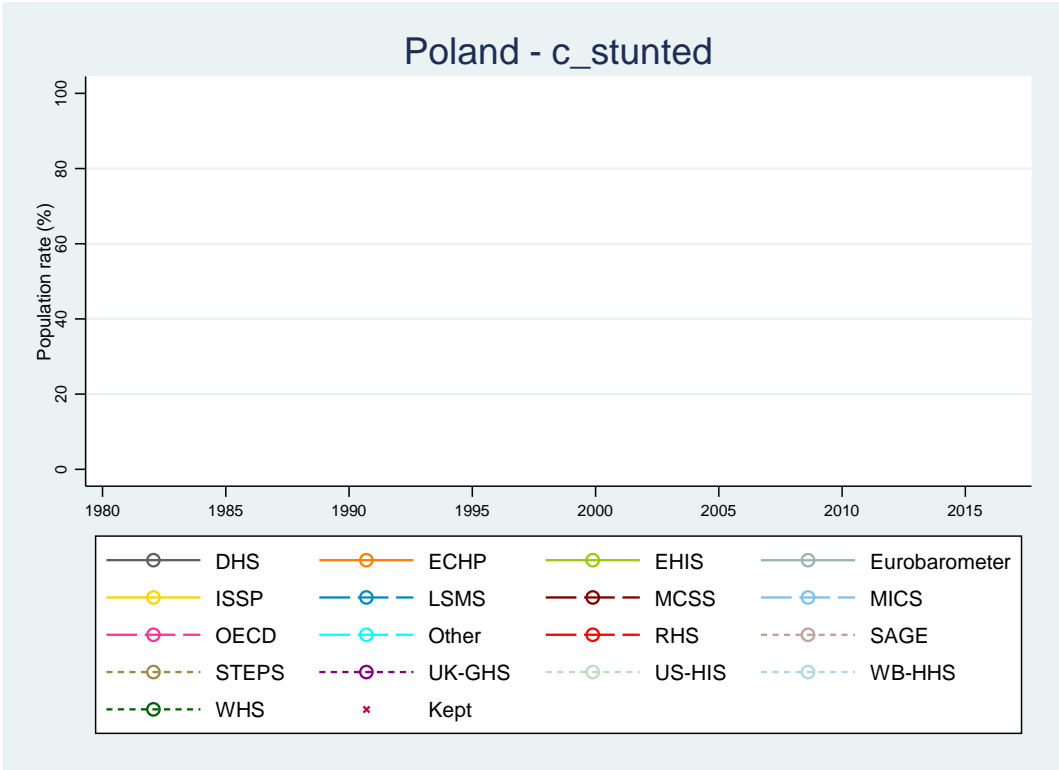
Note: see note to data table for explanation of legend.

Surveys for Philippines

Year	Coll.	Ref ID.	Recall period	N	Kept	Pop
------	-------	---------	---------------	---	------	-----

Note: A note.

Poland



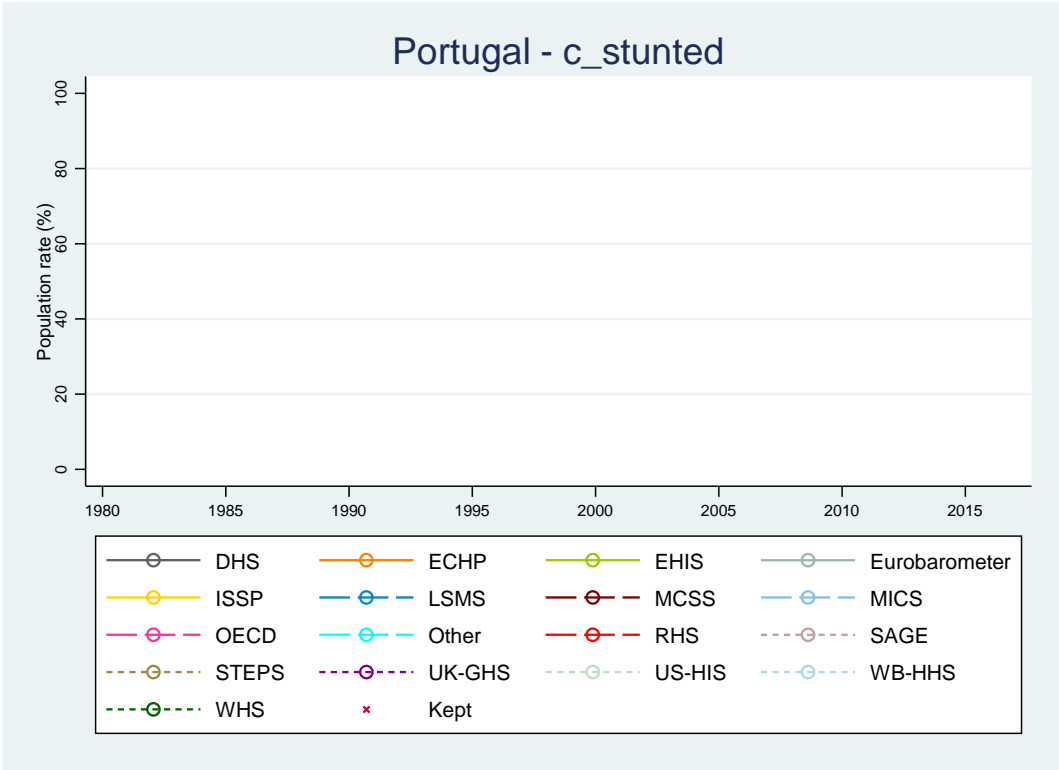
Note: see note to data table for explanation of legend.

Surveys for Poland

Year	Coll.	Ref ID.	Recall period	N	Kept	Pop
------	-------	---------	---------------	---	------	-----

Note: A note.

Portugal



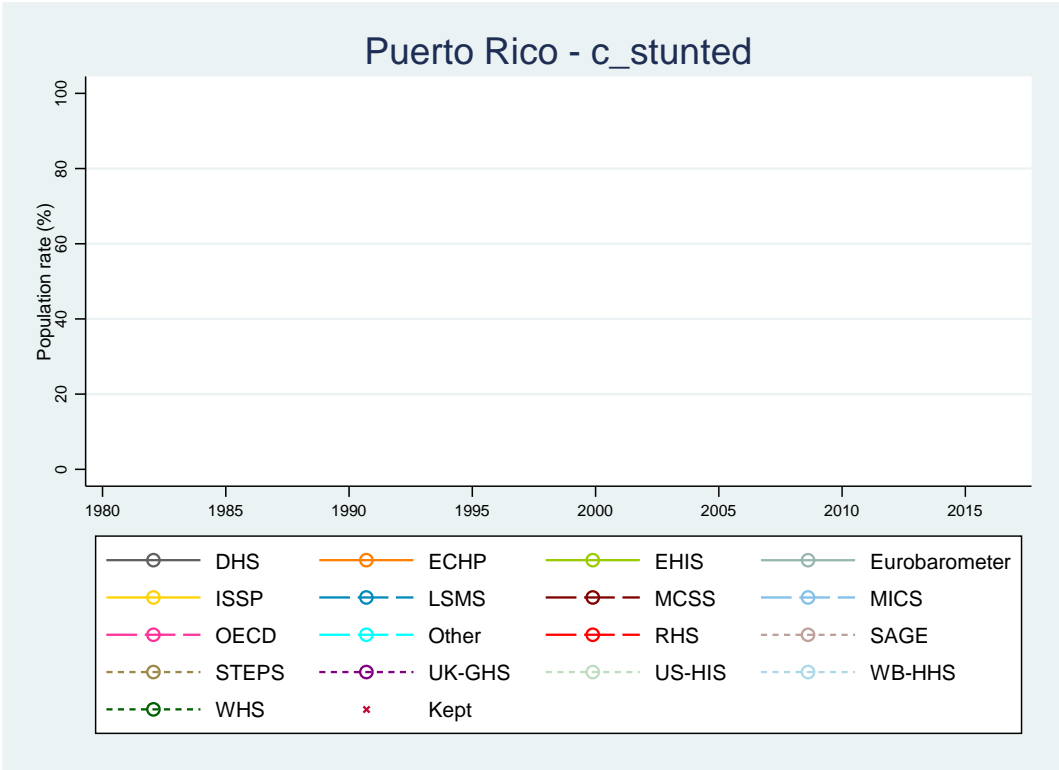
Note: see note to data table for explanation of legend.

Surveys for Portugal

Year	Coll.	Ref ID.	Recall period	N	Kept	Pop
------	-------	---------	---------------	---	------	-----

Note: A note.

Puerto Rico



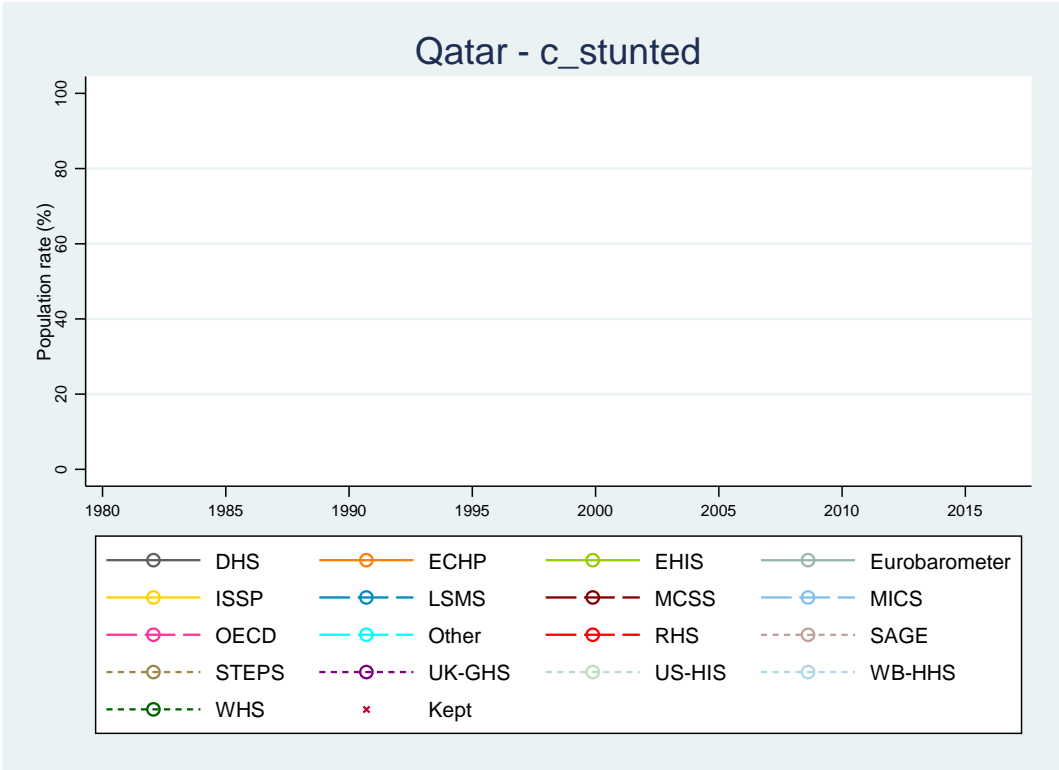
Note: see note to data table for explanation of legend.

Surveys for Puerto Rico

Year	Coll.	Ref ID.	Recall	period	N	Kept	Pop
------	-------	---------	--------	--------	---	------	-----

Note: A note.

Qatar



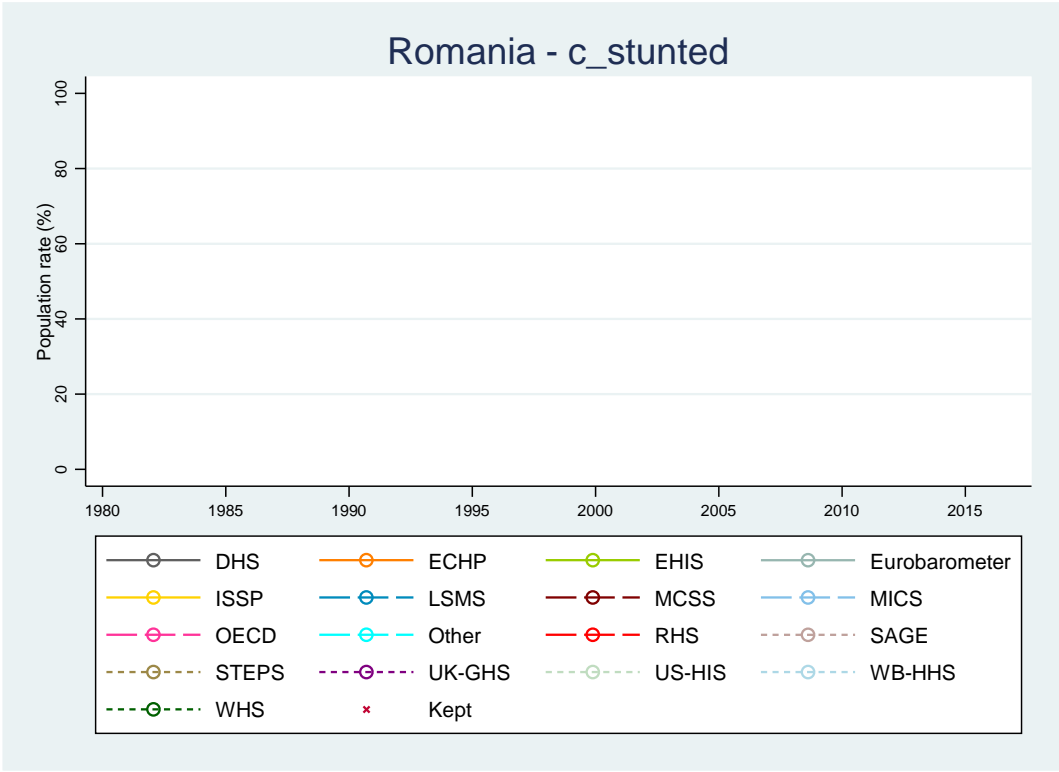
Note: see note to data table for explanation of legend.

Surveys for Qatar

Year	Coll.	Ref ID.	Recall period	N	Kept	Pop
------	-------	---------	---------------	---	------	-----

Note: A note.

Romania

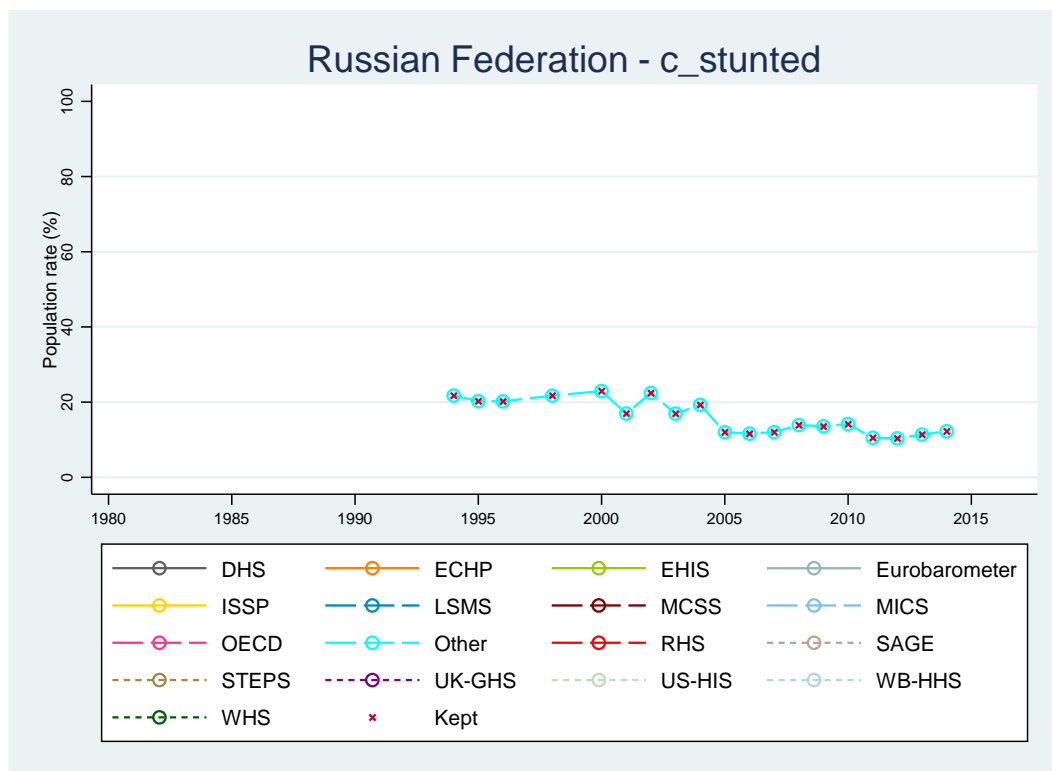


Note: see note to data table for explanation of legend.

Surveys for Romania

Year	Coll.	Ref ID.	Recall period	N	Kept	Pop
------	-------	---------	---------------	---	------	-----

Note: A note.

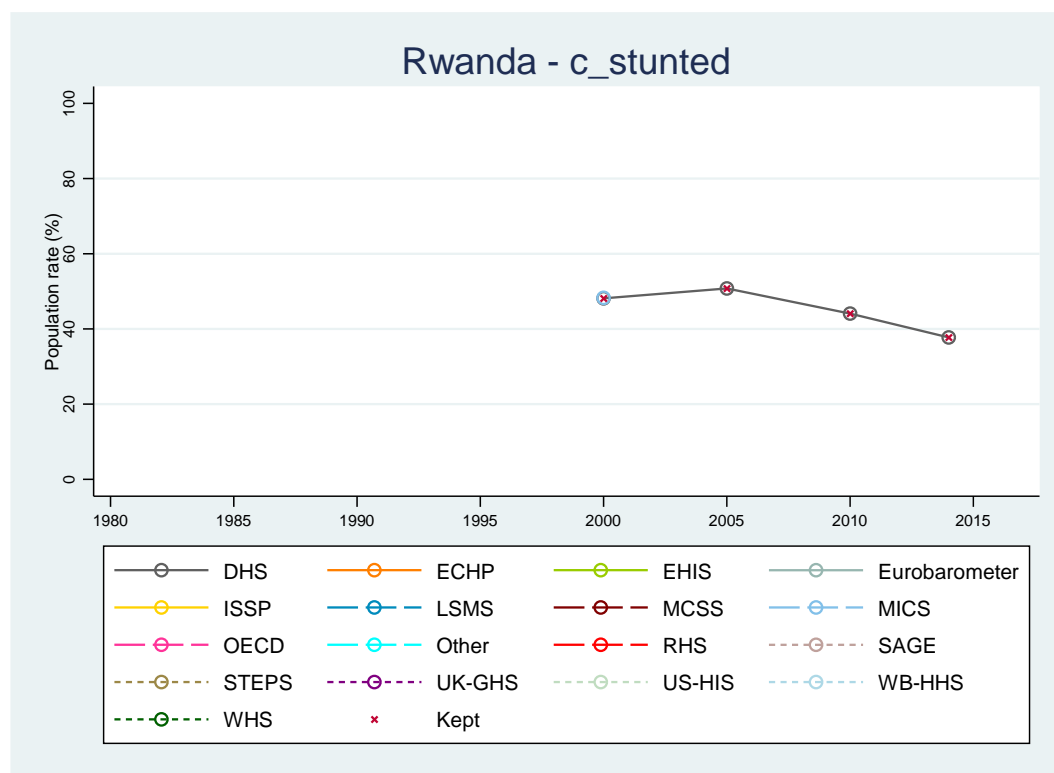
Russian Federation

Note: see note to data table for explanation of legend.

Surveys for Russian Federation

<i>Year</i>	<i>Coll.</i>	<i>Ref ID.</i>	<i>Recall period</i>	<i>N</i>	<i>Kept</i>	<i>Pop</i>
1994	Other	RUS_1994_RLMS_v01_M	.	554	1	21.76
1995	Other	RUS_1995_RLMS_v01_M	.	442	1	20.28
1996	Other	RUS_1996_RLMS_v01_M	.	390	1	20.22
1998	Other	RUS_1998_RLMS_v01_M	.	338	1	21.73
2000	Other	RUS_2000_RLMS_v01_M	.	272	1	22.97
2001	Other	RUS_2001_RLMS_v01_M	.	291	1	16.98
2002	Other	RUS_2002_RLMS_v01_M	.	290	1	22.43
2003	Other	RUS_2003_RLMS_v01_M	.	278	1	16.96
2004	Other	RUS_2004_RLMS_v01_M	.	316	1	19.28
2005	Other	RUS_2005_RLMS_v01_M	.	306	1	12.03
2006	Other	RUS_2006_RLMS_v01_M	.	403	1	11.63
2007	Other	RUS_2007_RLMS_v01_M	.	415	1	12.03
2008	Other	RUS_2008_RLMS_v01_M	.	397	1	13.93
2009	Other	RUS_2009_RLMS_v01_M	.	417	1	13.58
2010	Other	RUS_2010_RLMS_v01_M	.	901	1	14.17
2011	Other	RUS_2011_RLMS_v01_M	.	922	1	10.53
2012	Other	RUS_2012_RLMS_v01_M	.	923	1	10.37
2013	Other	RUS_2013_RLMS_v01_M	.	876	1	11.39
2014	Other	RUS_2014_RLMS_v01_M	.	676	1	12.25

Note: A note.

Rwanda

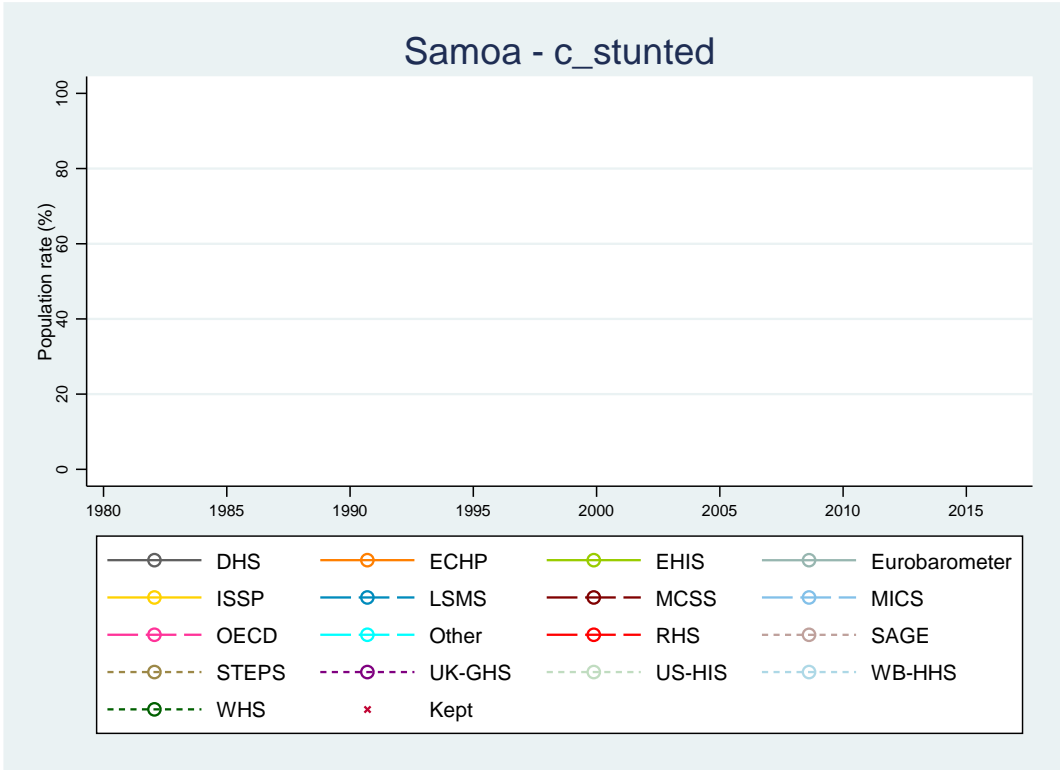
Note: see note to data table for explanation of legend.

Surveys for Rwanda

<i>Year</i>	<i>Coll.</i>	<i>Ref ID.</i>	<i>Recall period</i>	<i>N</i>	<i>Kept</i>	<i>Pop</i>
2000	MICS	RWA_2000_MICS_v01_M	.	2739	0	48.27
2000	DHS	RWA_2000_DHS_v01_M	.	6033	1	48.14
2005	DHS	RWA_2005_DHS_v01_M	.	3640	1	50.78
2010	DHS	RWA_2010_DHS_v01_M	.	4049	1	44.09
2014	DHS	RWA_2014_DHS_v01_M	.	3521	1	37.75

Note: A note.

Samoa



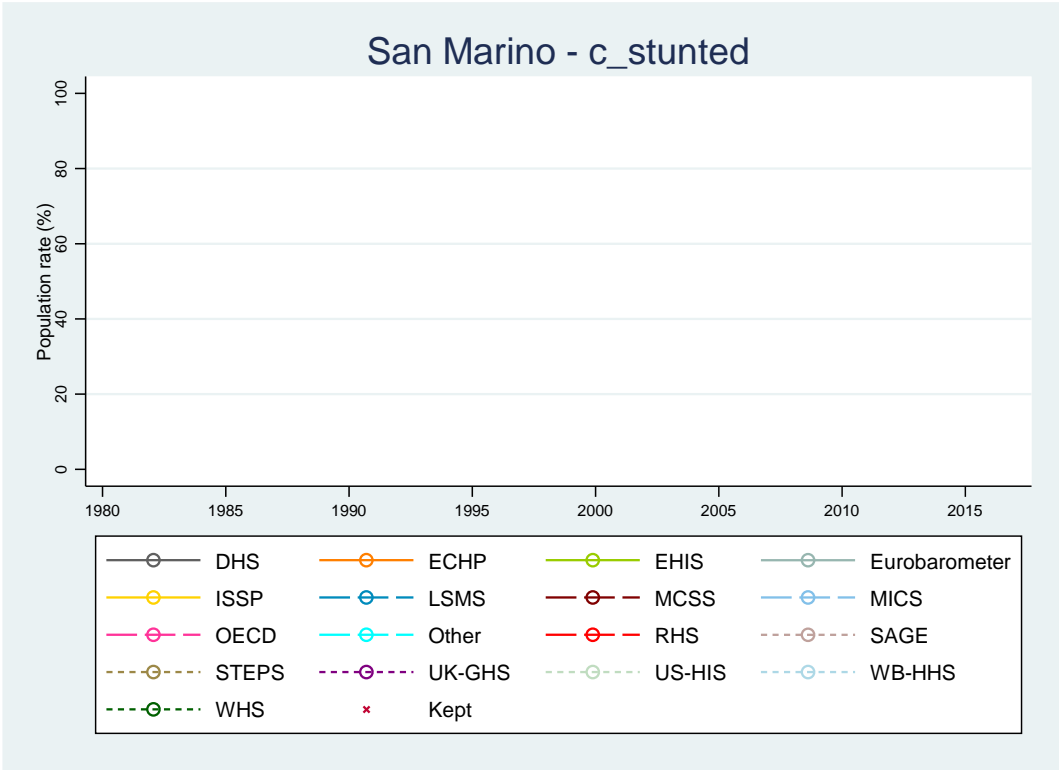
Note: see note to data table for explanation of legend.

Surveys for Samoa

Year	Coll.	Ref ID.	Recall period	N	Kept	Pop
------	-------	---------	---------------	---	------	-----

Note: A note.

San Marino



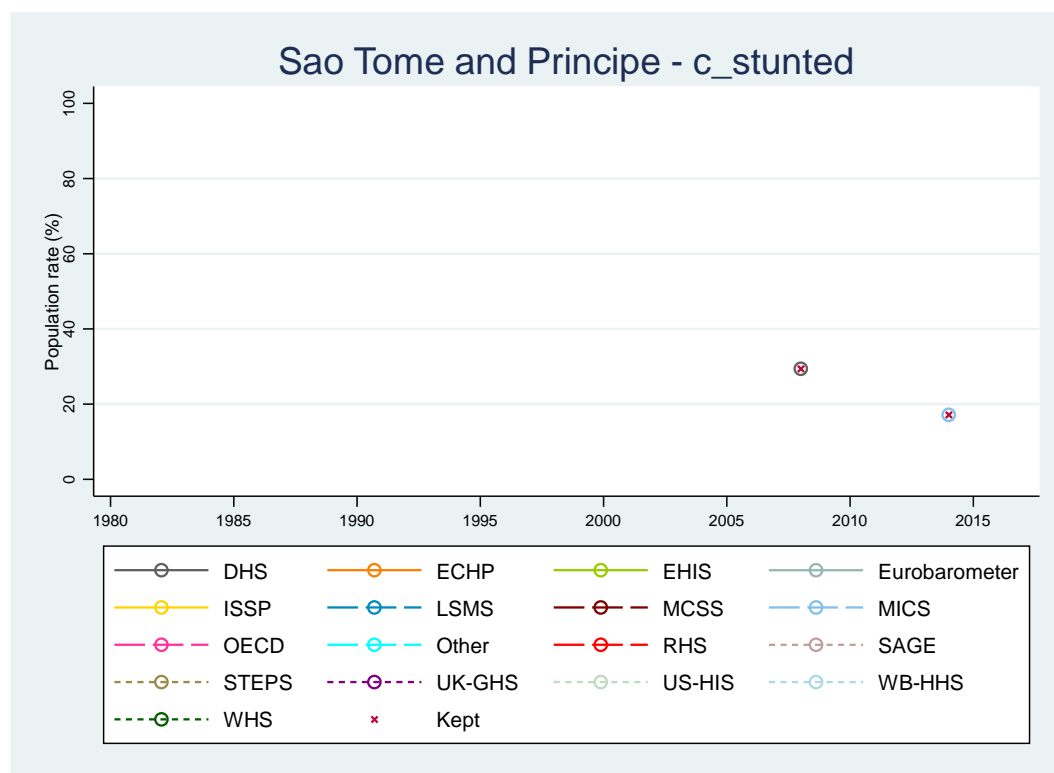
Note: see note to data table for explanation of legend.

Surveys for San Marino

Year	Coll.	Ref ID.	Recall period	N	Kept	Pop
------	-------	---------	---------------	---	------	-----

Note: A note.

Sao Tome and Principe



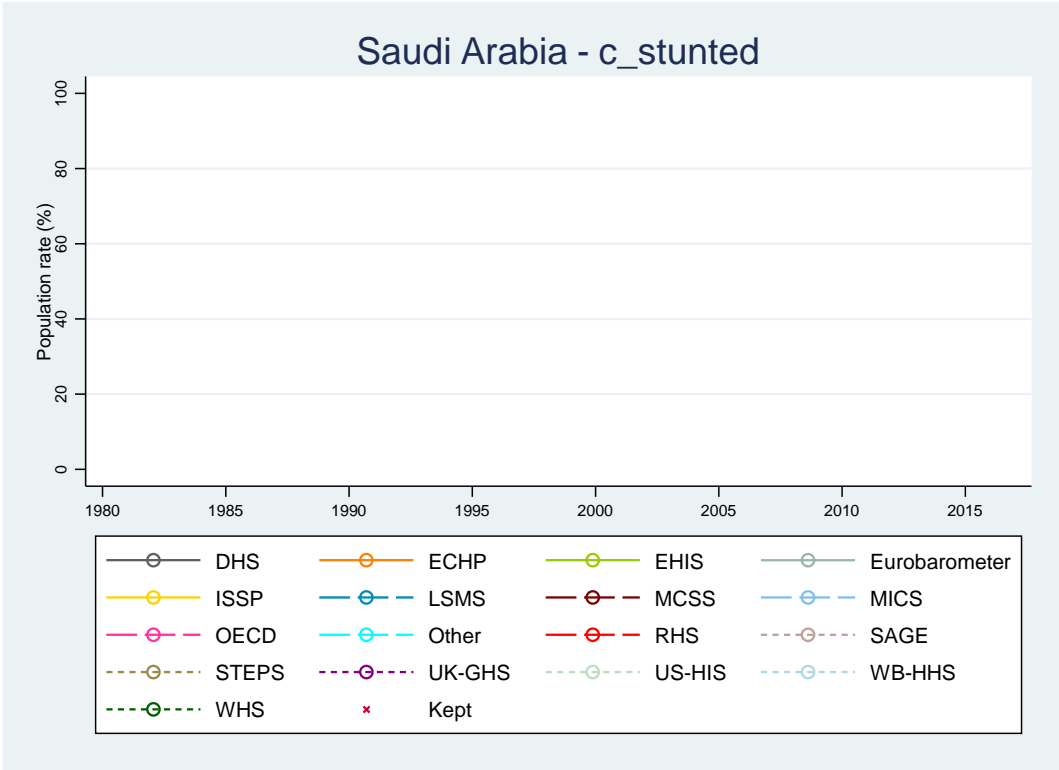
Note: see note to data table for explanation of legend.

Surveys for Sao Tome and Principe

Year	Coll.	Ref ID.	Recall period	N	Kept	Pop
2008	DHS	STP_2008_DHS_v01_M	.	1451	1	29.42
2014	MICS	STP_2014_MICS_v01_M	.	1942	1	17.17

Note: A note.

Saudi Arabia



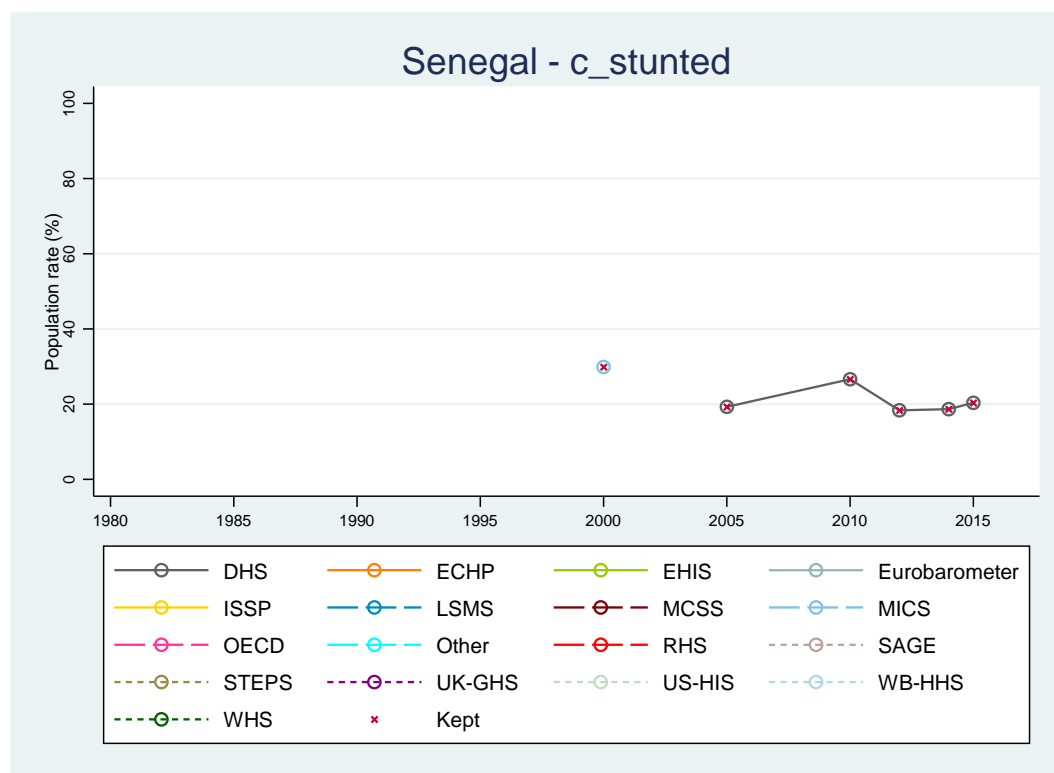
Note: see note to data table for explanation of legend.

Surveys for Saudi Arabia

Year	Coll.	Ref ID.	Recall period	N	Kept	Pop
------	-------	---------	---------------	---	------	-----

Note: A note.

Senegal



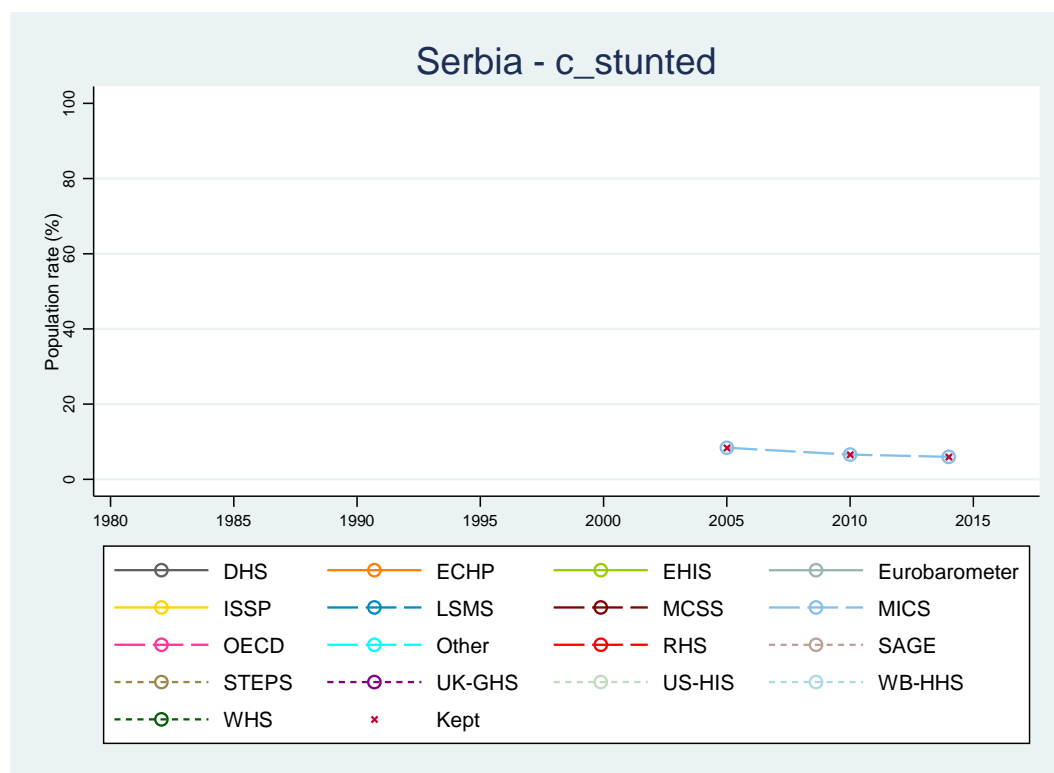
Note: see note to data table for explanation of legend.

Surveys for Senegal

Year	Coll.	Ref ID.	Recall period	N	Kept	Pop
2000	MICS	SEN_2000_MICS_v01_M	.	8505	1	29.89
2005	DHS	SEN_2005_DHS_v01_M	.	2843	1	19.28
2010	DHS	SEN_2010_DHS_v01_M	.	3543	1	26.63
2012	DHS	SEN_2012_DHS_v01_M	.	5874	1	18.37
2014	DHS	SEN_2014_DHS_v01_M	.	5976	1	18.67
2015	DHS	SEN_2015_DHS_v01_M	.	6086	1	20.35

Note: A note.

Serbia



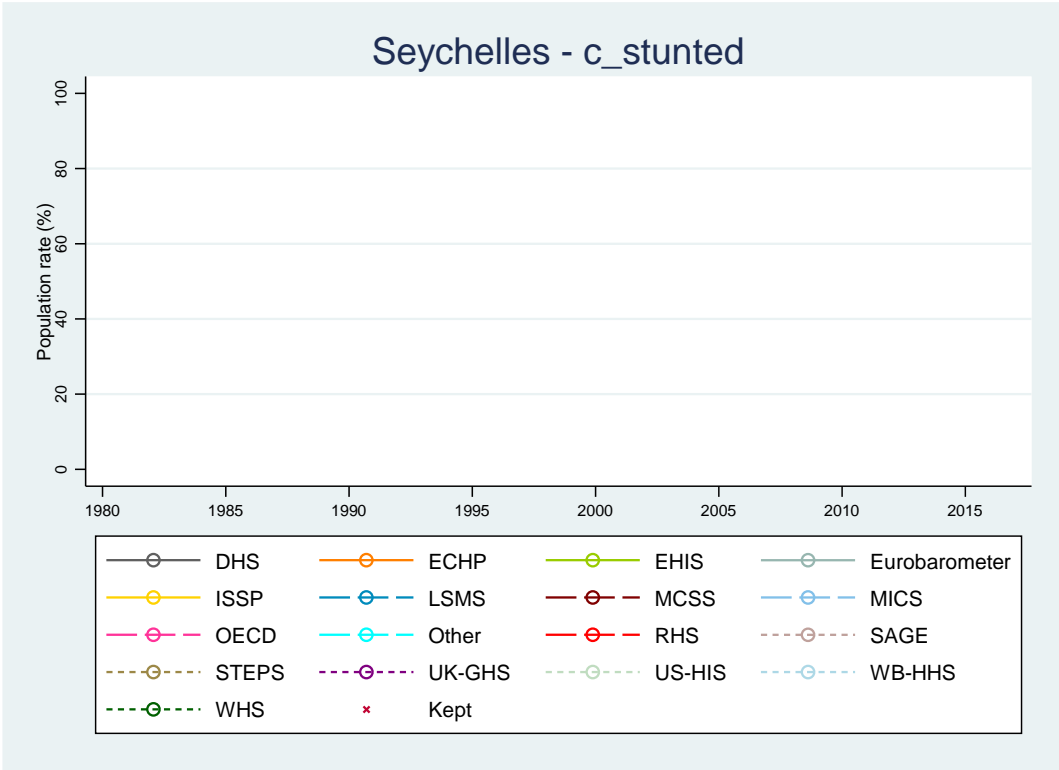
Note: see note to data table for explanation of legend.

Surveys for Serbia

Year	Coll.	Ref ID.	Recall period	N	Kept	Pop
2005	MICS	SRB_2005_MICS_v01_M	.	3407	1	8.40
2010	MICS	SRB_2010_MICS_v01_M	.	2723	1	6.58
2014	MICS	SRB_2014_MICS_v01_M	.	2404	1	5.98

Note: A note.

Seychelles

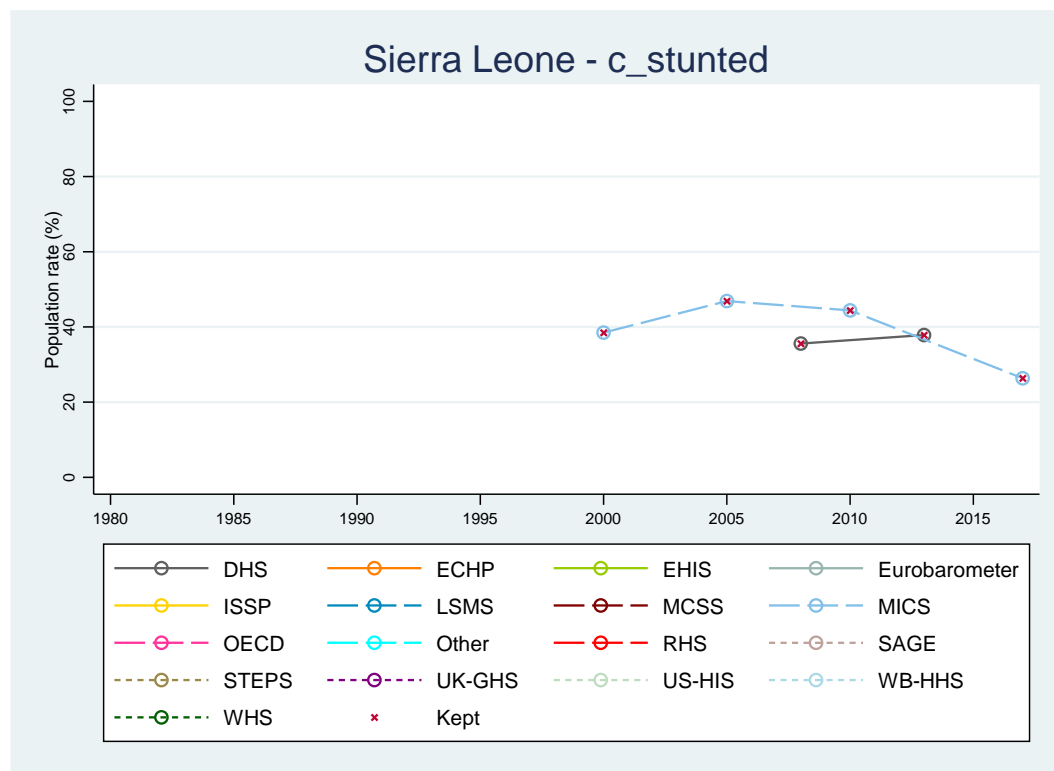


Note: see note to data table for explanation of legend.

Surveys for Seychelles

Year	Coll.	Ref ID.	Recall period	N	Kept	Pop
------	-------	---------	---------------	---	------	-----

Note: A note.

Sierra Leone

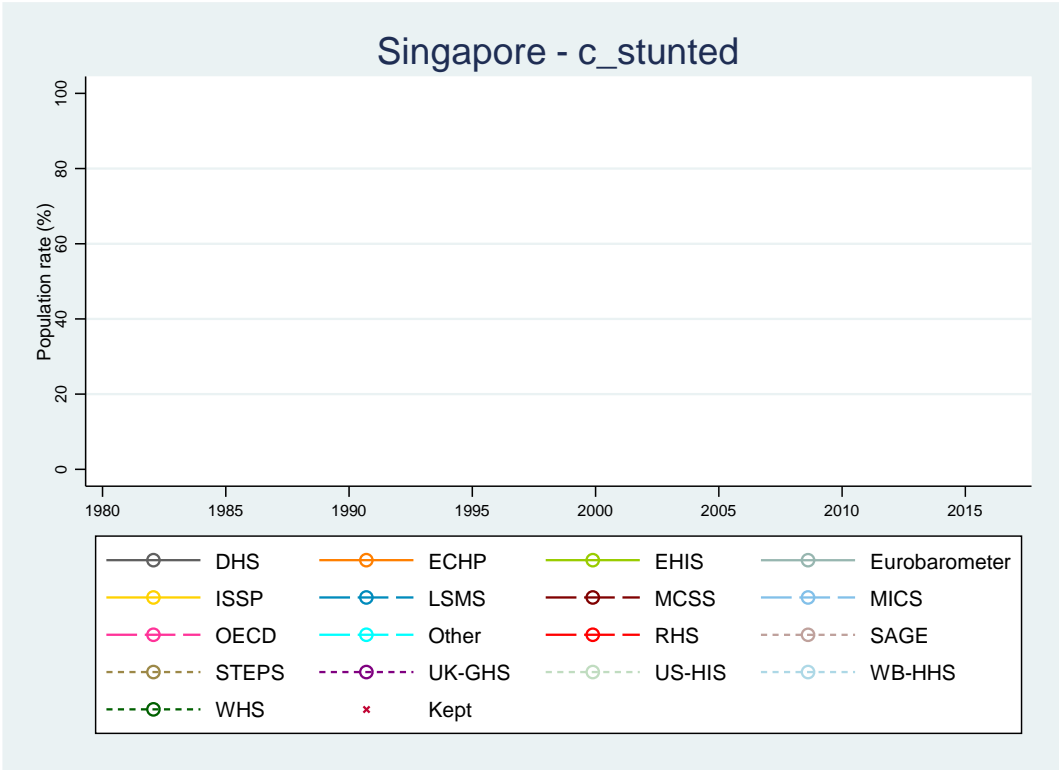
Note: see note to data table for explanation of legend.

Surveys for Sierra Leone

<i>Year</i>	<i>Coll.</i>	<i>Ref ID.</i>	<i>Recall period</i>	<i>N</i>	<i>Kept</i>	<i>Pop</i>
2000	MICS	SLE_2000_MICS_v01_M	.	2315	1	38.49
2005	MICS	SLE_2005_MICS_v01_M	.	4916	1	46.88
2008	DHS	SLE_2008_DHS_v01_M	.	2018	1	35.57
2010	MICS	SLE_2010_MICS_v01_M	.	7736	1	44.41
2013	DHS	SLE_2013_DHS_v01_M	.	4065	1	37.84
2017	MICS	SLE_2017_MICS_v01_M	.	11447	1	26.35

Note: A note.

Singapore



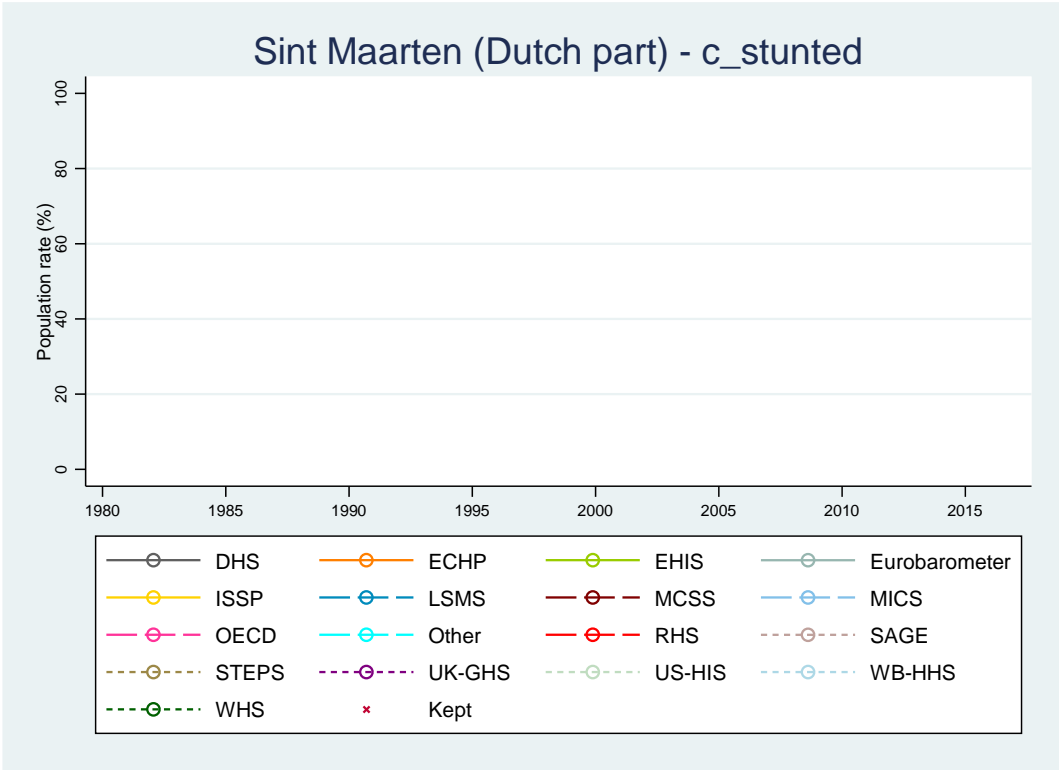
Note: see note to data table for explanation of legend.

Surveys for Singapore

Year	Coll.	Ref ID.	Recall period	N	Kept	Pop
------	-------	---------	---------------	---	------	-----

Note: A note.

Sint Maarten (Dutch part)



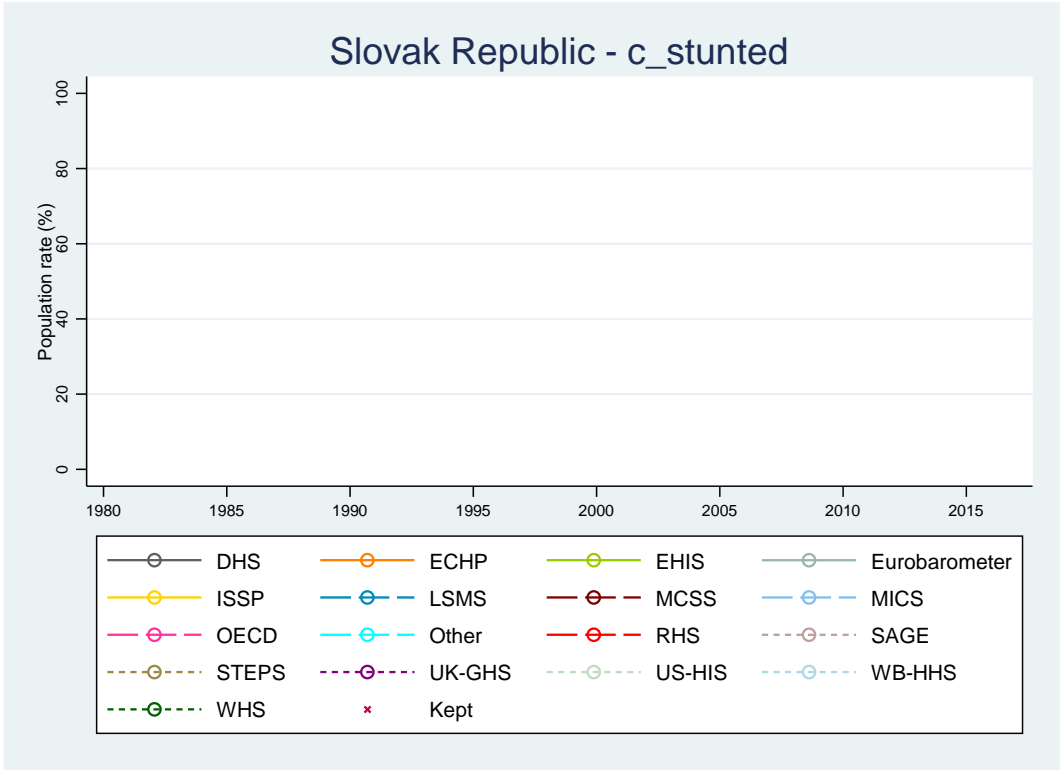
Note: see note to data table for explanation of legend.

Surveys for Sint Maarten (Dutch part)

Year	Coll.	Ref ID.	Recall period	N	Kept	Pop
------	-------	---------	---------------	---	------	-----

Note: A note.

Slovak Republic



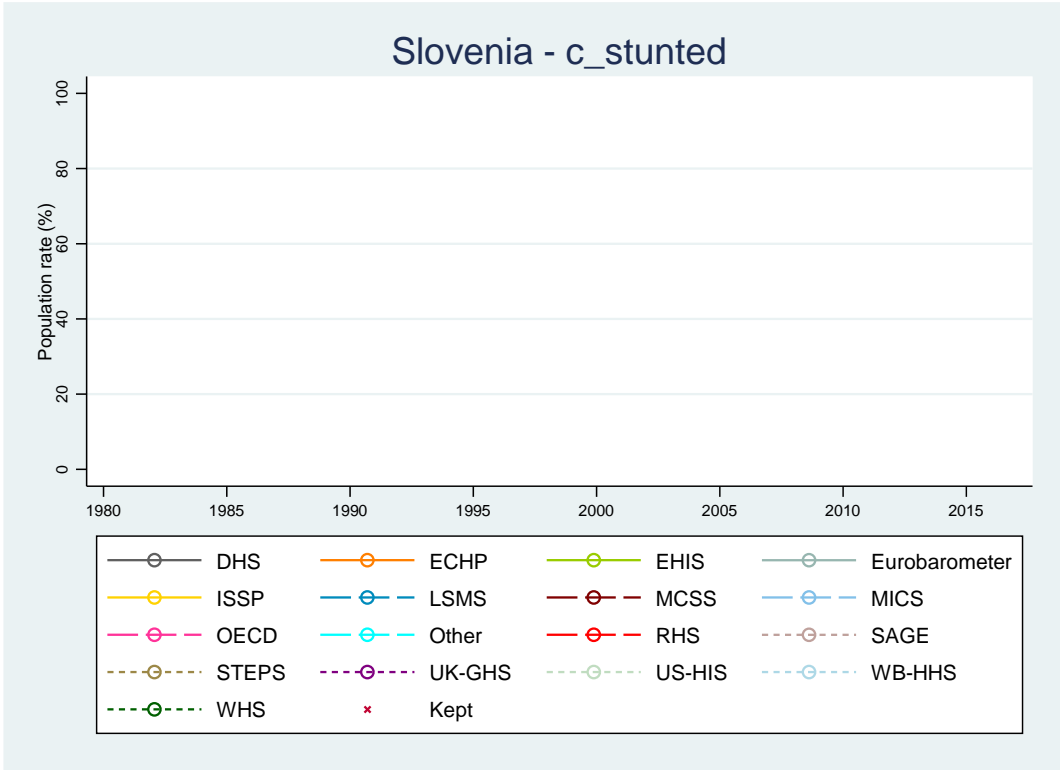
Note: see note to data table for explanation of legend.

Surveys for Slovak Republic

Year	Coll.	Ref ID.	Recall period	N	Kept	Pop
------	-------	---------	---------------	---	------	-----

Note: A note.

Slovenia




Note: see note to data table for explanation of legend.

Surveys for Slovenia

Year	Coll.	Ref ID.	Recall period	N	Kept	Pop
------	-------	---------	---------------	---	------	-----

Note: A note.

Solomon Islands



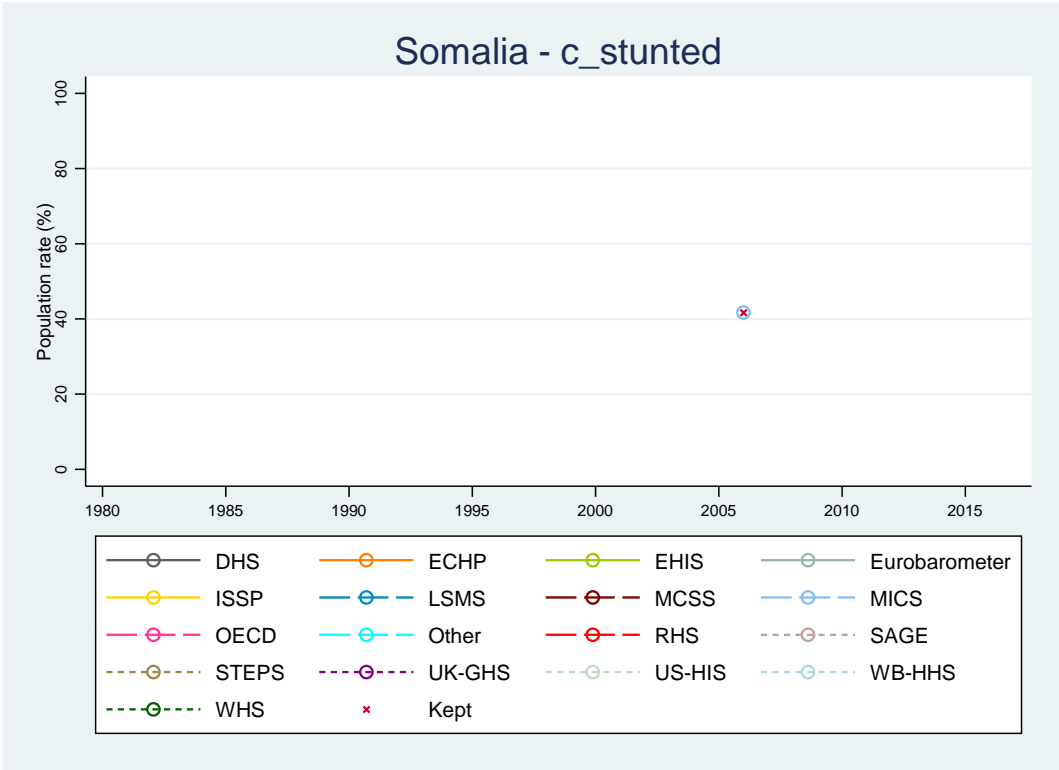
Note: see note to data table for explanation of legend.

Surveys for Solomon Islands

Year	Coll.	Ref ID.	Recall	period	N	Kept	Pop
------	-------	---------	--------	--------	---	------	-----

Note: A note.

Somalia



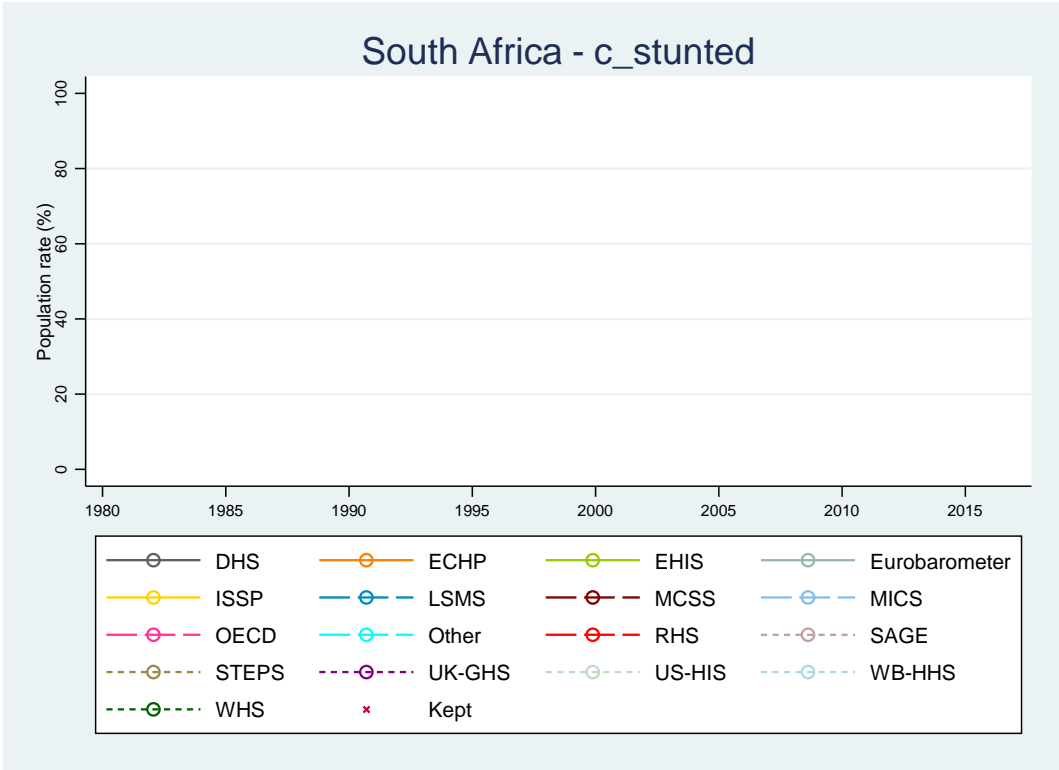
Note: see note to data table for explanation of legend.

Surveys for Somalia

Year	Coll.	Ref ID.	Recall period	N	Kept	Pop
2006	MICS	SOM_2006_MICS_v01_M	.	5626	1	41.70

Note: A note.

South Africa



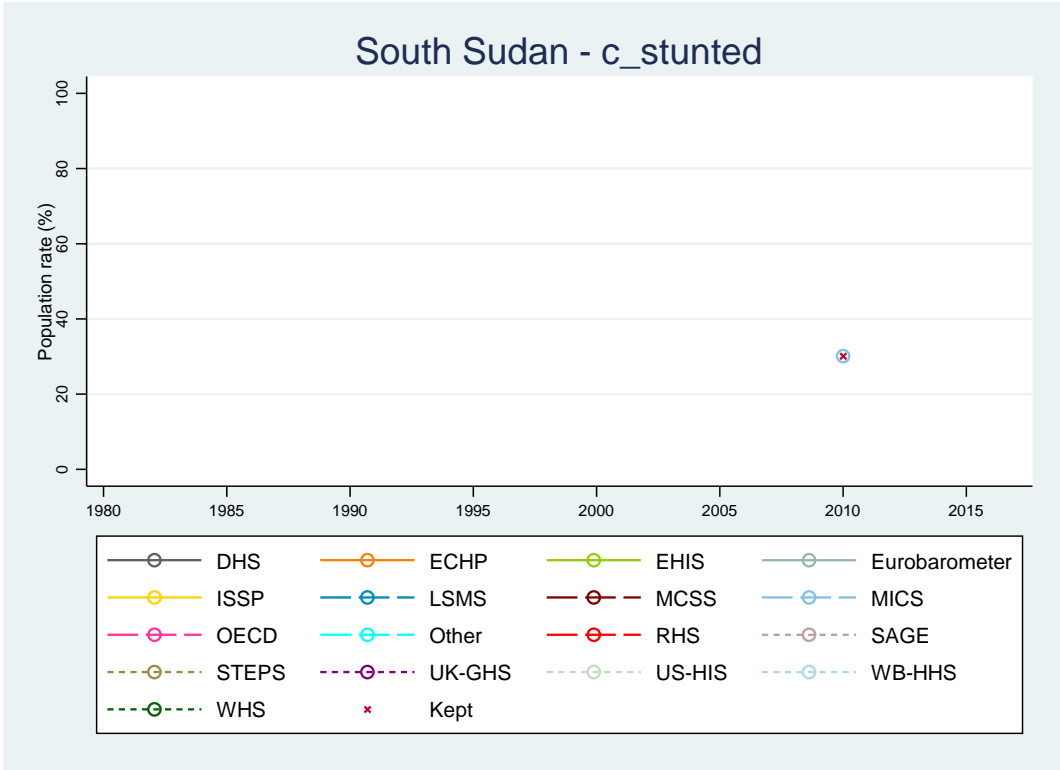
Note: see note to data table for explanation of legend.

Surveys for South Africa

Year	Coll.	Ref ID.	Recall period	N	Kept	Pop
------	-------	---------	---------------	---	------	-----

Note: A note.

South Sudan



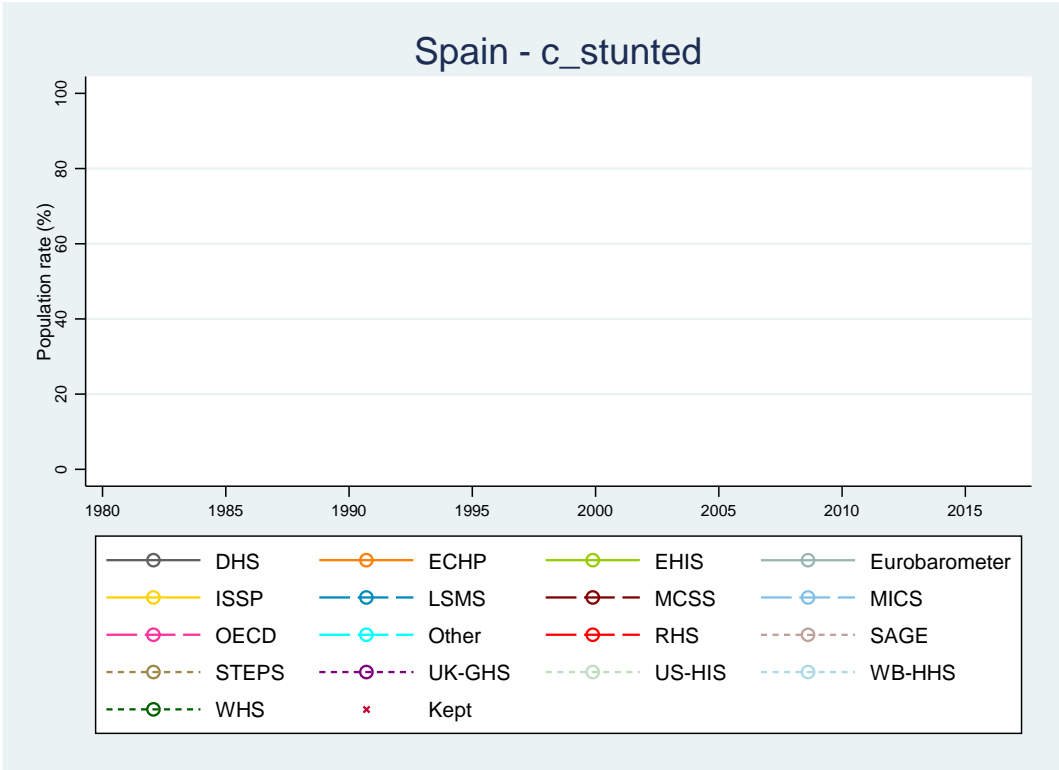
Note: see note to data table for explanation of legend.

Surveys for South Sudan

Year	Coll.	Ref ID.	Recall period	N	Kept	Pop
2010	MICS	SSD_2010_MICS_v01_M	.	6069	1	30.11

Note: A note.

Spain



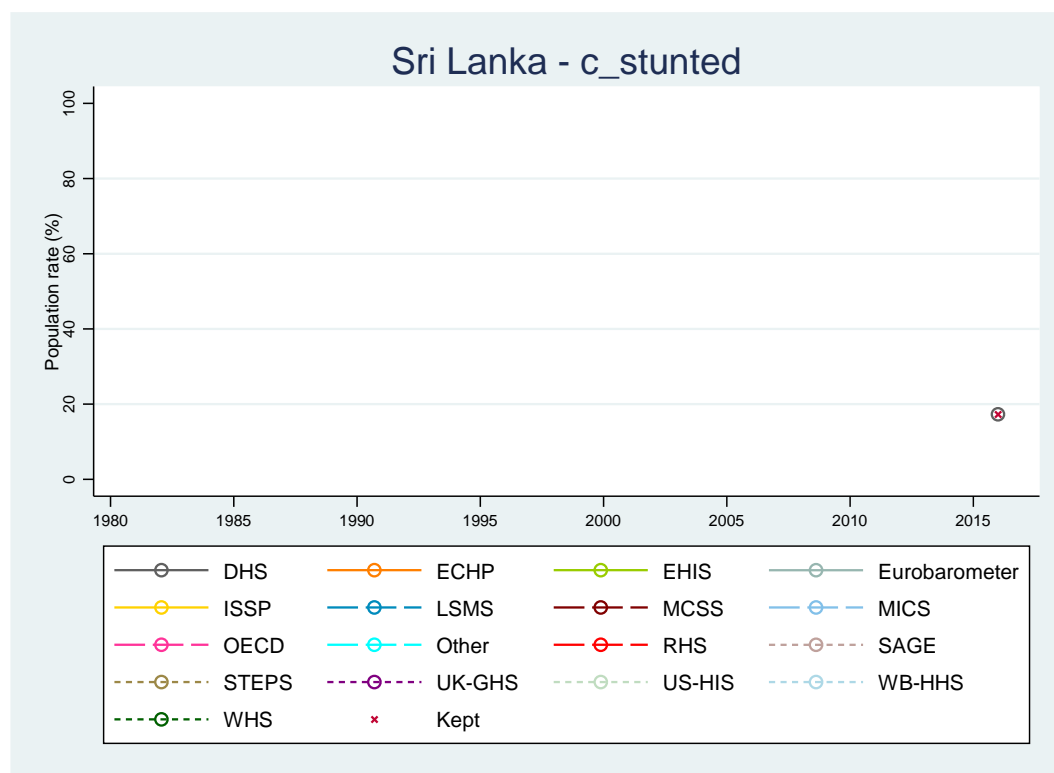
Note: see note to data table for explanation of legend.

Surveys for Spain

Year	Coll.	Ref ID.	Recall period	N	Kept	Pop
------	-------	---------	---------------	---	------	-----

Note: A note.

Sri Lanka



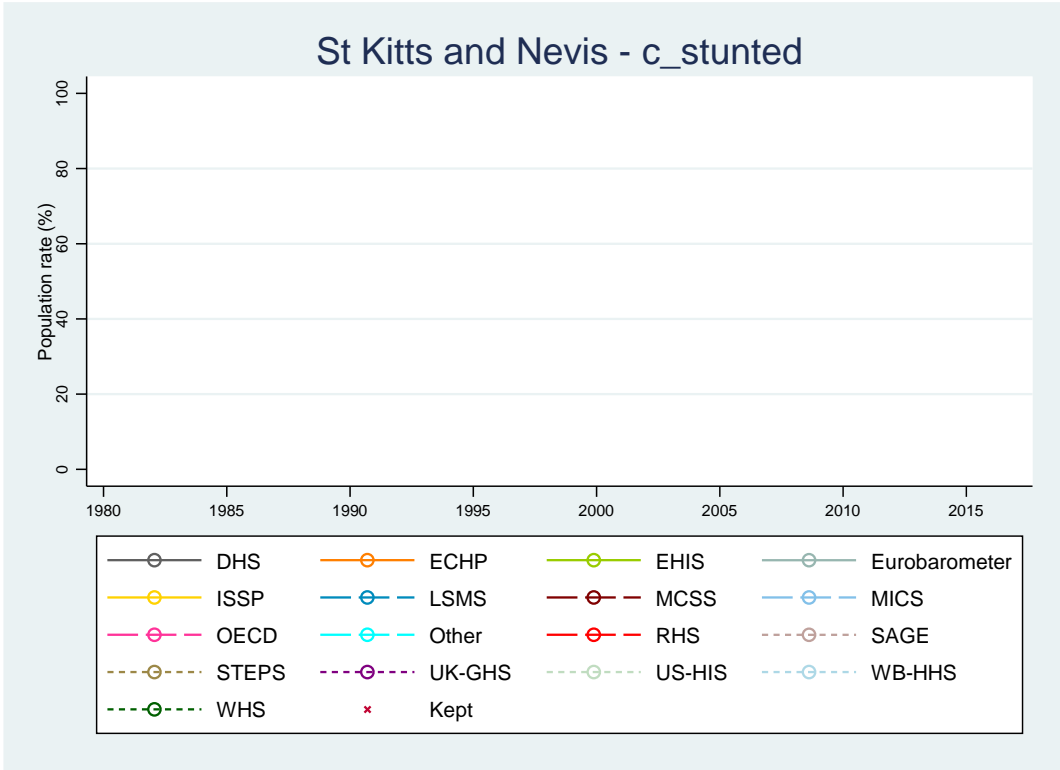
Note: see note to data table for explanation of legend.

Surveys for Sri Lanka

Year	Coll.	Ref ID.	Recall period	N	Kept	Pop
2016	DHS	LKA_2016_DHS_v01_M_pub	.	7908	1	17.30

Note: A note.

St Kitts and Nevis



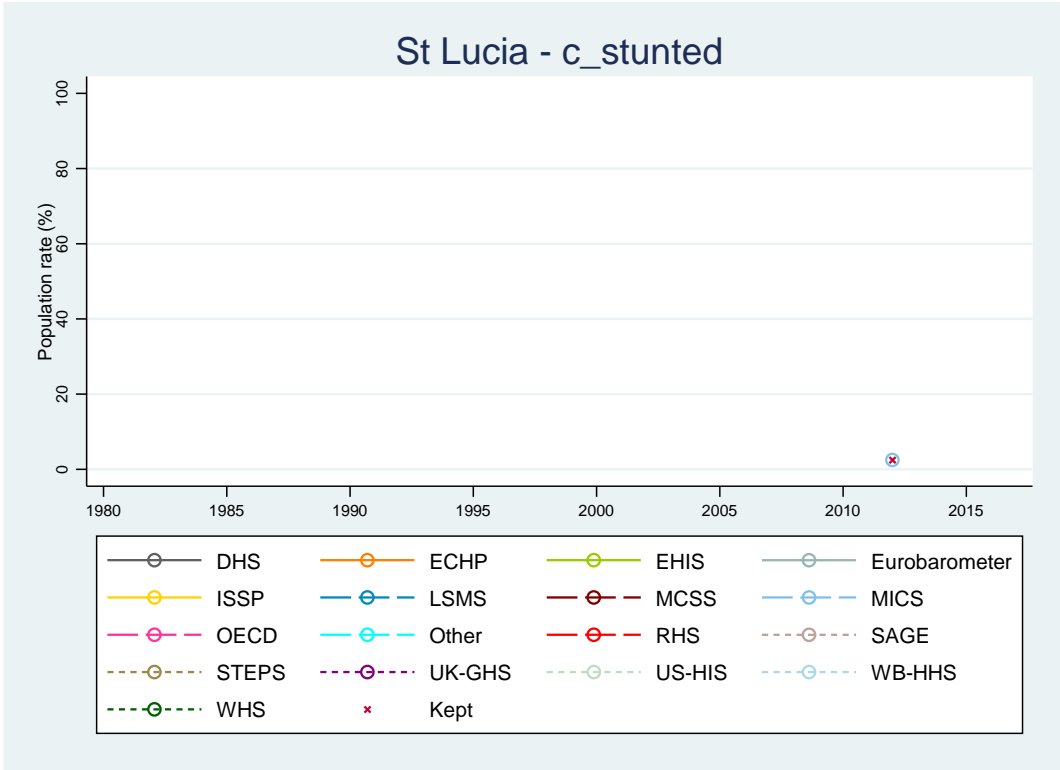
Note: see note to data table for explanation of legend.

Surveys for St Kitts and Nevis

Year	Coll.	Ref ID.	Recall period	N	Kept	Pop
------	-------	---------	---------------	---	------	-----

Note: A note.

St Lucia



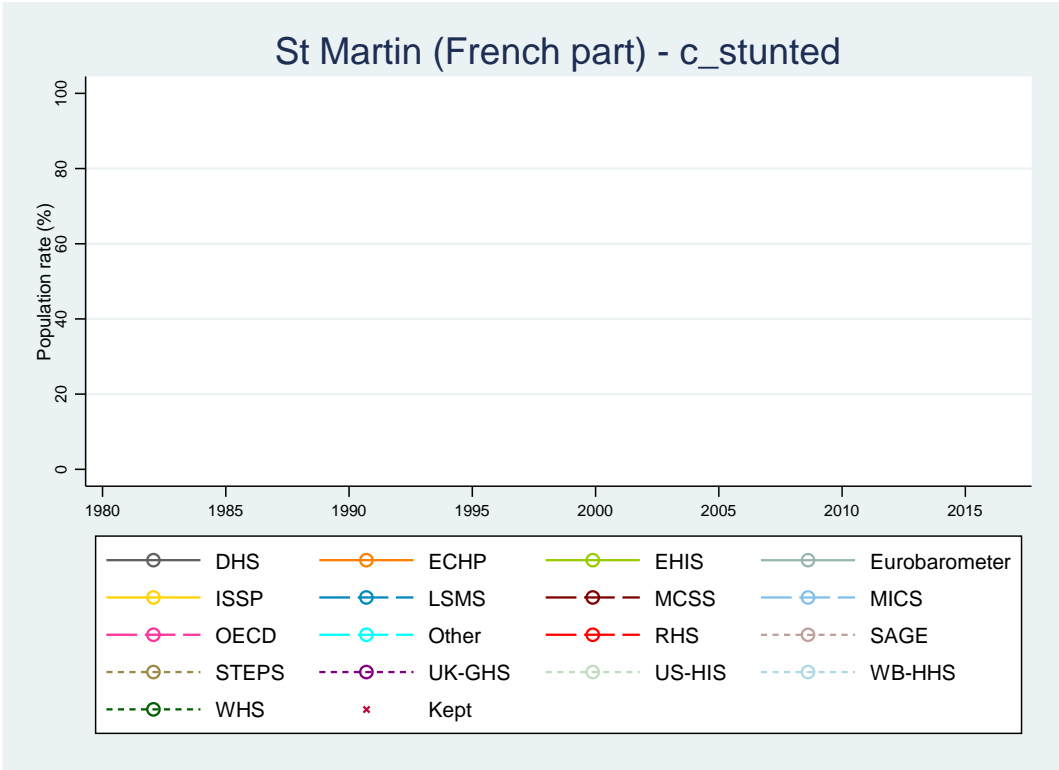
Note: see note to data table for explanation of legend.

Surveys for St Lucia

Year	Coll.	Ref ID.	Recall period	N	Kept	Pop
2012	MICS	LCA_2012_MICS_v01_M	.	279	1	2.50

Note: A note.

St Martin (French part)



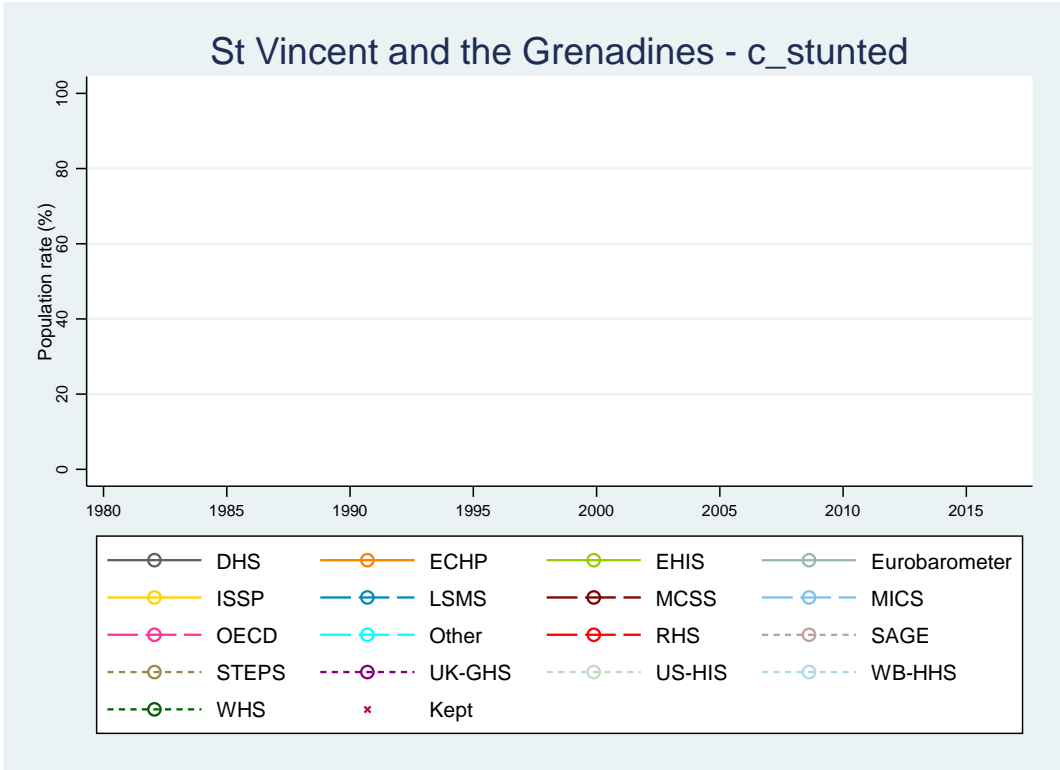
Note: see note to data table for explanation of legend.

Surveys for St Martin (French part)

Year	Coll.	Ref ID.	Recall period	N	Kept	Pop
------	-------	---------	---------------	---	------	-----

Note: A note.

St Vincent and the Grenadines

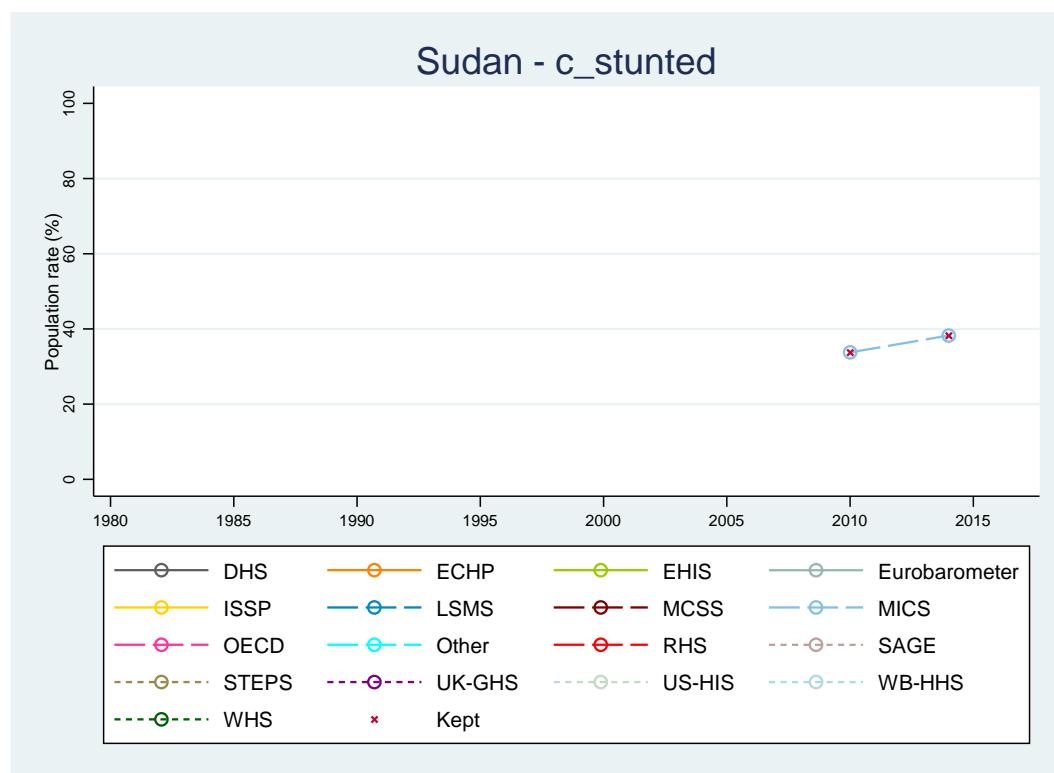


Note: see note to data table for explanation of legend.

Surveys for St Vincent and the Grenadines

Year	Coll.	Ref ID.	Recall period	N	Kept	Pop
------	-------	---------	---------------	---	------	-----

Note: A note.

Sudan

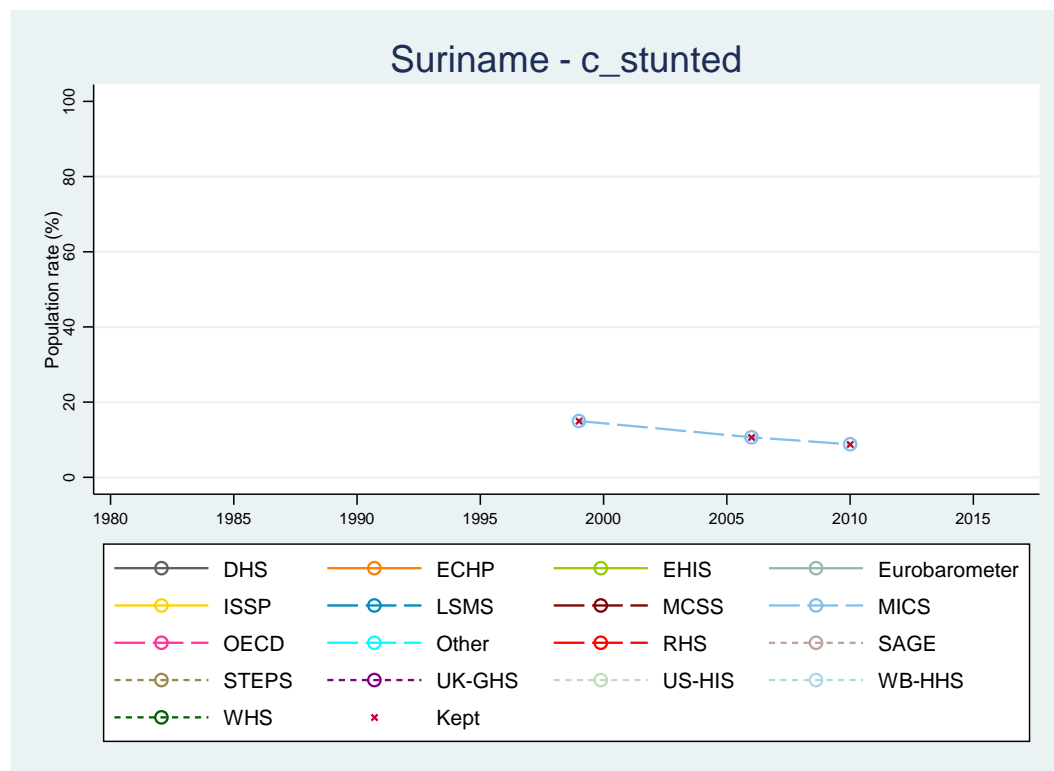
Note: see note to data table for explanation of legend.

Surveys for Sudan

<i>Year</i>	<i>Coll.</i>	<i>Ref ID.</i>	<i>Recall period</i>	<i>N</i>	<i>Kept</i>	<i>Pop</i>
2010	MICS	SDN_2010_MICS_v01_M	.	11842	1	33.76
2014	MICS	SDN_2014_MICS_v01_M	.	11011	1	38.25

Note: A note.

Suriname

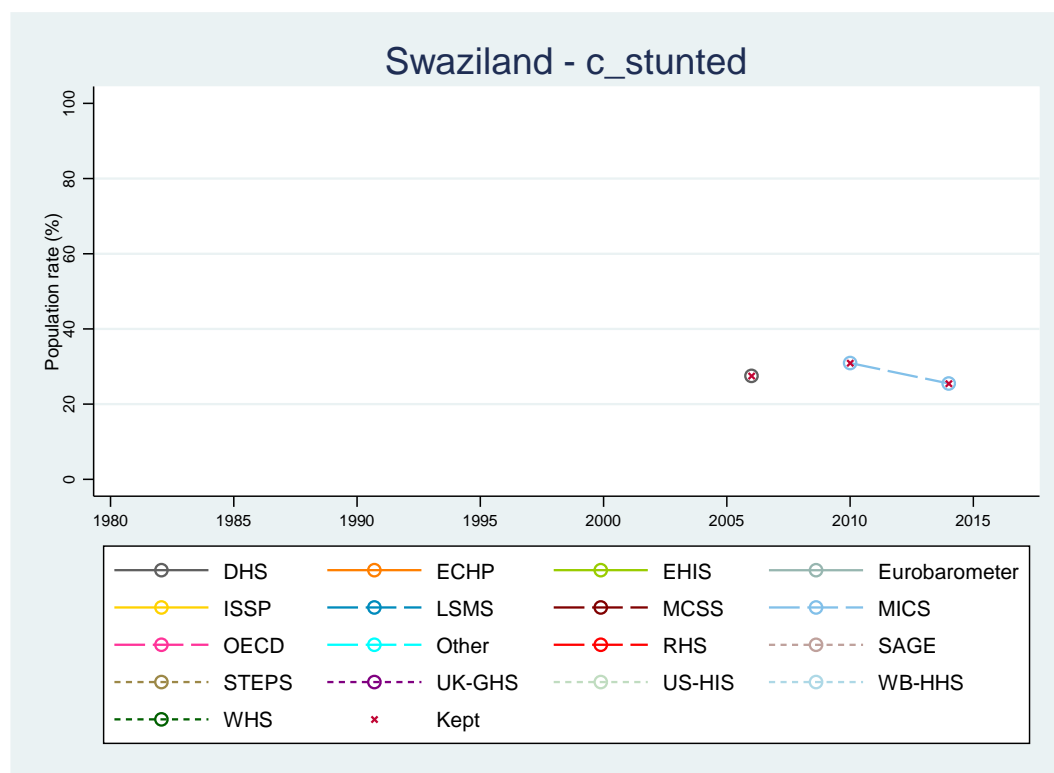


Note: see note to data table for explanation of legend.

Surveys for Suriname

Year	Coll.	Ref ID.	Recall period	N	Kept	Pop
1999	MICS	SUR_1999_MICS_v01_M	.	1769	1	14.98
2006	MICS	SUR_2006_MICS_v01_M	.	1932	1	10.65
2010	MICS	SUR_2010_MICS_v01_M	.	2697	1	8.80

Note: A note.

Swaziland

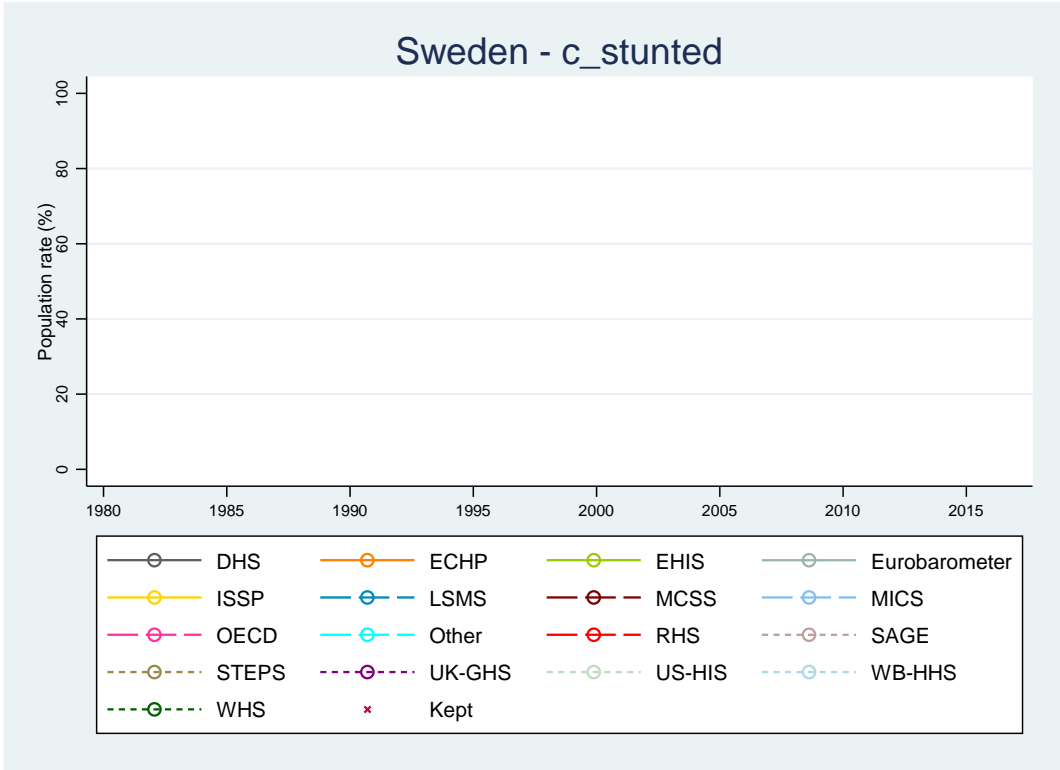
Note: see note to data table for explanation of legend.

Surveys for Swaziland

<i>Year</i>	<i>Coll.</i>	<i>Ref ID.</i>	<i>Recall period</i>	<i>N</i>	<i>Kept</i>	<i>Pop</i>
2006	DHS	SWZ_2006_DHS_v01_M	.	2038	1	27.52
2010	MICS	SWZ_2010_MICS_v01_M	.	2559	1	30.94
2014	MICS	SWZ_2014_MICS_v01_M	.	2632	1	25.49

Note: A note.

Sweden



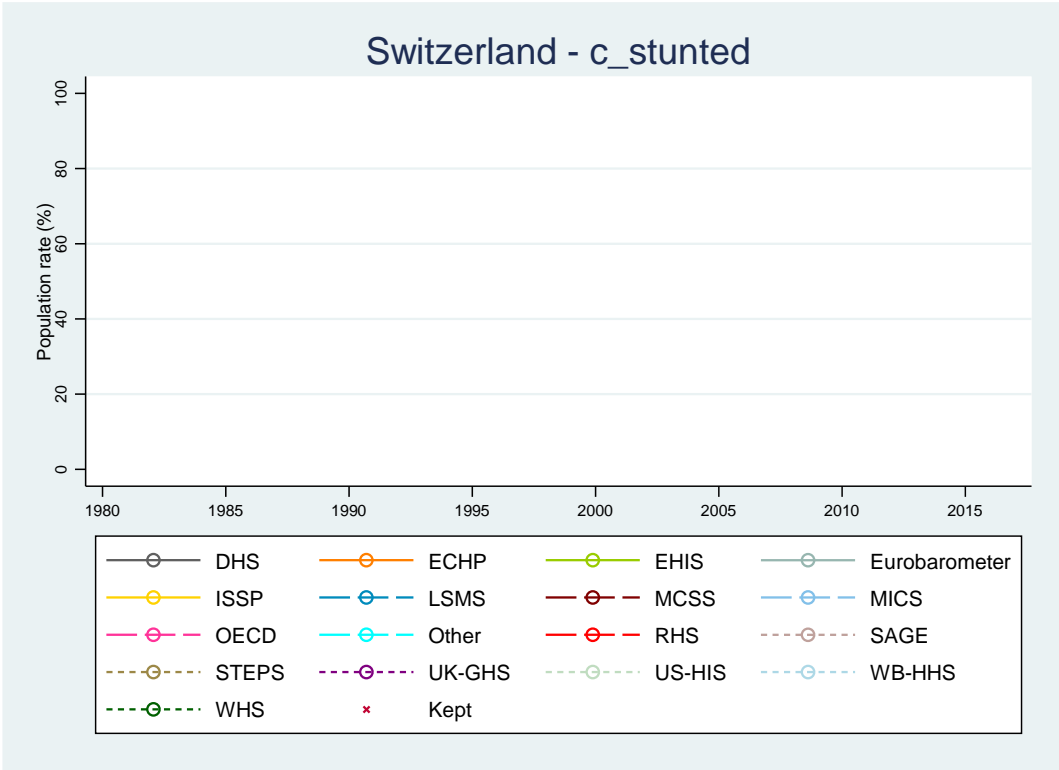
Note: see note to data table for explanation of legend.

Surveys for Sweden

Year	Coll.	Ref ID.	Recall period	N	Kept	Pop
------	-------	---------	---------------	---	------	-----

Note: A note.

Switzerland



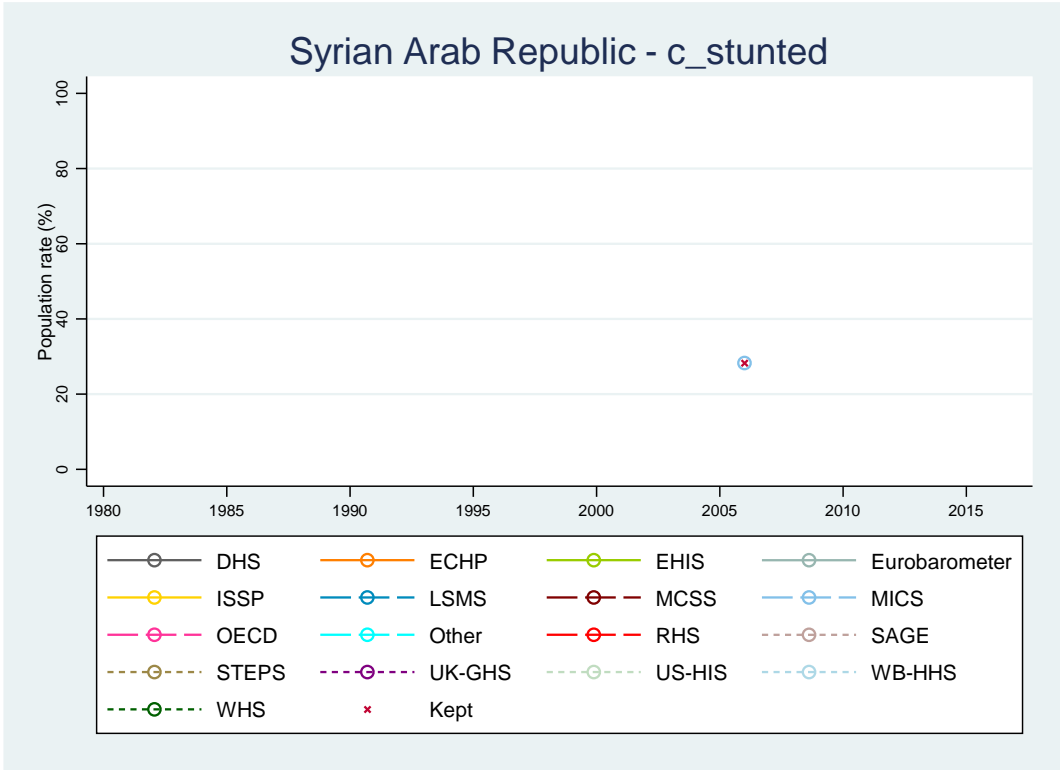
Note: see note to data table for explanation of legend.

Surveys for Switzerland

Year	Coll.	Ref ID.	Recall period	N	Kept	Pop
------	-------	---------	---------------	---	------	-----

Note: A note.

Syrian Arab Republic



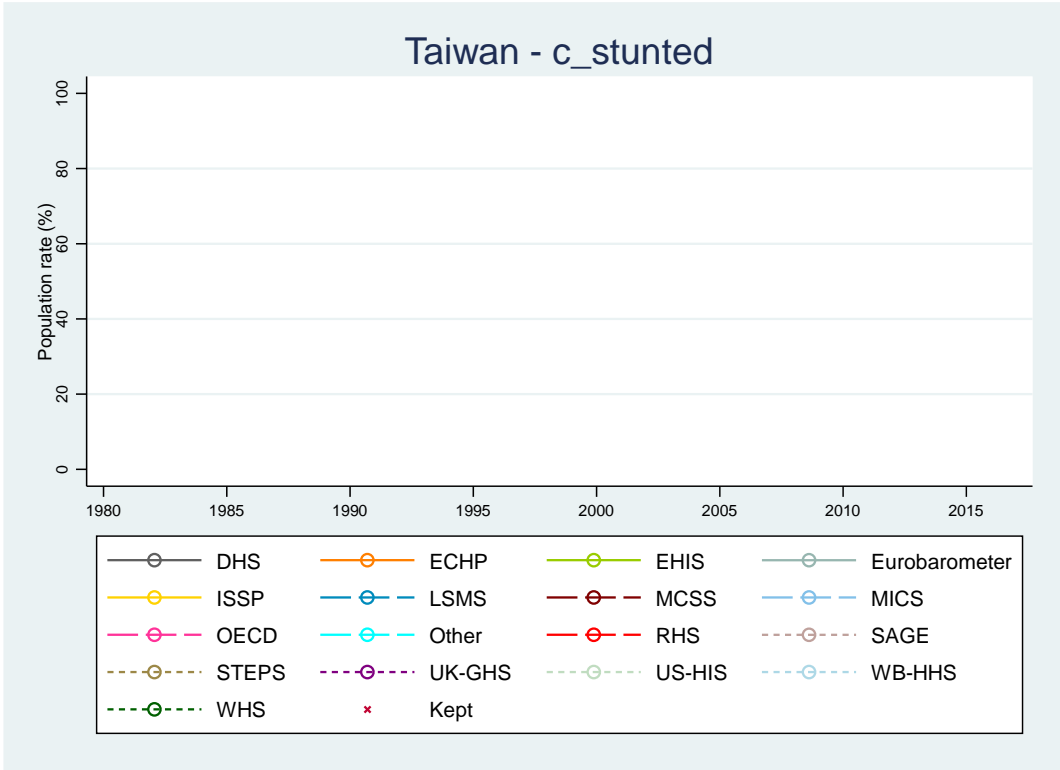
Note: see note to data table for explanation of legend.

Surveys for Syrian Arab Republic

Year	Coll.	Ref ID.	Recall period	N	Kept	Pop
2006	MICS	SYR_2006_MICS_v01_M	.	10319	1	28.29

Note: A note.

Taiwan



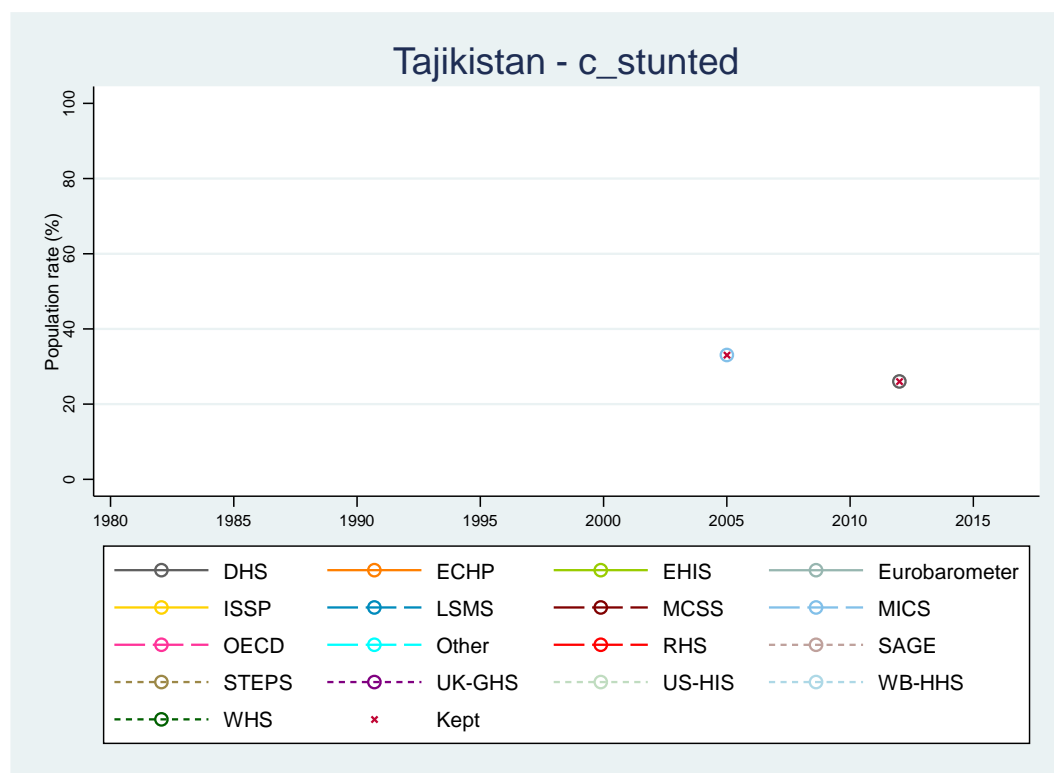
Note: see note to data table for explanation of legend.

Surveys for Taiwan

Year	Coll.	Ref ID.	Recall period	N	Kept	Pop
------	-------	---------	---------------	---	------	-----

Note: A note.

Tajikistan



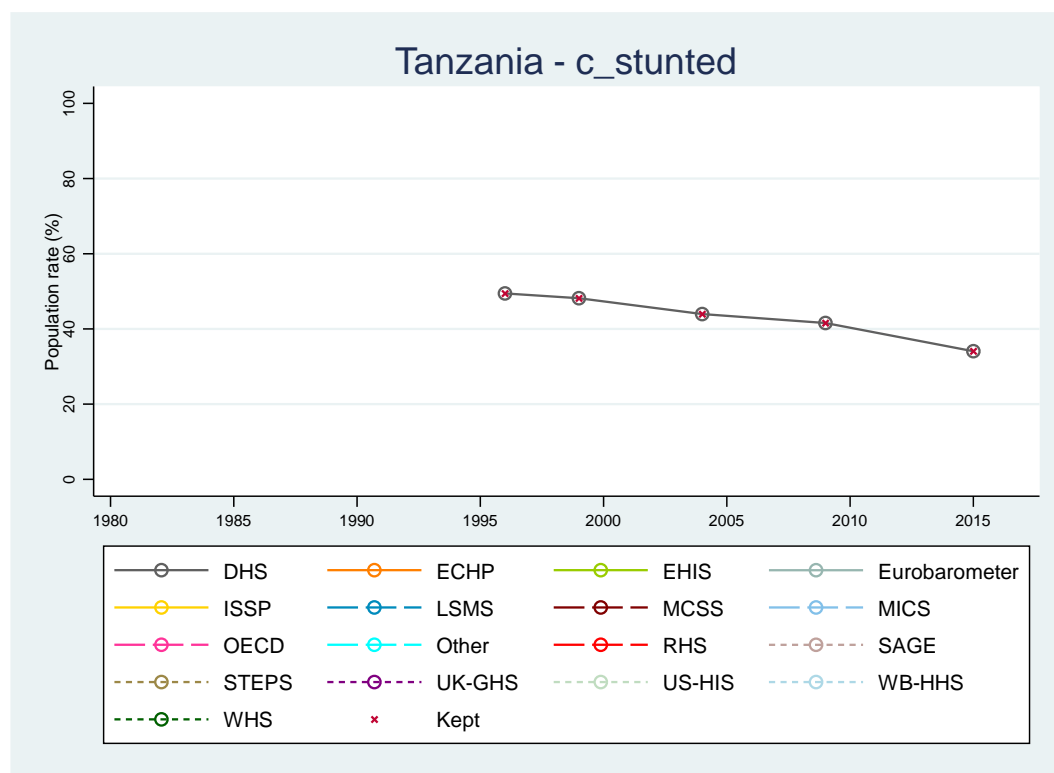
Note: see note to data table for explanation of legend.

Surveys for Tajikistan

<i>Year</i>	<i>Coll.</i>	<i>Ref ID.</i>	<i>Recall period</i>	<i>N</i>	<i>Kept</i>	<i>Pop</i>
2005	MICS	TJK_2005_MICS_v01_M	.	4124	1	33.08
2012	DHS	TJK_2012_DHS_v01_M	.	4515	1	26.05

Note: A note.

Tanzania



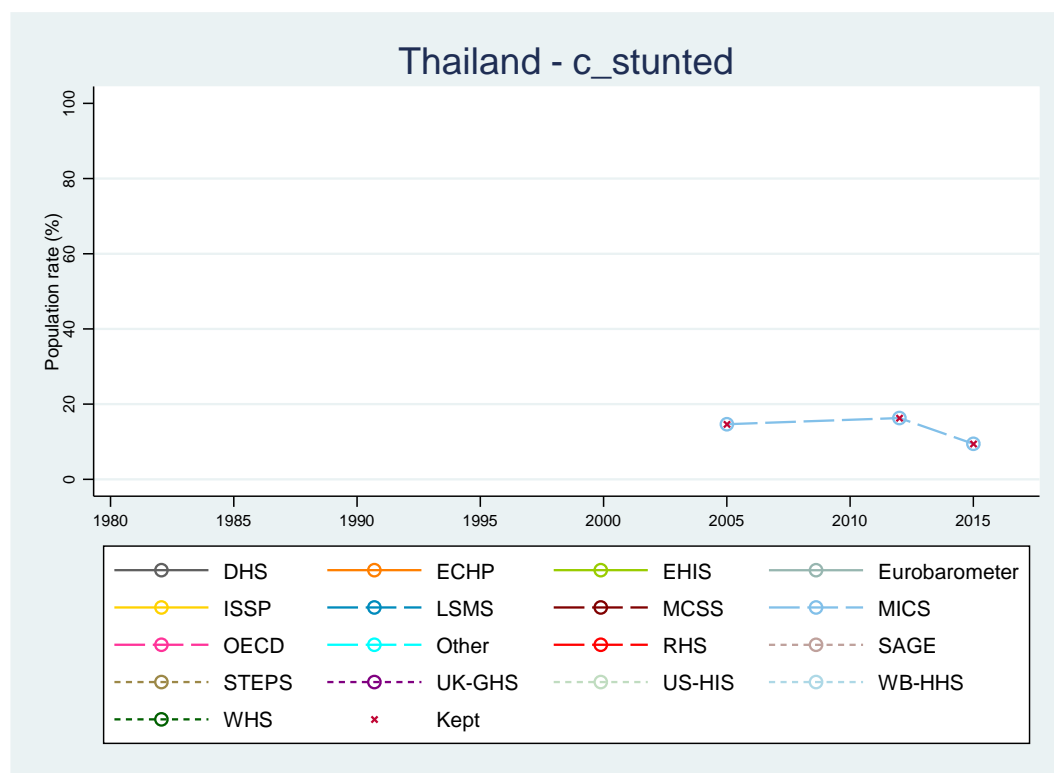
Note: see note to data table for explanation of legend.

Surveys for Tanzania

Year	Coll.	Ref ID.	Recall period	N	Kept	Pop
1996	DHS	TZA_1996_DHS_v01_M	.	5212	1	49.45
1999	DHS	TZA_1999_DHS_v01_M	.	2518	1	48.18
2004	DHS	TZA_2004_DHS_v01_M	.	7148	1	43.95
2009	DHS	TZA_2009_DHS_v01_M	.	6774	1	41.58
2015	DHS	TZA_2015_DHS_v01_M	.	8906	1	34.09

Note: A note.

Thailand



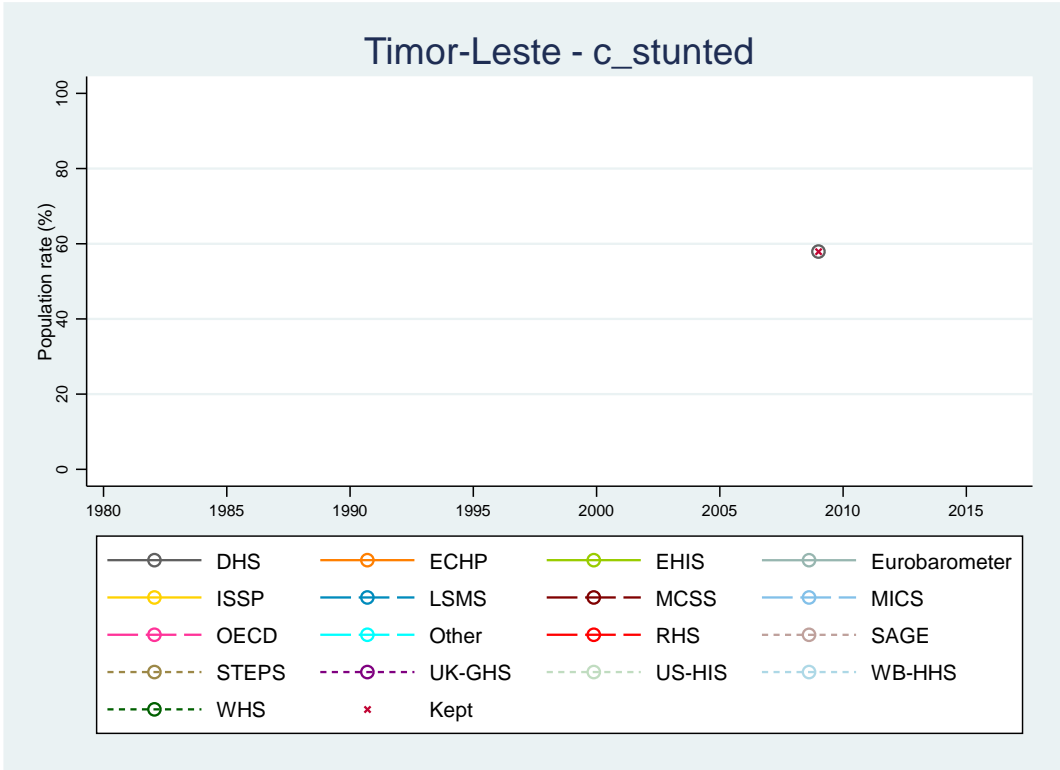
Note: see note to data table for explanation of legend.

Surveys for Thailand

Year	Coll.	Ref ID.	Recall period	N	Kept	Pop
2005	MICS	THA_2005_MICS_v01_M	.	9105	1	14.66
2012	MICS	THA_2012_MICS_v01_M	.	9018	1	16.31
2015	MICS	THA_2015_MICS_v01_M	.	12250	1	9.45

Note: A note.

Timor-Leste



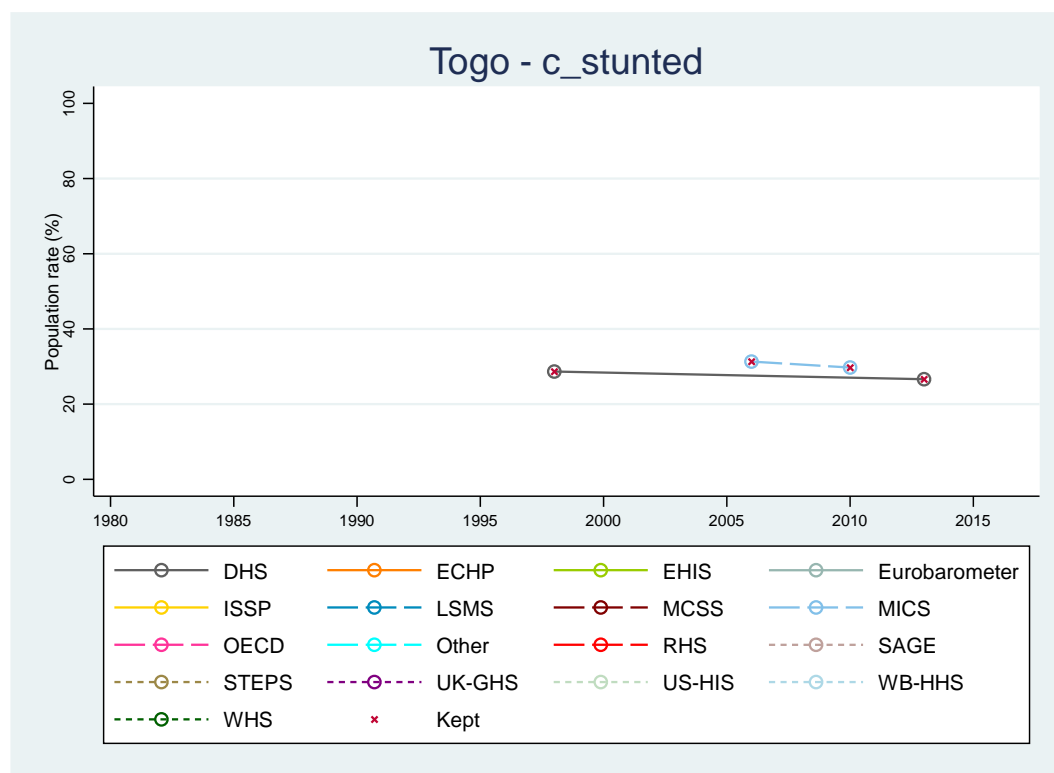
Note: see note to data table for explanation of legend.

Surveys for Timor-Leste

Year	Coll.	Ref ID.	Recall period	N	Kept	Pop
2009	DHS	TLS_2009_DHS_v01_M	.	7541	1	57.93

Note: A note.

Togo



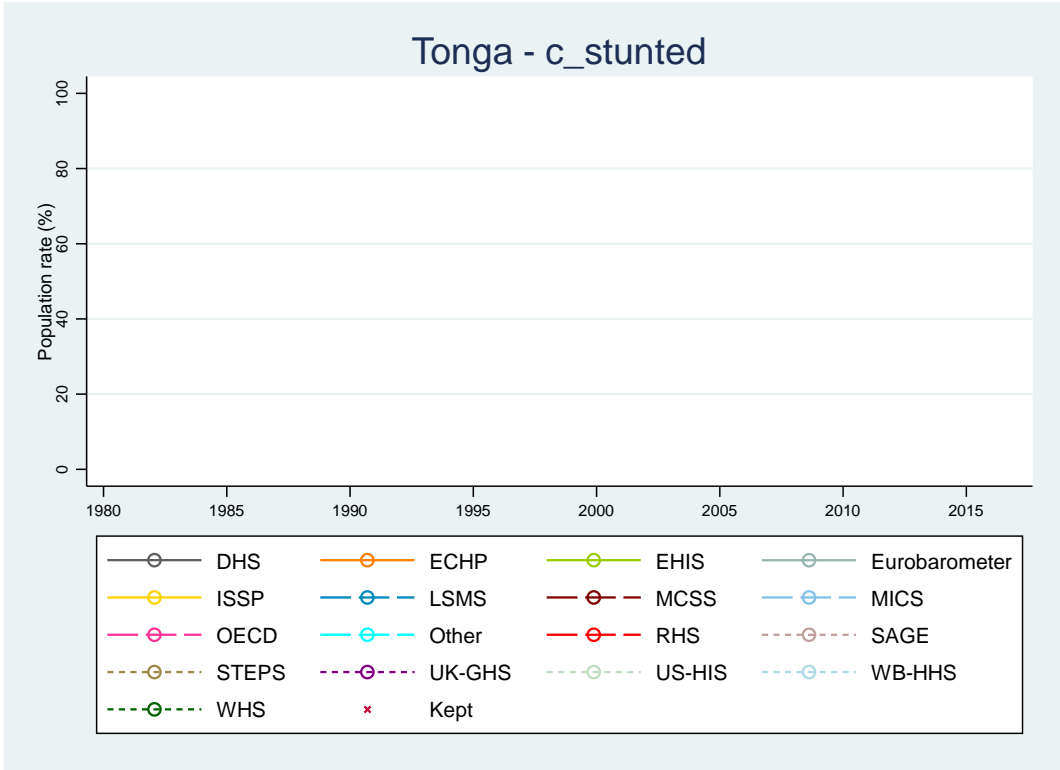
Note: see note to data table for explanation of legend.

Surveys for Togo

Year	Coll.	Ref ID.	Recall period	N	Kept	Pop
1998	DHS	TGO_1998_DHS_v01_M	.	3461	1	28.67
2006	MICS	TGO_2006_MICS_v01_M	.	3932	1	31.32
2010	MICS	TGO_2010_MICS_v01_M	.	4632	1	29.74
2013	DHS	TGO_2013_DHS_v01_M	.	3181	1	26.64

Note: A note.

Tonga



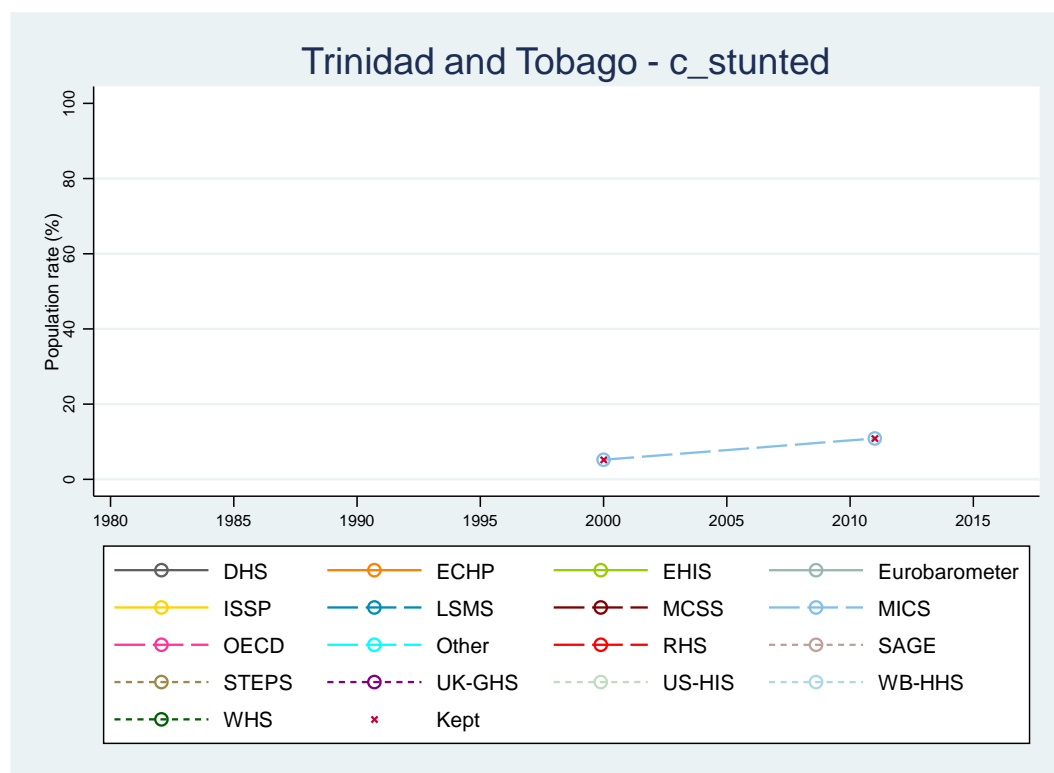
Note: see note to data table for explanation of legend.

Surveys for Tonga

Year	Coll.	Ref ID.	Recall period	N	Kept	Pop
------	-------	---------	---------------	---	------	-----

Note: A note.

Trinidad and Tobago



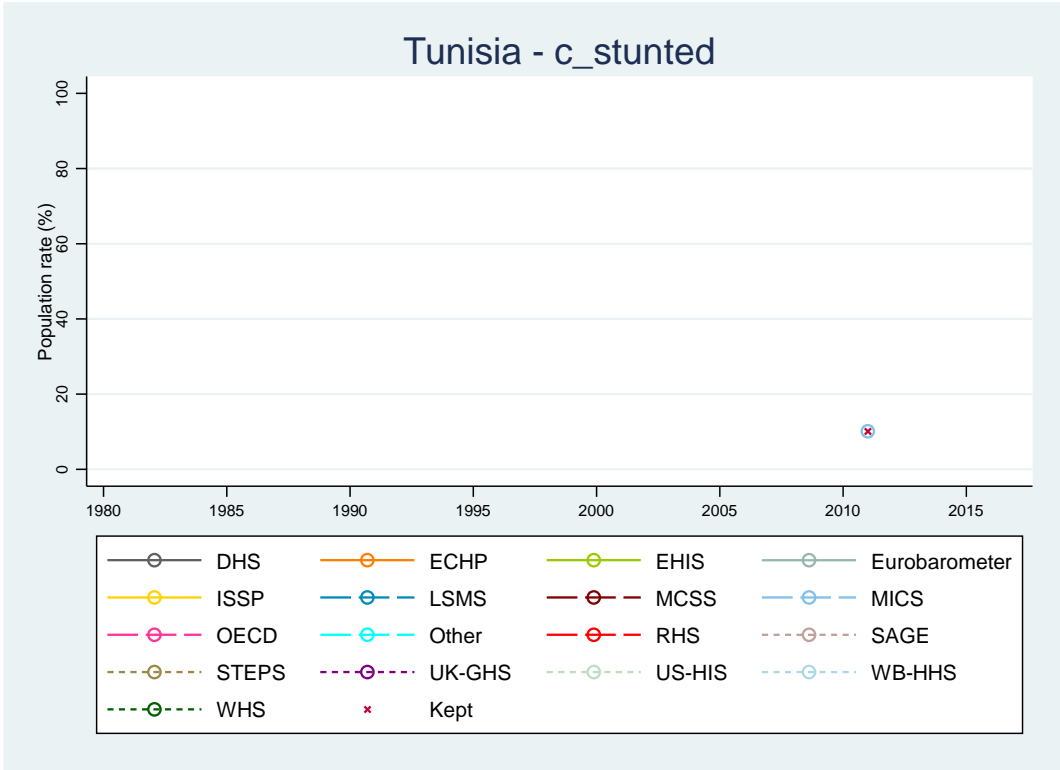
Note: see note to data table for explanation of legend.

Surveys for Trinidad and Tobago

Year	Coll.	Ref ID.	Recall period	N	Kept	Pop
2000	MICS	TTO_2000_MICS_v01_M	.	768	1	5.21
2011	MICS	TTO_2011_MICS_v01_M	.	1082	1	10.88

Note: A note.

Tunisia



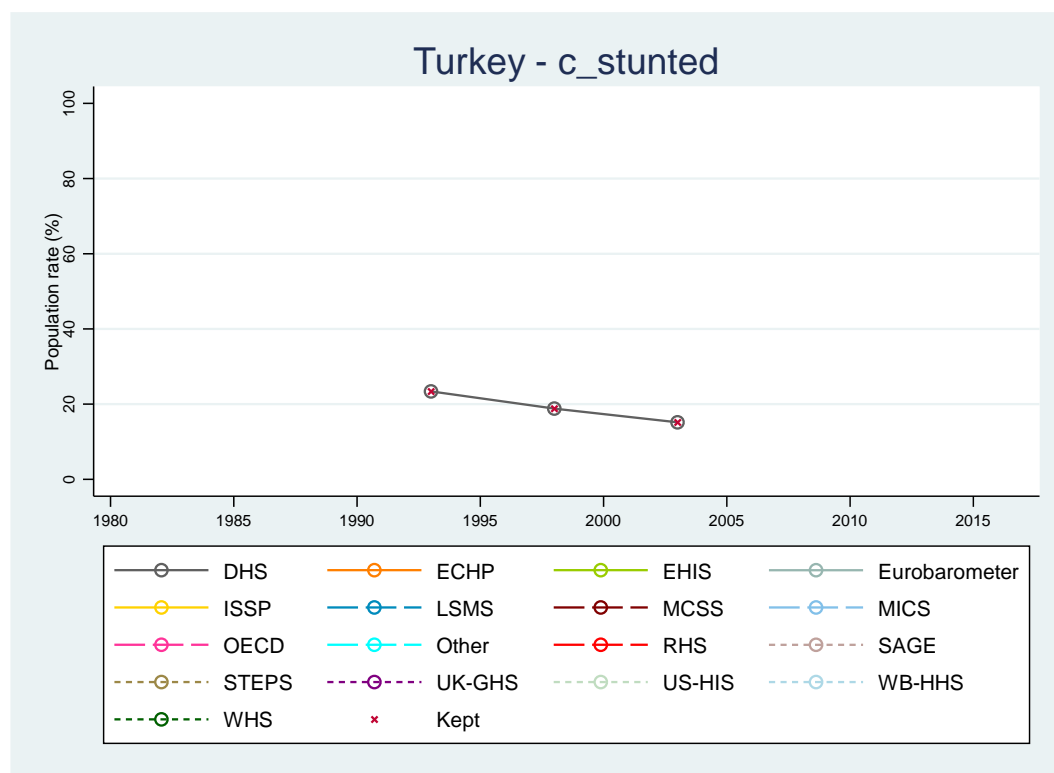
Note: see note to data table for explanation of legend.

Surveys for Tunisia

Year	Coll.	Ref ID.	Recall period	N	Kept	Pop
2011	MICS	TUN_2011_MICS_v01_M	.	2640	1	10.13

Note: A note.

Turkey



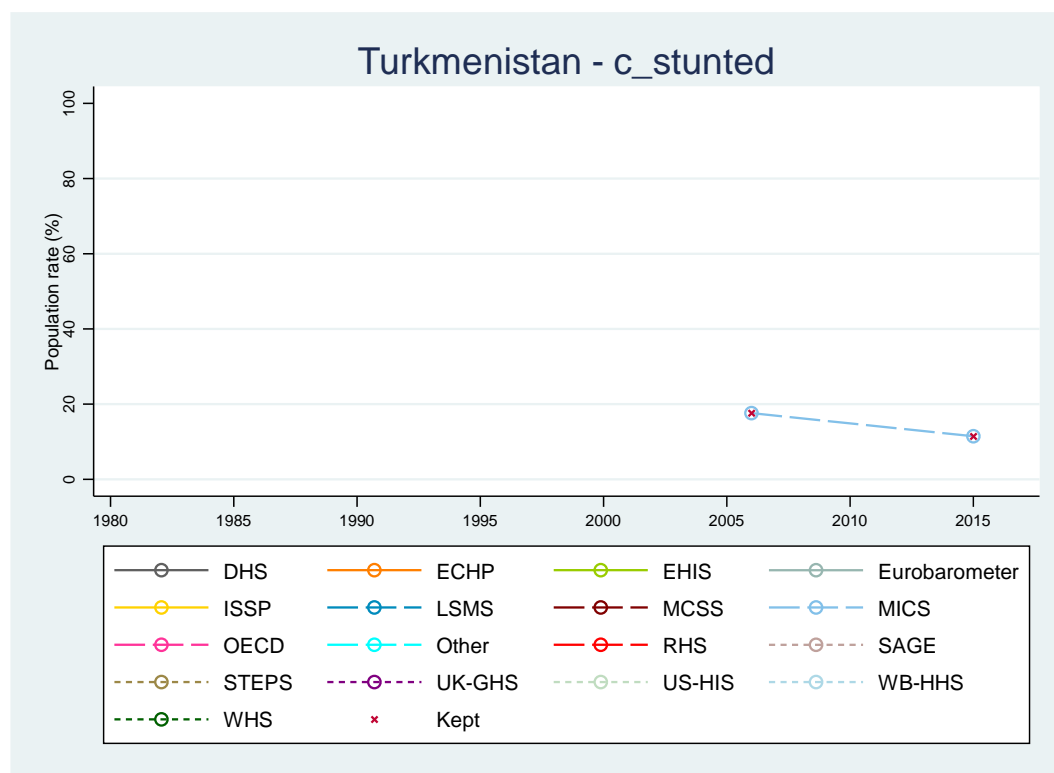
Note: see note to data table for explanation of legend.

Surveys for Turkey

<i>Year</i>	<i>Coll.</i>	<i>Ref ID.</i>	<i>Recall period</i>	<i>N</i>	<i>Kept</i>	<i>Pop</i>
1993	DHS	TUR_1993_DHS_v01_M	.	3137	1	23.39
1998	DHS	TUR_1998_DHS_v01_M	.	2781	1	18.82
2003	DHS	TUR_2003_DHS_v01_M	.	4025	1	15.17

Note: A note.

Turkmenistan



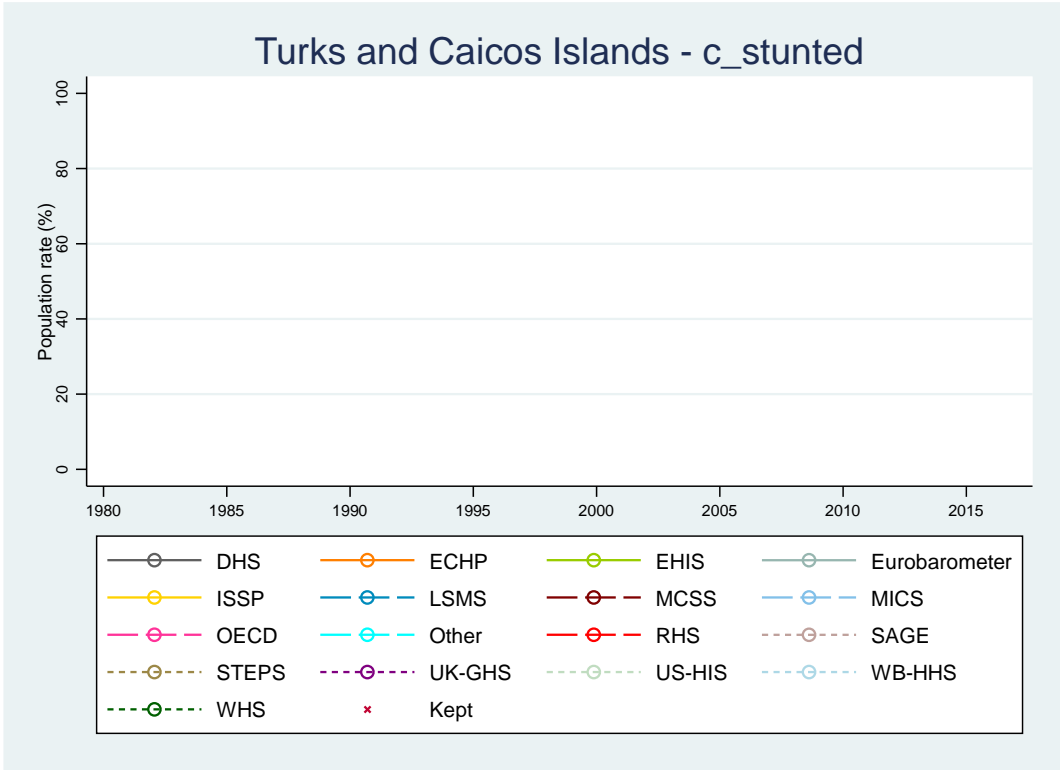
Note: see note to data table for explanation of legend.

Surveys for Turkmenistan

Year	Coll.	Ref ID.	Recall period	N	Kept	Pop
2006	MICS	TKM_2006_MICS_v01_M	.	2024	1	17.63
2015	MICS	TKM_2015_MICS_v01_M	.	3715	1	11.46

Note: A note.

Turks and Caicos Islands



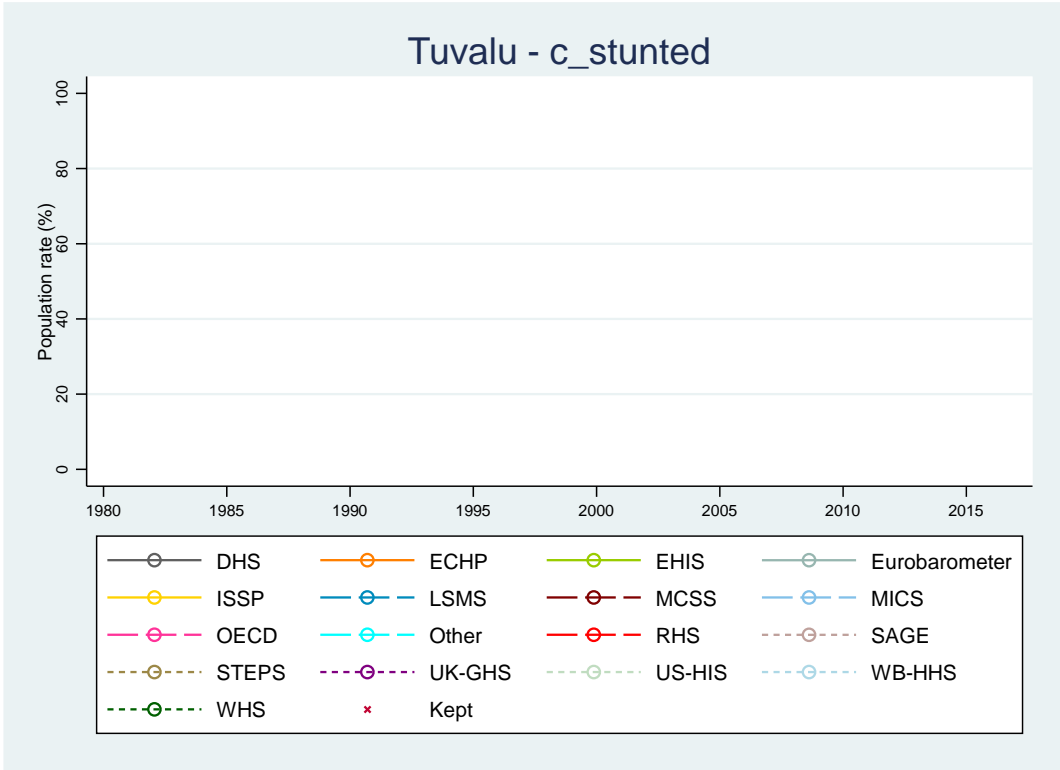
Note: see note to data table for explanation of legend.

Surveys for Turks and Caicos Islands

Year	Coll.	Ref ID.	Recall period	N	Kept	Pop
------	-------	---------	---------------	---	------	-----

Note: A note.

Tuvalu



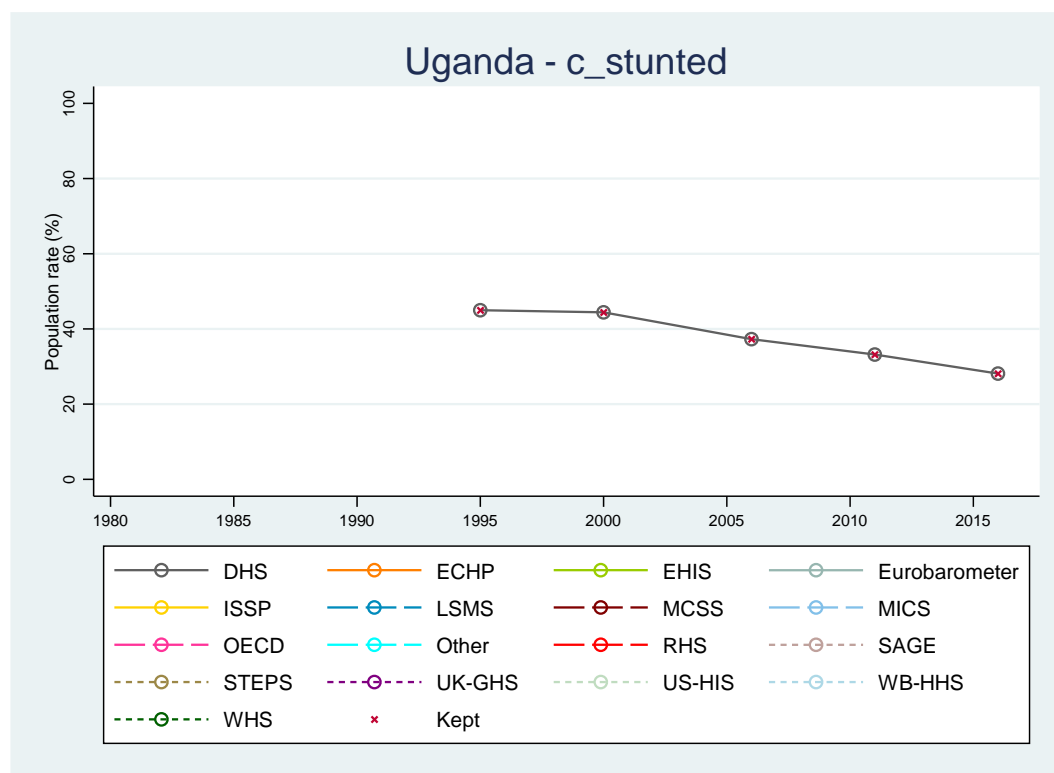
Note: see note to data table for explanation of legend.

Surveys for Tuvalu

Year	Coll.	Ref ID.	Recall period	N	Kept	Pop
------	-------	---------	---------------	---	------	-----

Note: A note.

Uganda



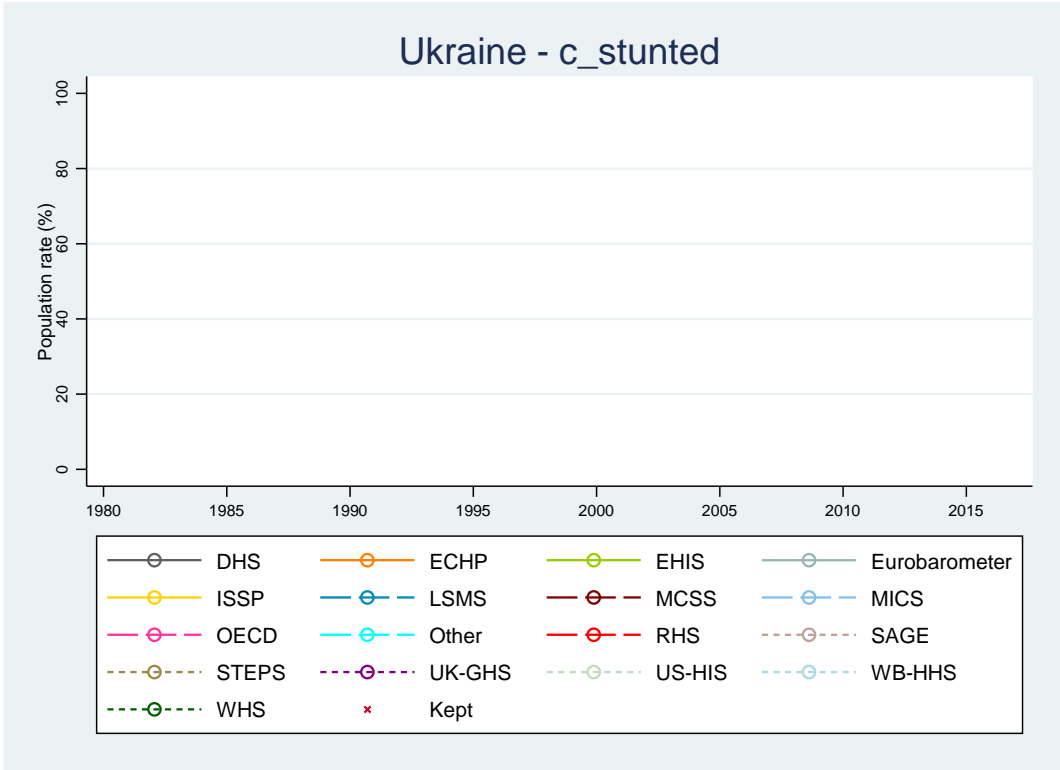
Note: see note to data table for explanation of legend.

Surveys for Uganda

Year	Coll.	Ref ID.	Recall period	N	Kept	Pop
1995	DHS	UGA_1995_DHS_v01_M	.	4526	1	44.98
2000	DHS	UGA_2000_DHS_v01_M	.	5138	1	44.42
2006	DHS	UGA_2006_DHS_v01_M	.	2361	1	37.29
2011	DHS	UGA_2011_DHS_v01_M	.	2062	1	33.19
2016	DHS	UGA_2016_DHS_v01_M	.	4392	1	28.12

Note: A note.

Ukraine



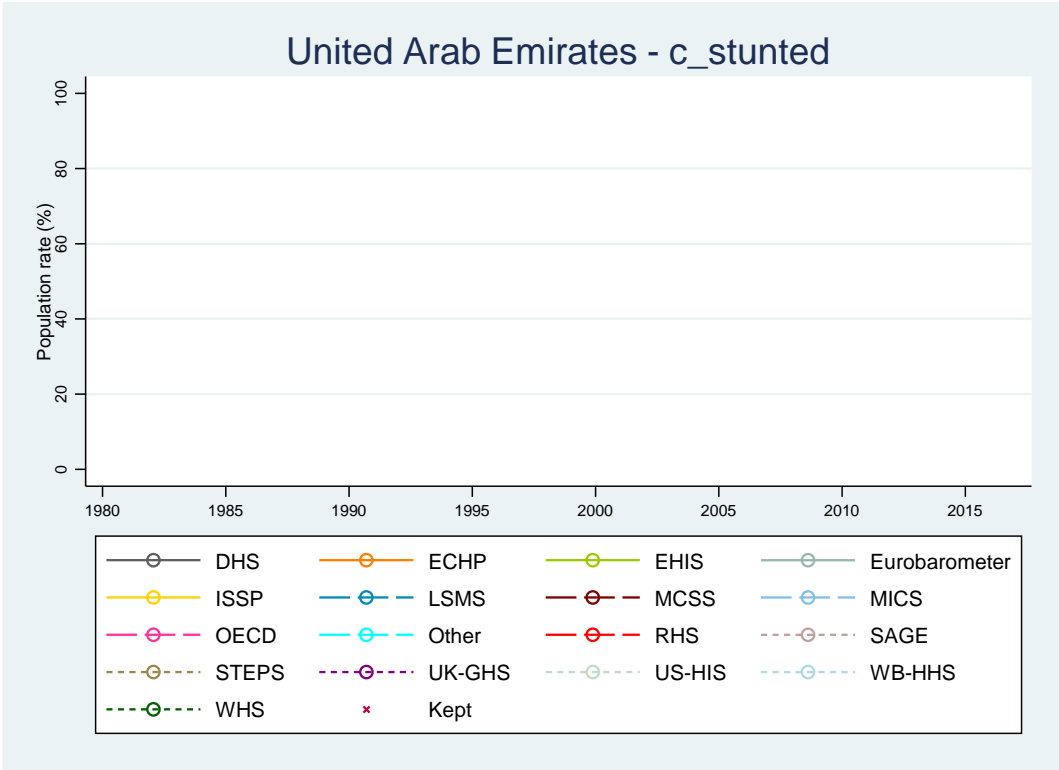
Note: see note to data table for explanation of legend.

Surveys for Ukraine

Year	Coll.	Ref ID.	Recall period	N	Kept	Pop
------	-------	---------	---------------	---	------	-----

Note: A note.

United Arab Emirates



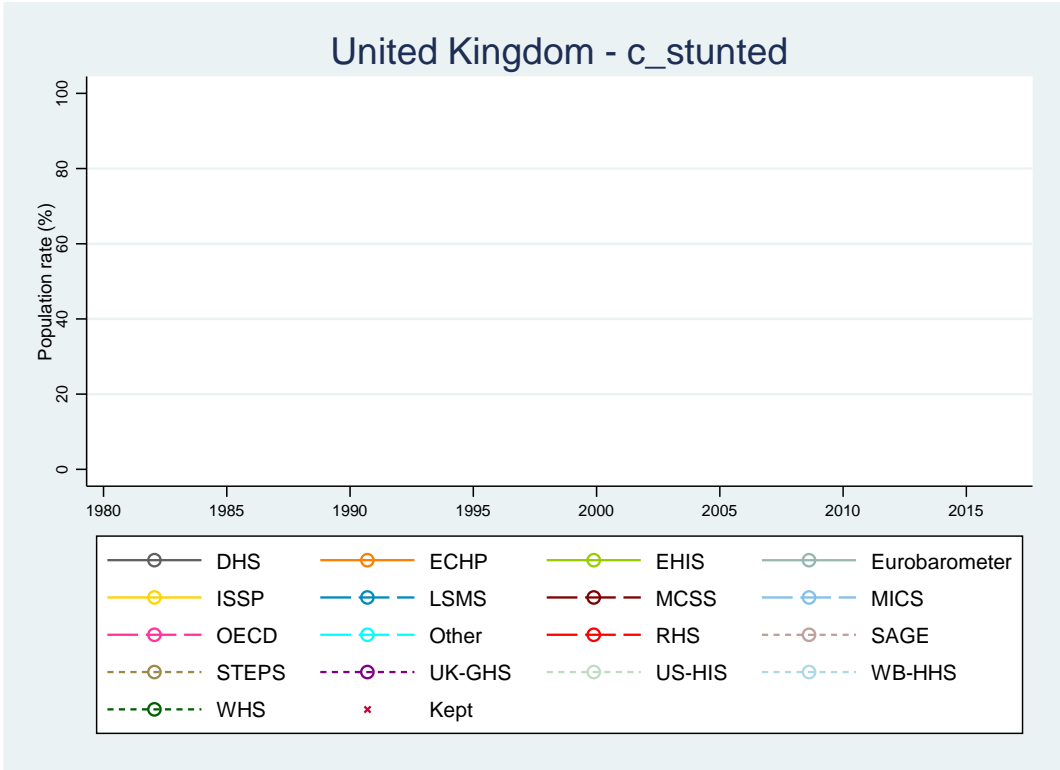
Note: see note to data table for explanation of legend.

Surveys for United Arab Emirates

Year	Coll.	Ref ID.	Recall period	N	Kept	Pop
------	-------	---------	---------------	---	------	-----

Note: A note.

United Kingdom



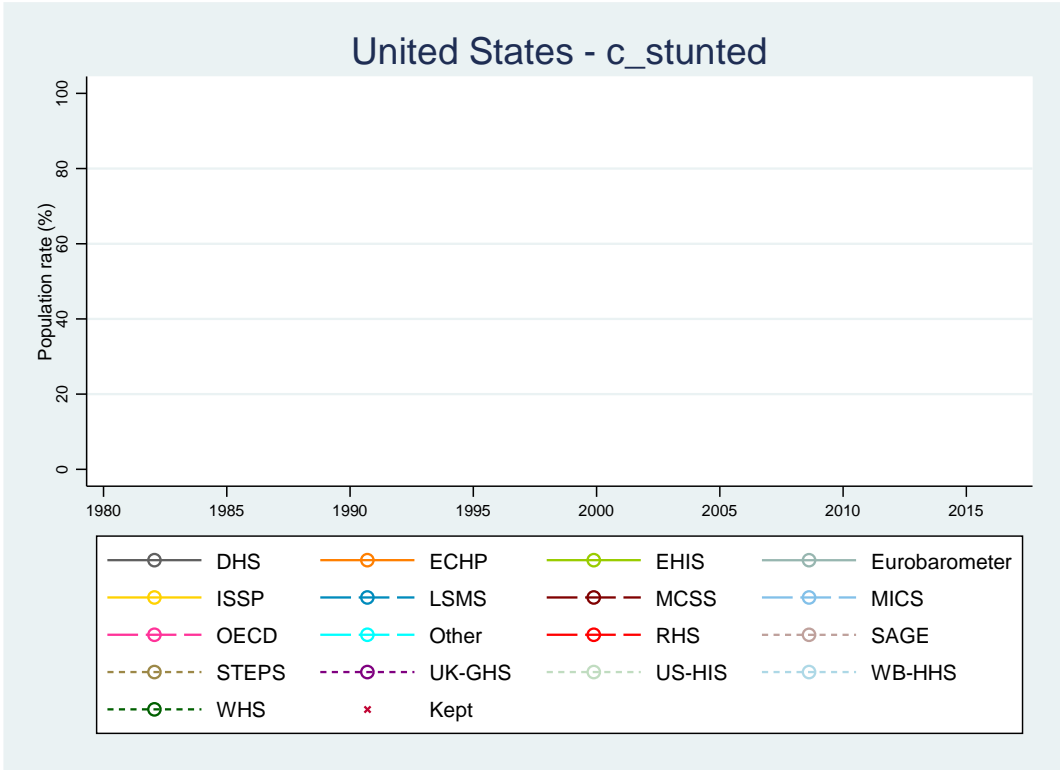
Note: see note to data table for explanation of legend.

Surveys for United Kingdom

Year	Coll.	Ref ID.	Recall period	N	Kept	Pop
------	-------	---------	---------------	---	------	-----

Note: A note.

United States



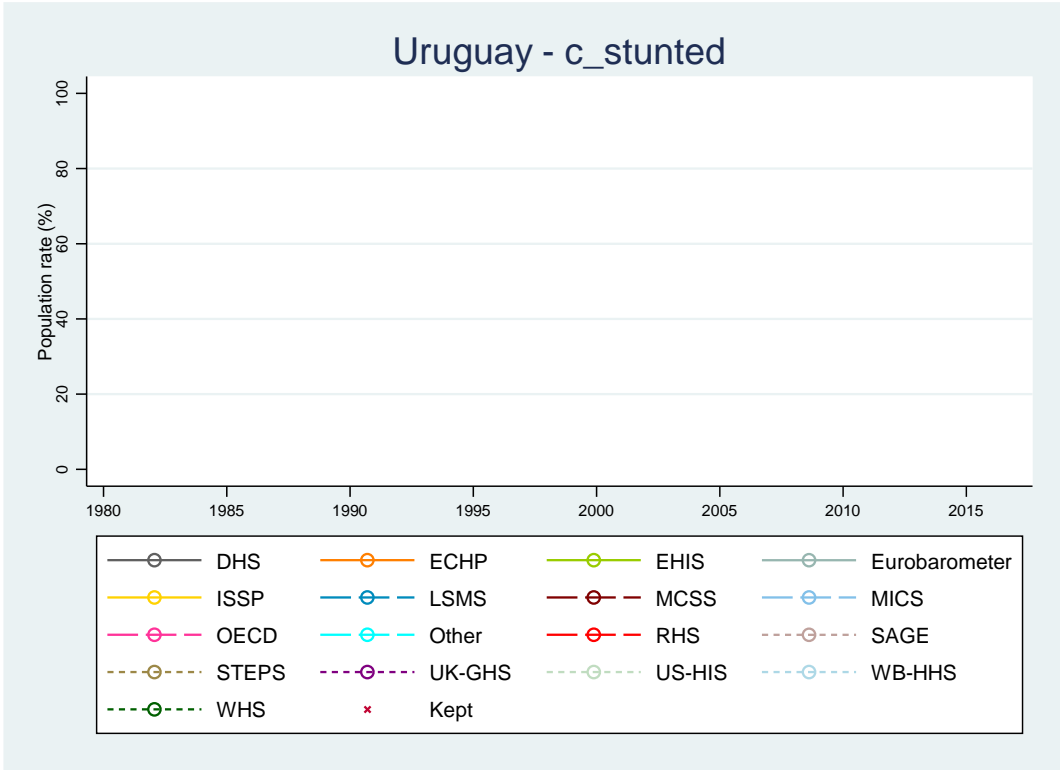
Note: see note to data table for explanation of legend.

Surveys for United States

Year	Coll.	Ref ID.	Recall period	N	Kept	Pop
------	-------	---------	---------------	---	------	-----

Note: A note.

Uruguay



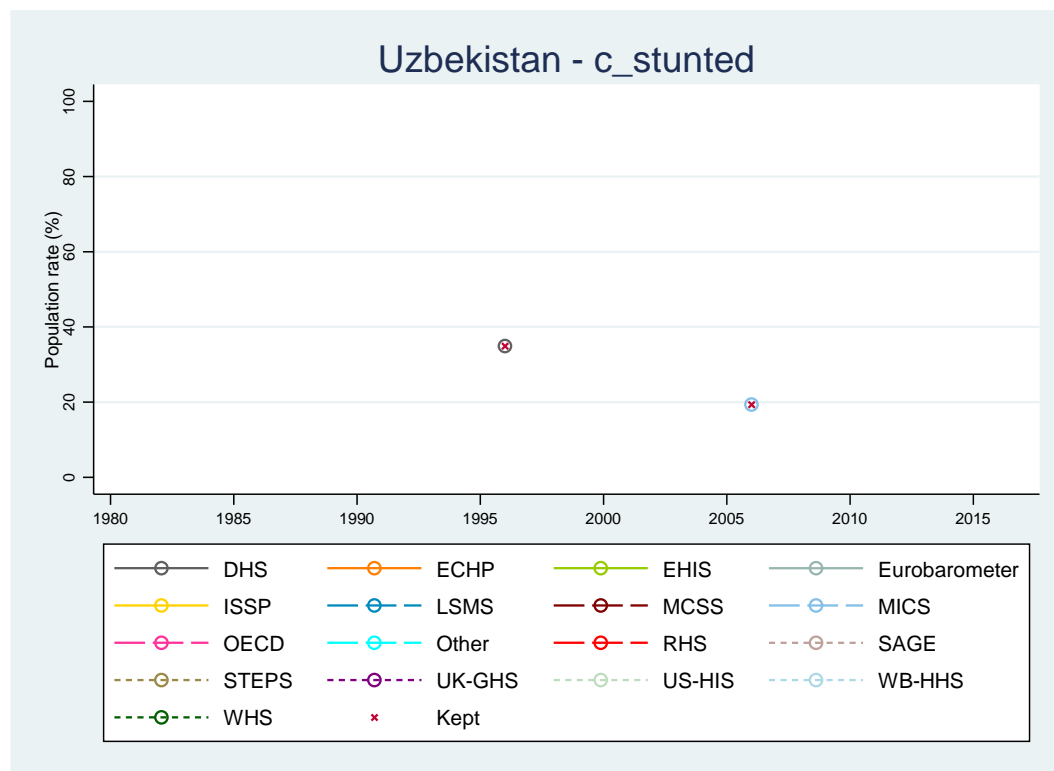
Note: see note to data table for explanation of legend.

Surveys for Uruguay

Year	Coll.	Ref ID.	Recall period	N	Kept	Pop
------	-------	---------	---------------	---	------	-----

Note: A note.

Uzbekistan



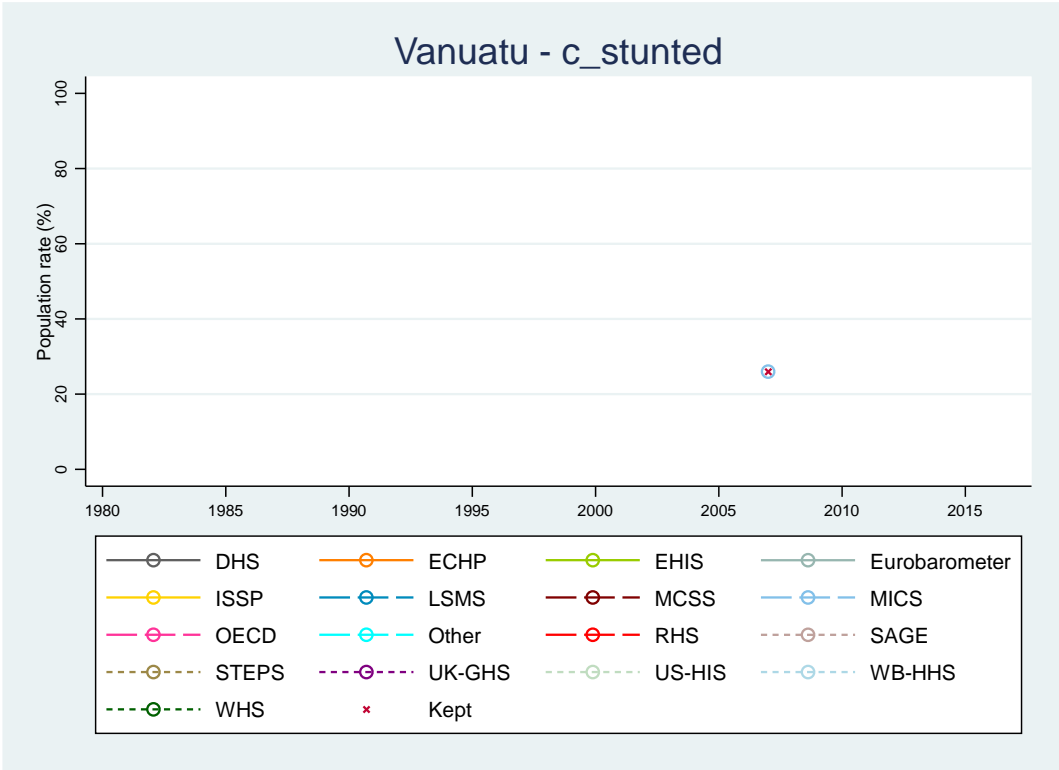
Note: see note to data table for explanation of legend.

Surveys for Uzbekistan

Year	Coll.	Ref ID.	Recall period	N	Kept	Pop
1996	DHS	UZB_1996_DHS_v01_M	.	954	1	34.92
2006	MICS	UZB_2006_MICS_v01_M	.	4833	1	19.37

Note: A note.

Vanuatu



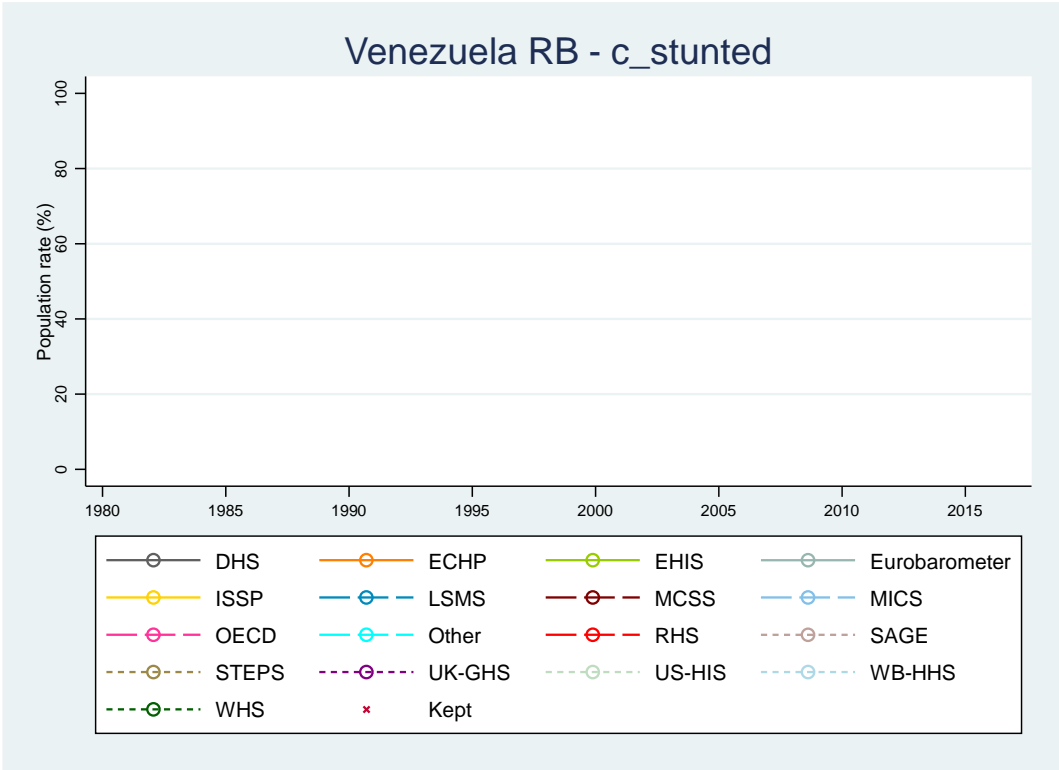
Note: see note to data table for explanation of legend.

Surveys for Vanuatu

Year	Coll.	Ref ID.	Recall period	N	Kept	Pop
2007	MICS	VUT_2007_MICS_v01_M	.	1239	1	26.00

Note: A note.

Venezuela RB

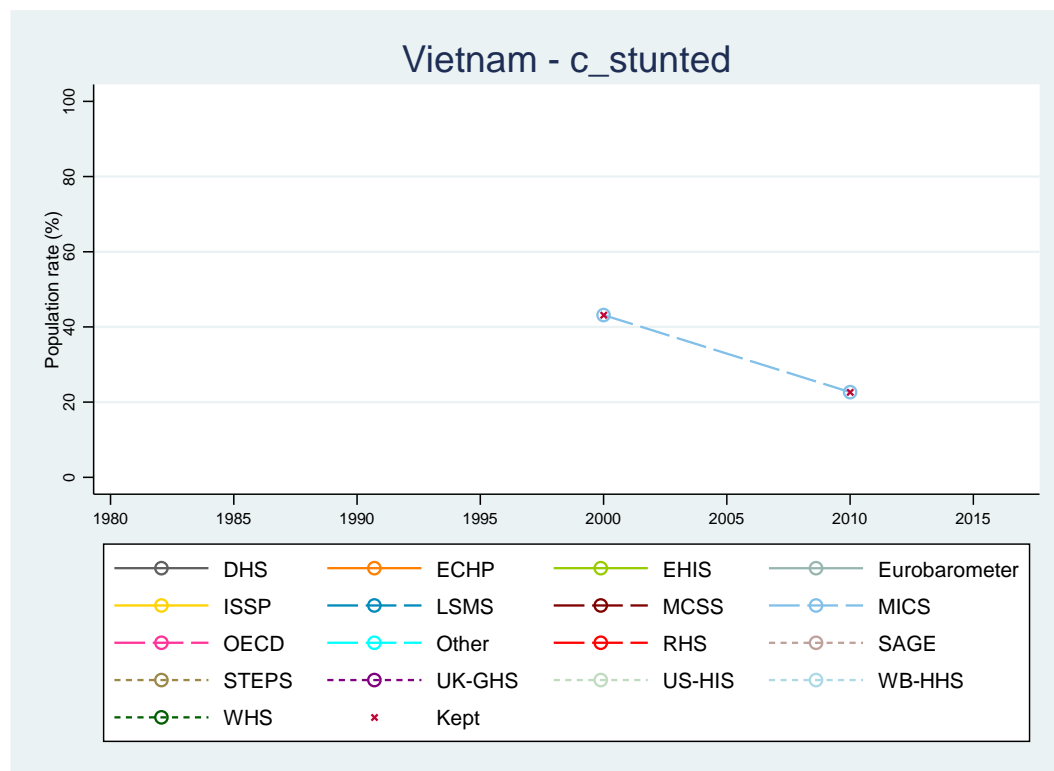


Note: see note to data table for explanation of legend.

Surveys for Venezuela RB

Year	Coll.	Ref ID.	Recall period	N	Kept	Pop
------	-------	---------	---------------	---	------	-----

Note: A note.

Vietnam

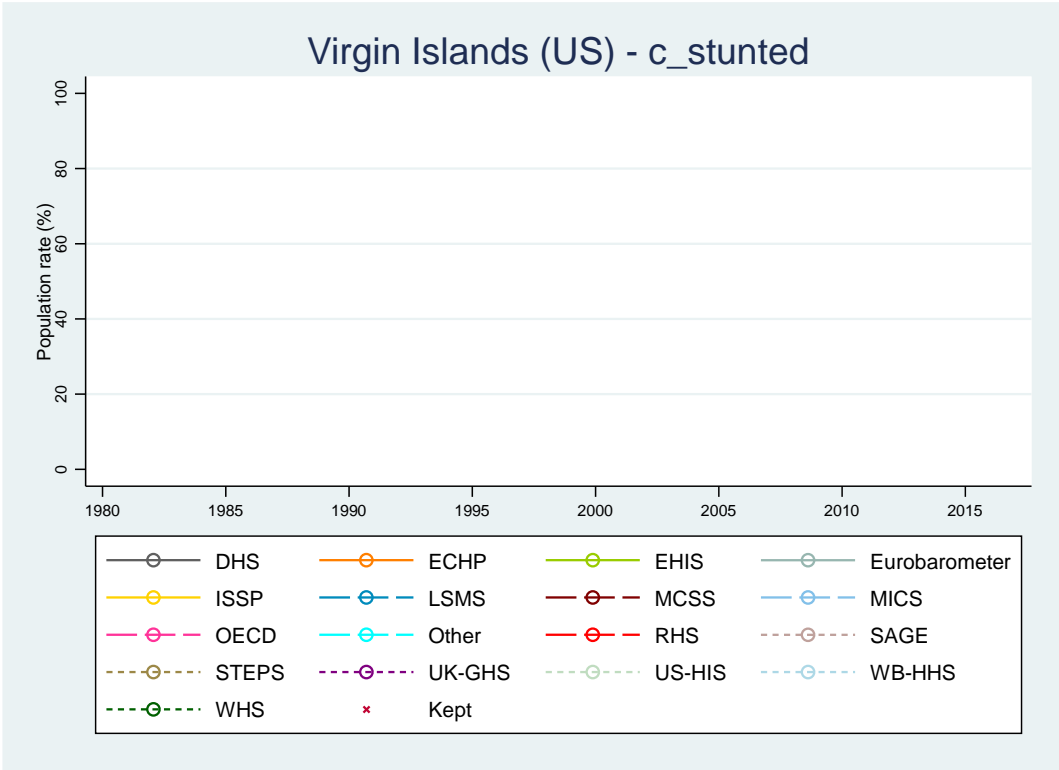
Note: see note to data table for explanation of legend.

Surveys for Vietnam

<i>Year</i>	<i>Coll.</i>	<i>Ref ID.</i>	<i>Recall period</i>	<i>N</i>	<i>Kept</i>	<i>Pop</i>
2000	MICS	VNM_2000_MICS_v01_M	.	2995	1	43.16
2010	MICS	VNM_2010_MICS_v01_M	.	3563	1	22.66

Note: A note.

Virgin Islands (US)



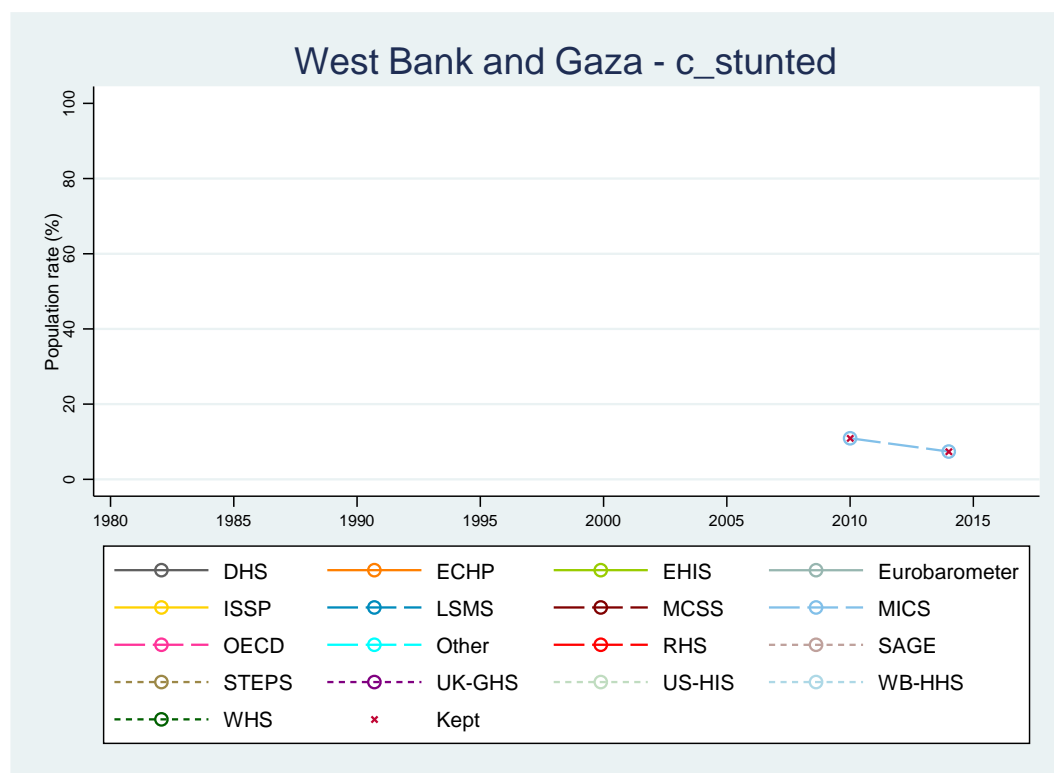
Note: see note to data table for explanation of legend.

Surveys for Virgin Islands (US)

Year	Coll.	Ref ID.	Recall period	N	Kept	Pop
------	-------	---------	---------------	---	------	-----

Note: A note.

West Bank and Gaza



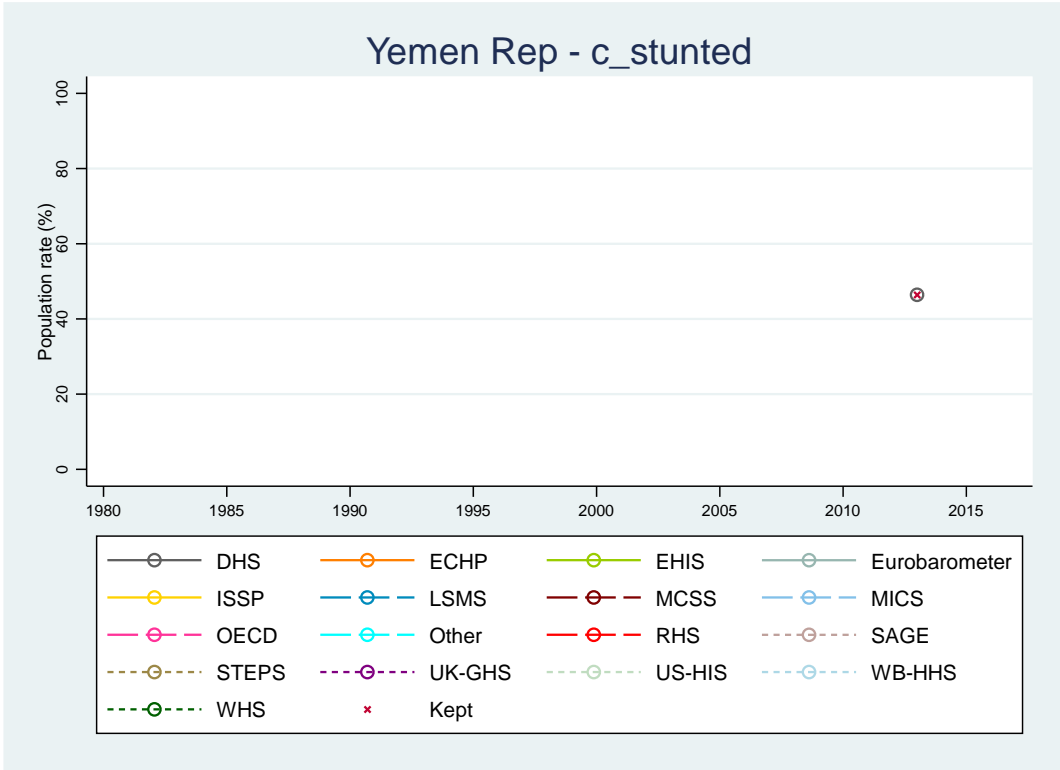
Note: see note to data table for explanation of legend.

Surveys for West Bank and Gaza

Year	Coll.	Ref ID.	Recall period	N	Kept	Pop
2010	MICS	PSE_2010_MICS_v01_M	.	9065	1	10.93
2014	MICS	PSE_2014_MICS_v01_M	.	6939	1	7.40

Note: A note.

Yemen Rep

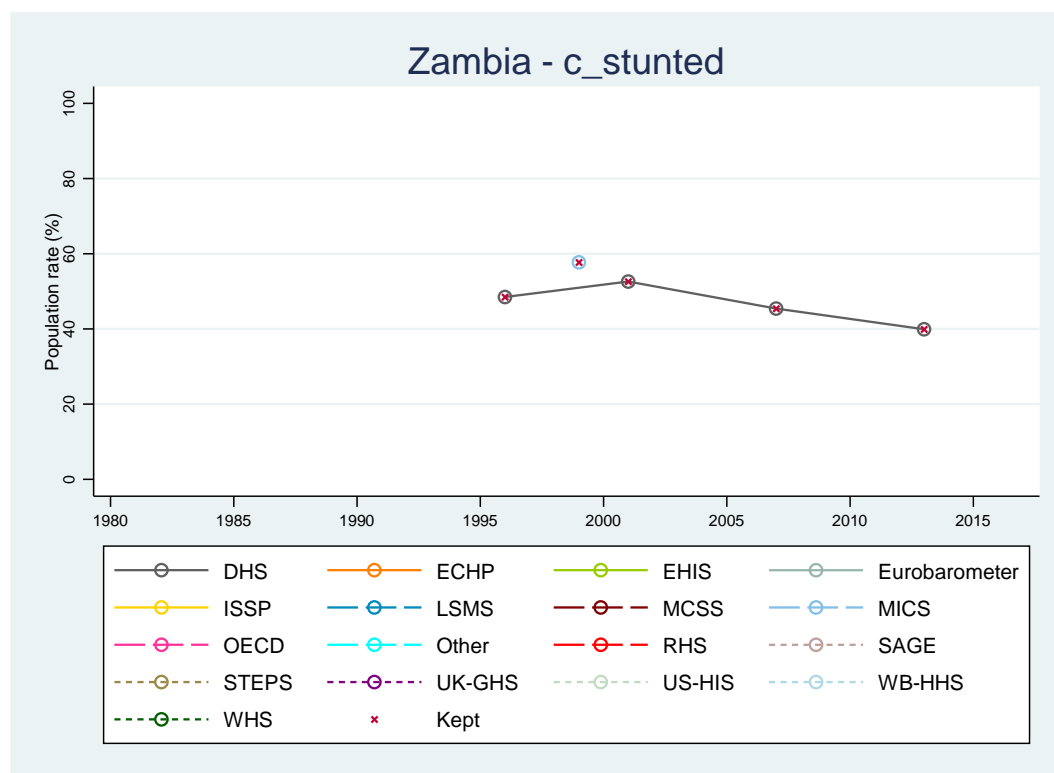


Note: see note to data table for explanation of legend.

Surveys for Yemen Rep

Year	Coll.	Ref ID.	Recall period	N	Kept	Pop
2013	DHS	YEM_2013_DHS_v01_M	.	13609	1	46.43

Note: A note.

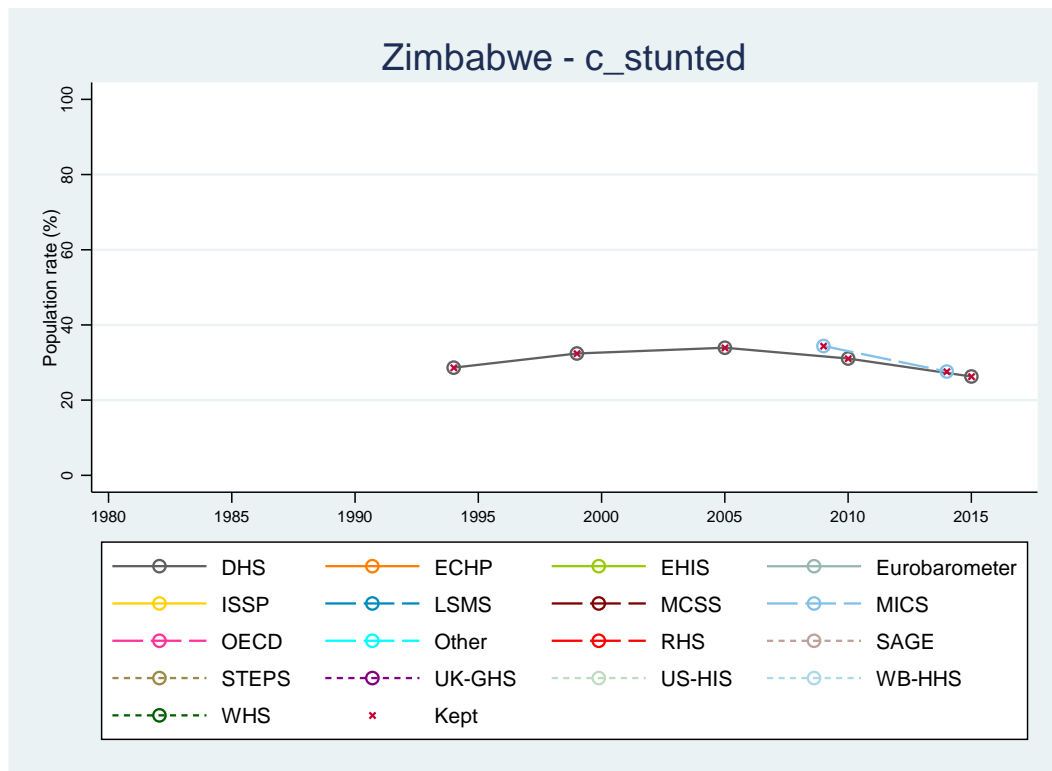
Zambia

Note: see note to data table for explanation of legend.

Surveys for Zambia

<i>Year</i>	<i>Coll.</i>	<i>Ref ID.</i>	<i>Recall period</i>	<i>N</i>	<i>Kept</i>	<i>Pop</i>
1996	DHS	ZMB_1996_DHS_v01_M	.	5517	1	48.49
1999	MICS	ZMB_1999_MICS_v01_M	.	4246	1	57.72
2001	DHS	ZMB_2001_DHS_v01_M	.	5409	1	52.60
2007	DHS	ZMB_2007_DHS_v01_M	.	5111	1	45.41
2013	DHS	ZMB_2013_DHS_v01_M	.	11385	1	39.92

Note: A note.

Zimbabwe

Note: see note to data table for explanation of legend.

Surveys for Zimbabwe

<i>Year</i>	<i>Coll.</i>	<i>Ref ID.</i>	<i>Recall period</i>	<i>N</i>	<i>Kept</i>	<i>Pop</i>
1994	DHS	ZWE_1994_DHS_v01_M	.	2097	1	28.64
1999	DHS	ZWE_1999_DHS_v01_M	.	2636	1	32.40
2005	DHS	ZWE_2005_DHS_v01_M	.	3896	1	33.94
2009	MICS	ZWE_2009_MICS_v01_M	.	6215	1	34.40
2010	DHS	ZWE_2010_DHS_v01_M	.	4284	1	31.07
2014	MICS	ZWE_2014_MICS_v01_M	.	9549	1	27.61
2015	DHS	ZWE_2015_DHS_v01_M	.	4895	1	26.30

Note: A note.