

UOG0623001

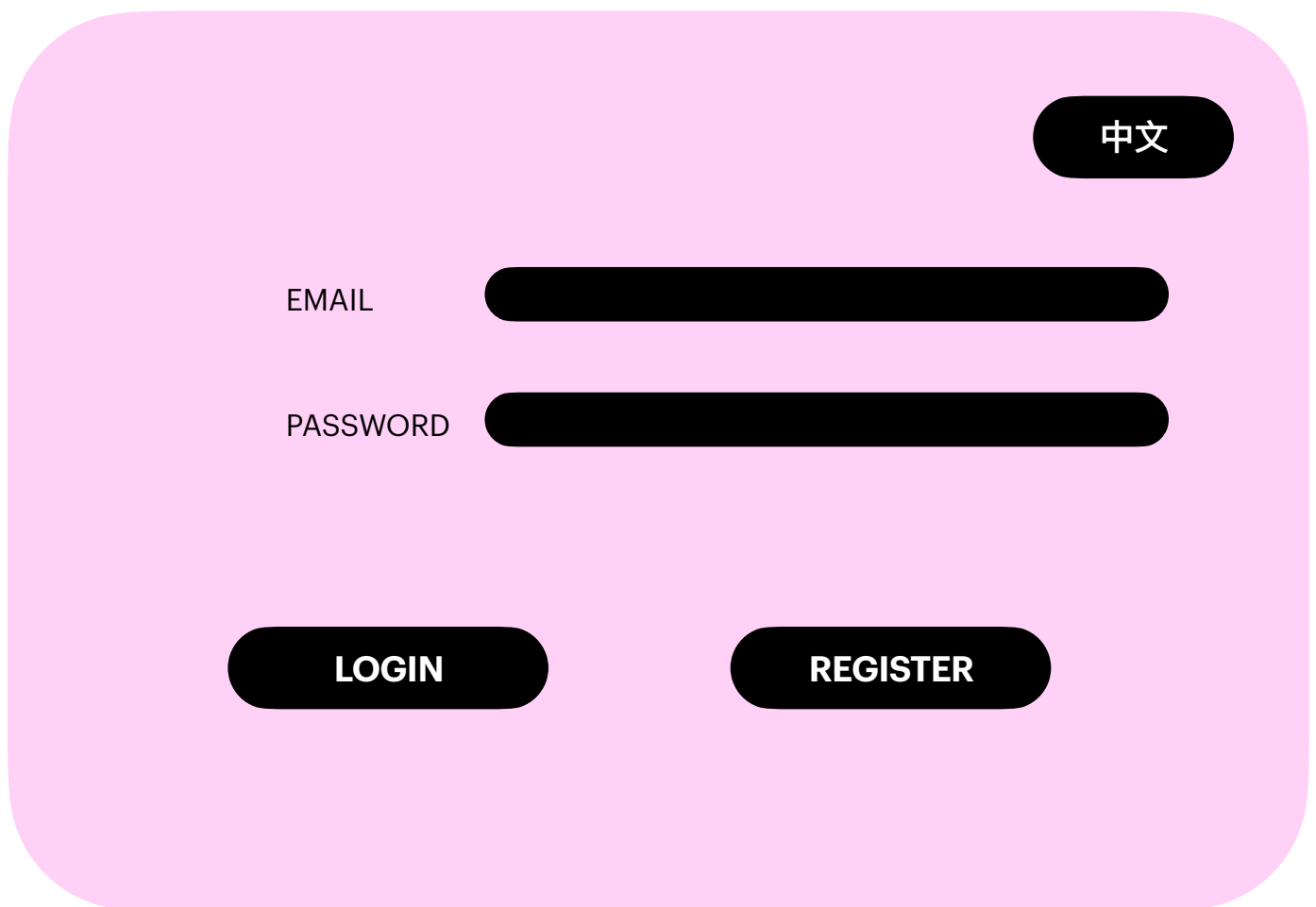
**ICT1411 - OBJECT ORIENTED PROGRAMMING**

# **UI - DESIGNS**

# **SOCIAL MEDIA**

# **APP**

## LOGIN PAGE



A UI mockup of a login page. It features a light pink rounded rectangle background. In the top right corner, there is a black rounded button with the white text '中文'. Below this, on the left, are the labels 'EMAIL' and 'PASSWORD' in a dark grey font. To the right of each label is a black rounded rectangular input field. At the bottom of the pink area, there are two black rounded buttons with white text: 'LOGIN' on the left and 'REGISTER' on the right.

In this UI , user can login to System

**LOGIN**

Login Button - using registered email and password user can login to system

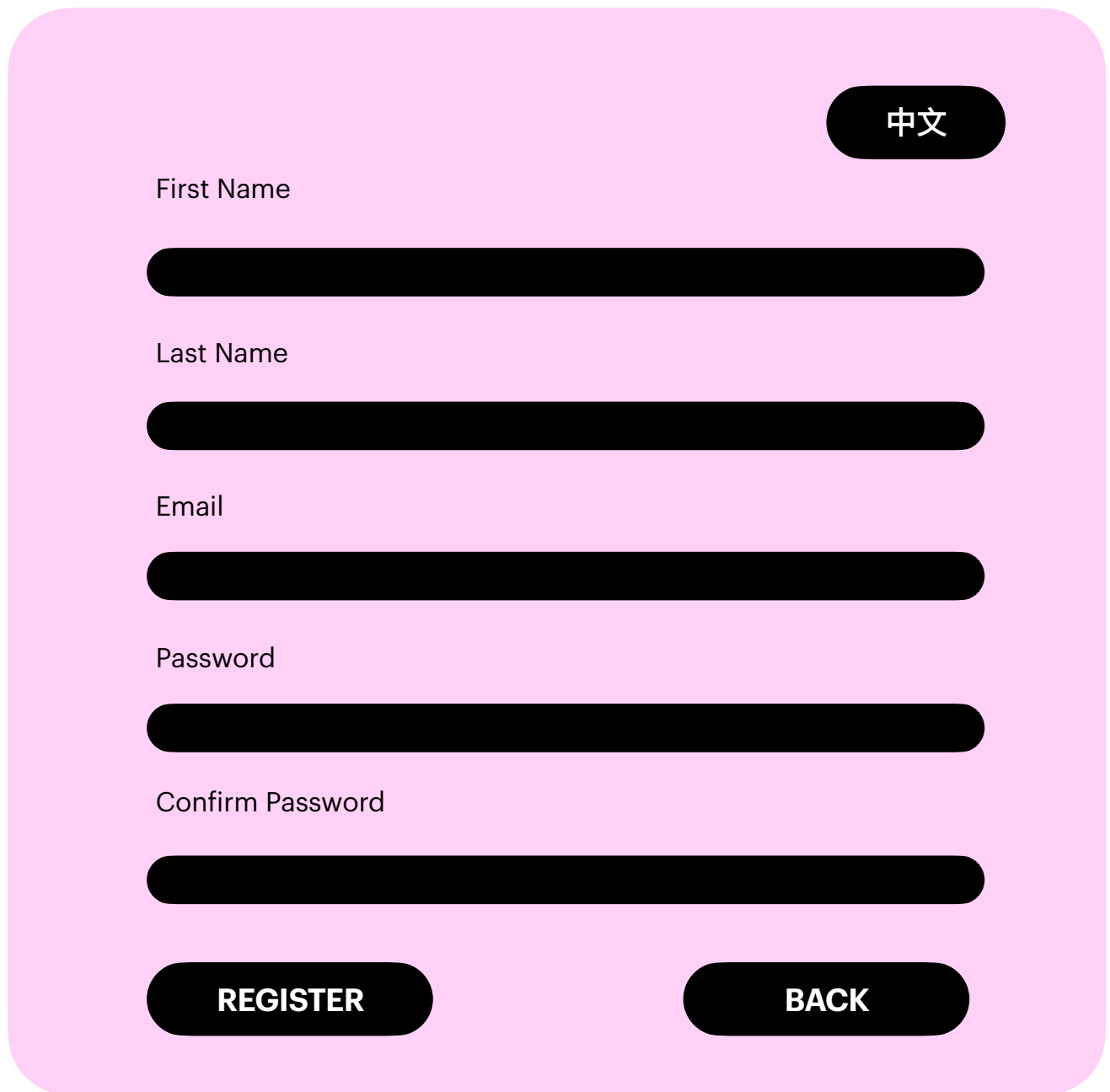
**REGISTER**

If user don't have an account by using this button user can go to register page and register

**中文**

By using this user can switch languages / English to Chinese and Chinese to English

## REGISTER UI



The image shows a registration form on a light pink background. At the top right is a dark blue button with the text '中文'. Below it are five input fields, each with a label to its left: 'First Name', 'Last Name', 'Email', 'Password', and 'Confirm Password'. Each input field is a dark blue rounded rectangle. At the bottom are two dark blue buttons: 'REGISTER' on the left and 'BACK' on the right.

中文

First Name

Last Name

Email

Password

Confirm Password

REGISTER

BACK

In this UI , user can registered to the system and by using given information user can be able to login to the system as registered user.

**BACK**

Back button is to back to user page

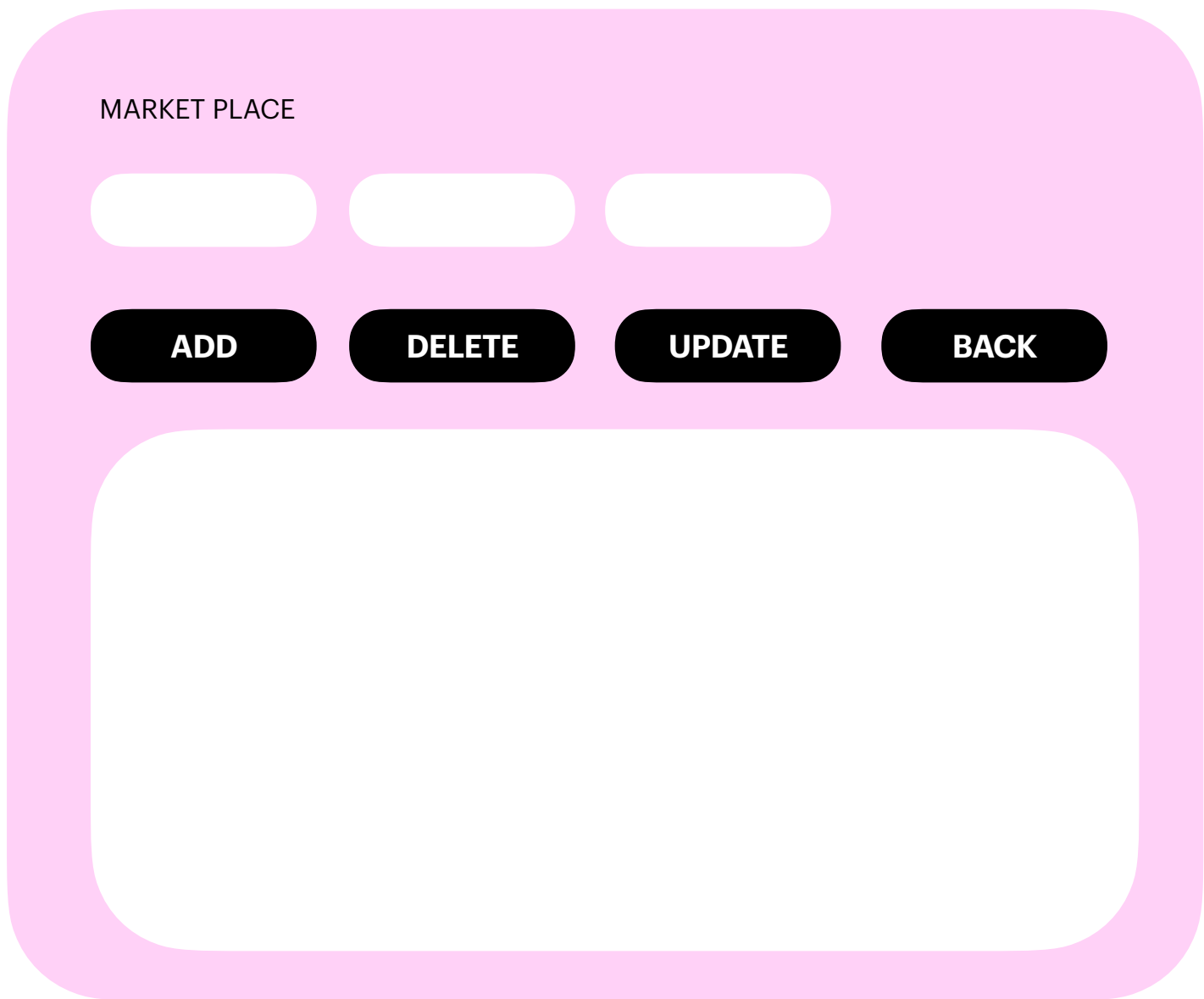
## HOME UI



IN THIS UI user can post thoughts and access to marketplace and community

<b>MARKET</b>	Access to marketplace
<b>COMMUNITY</b>	Access to community
<b>BACK</b>	Back to login UI

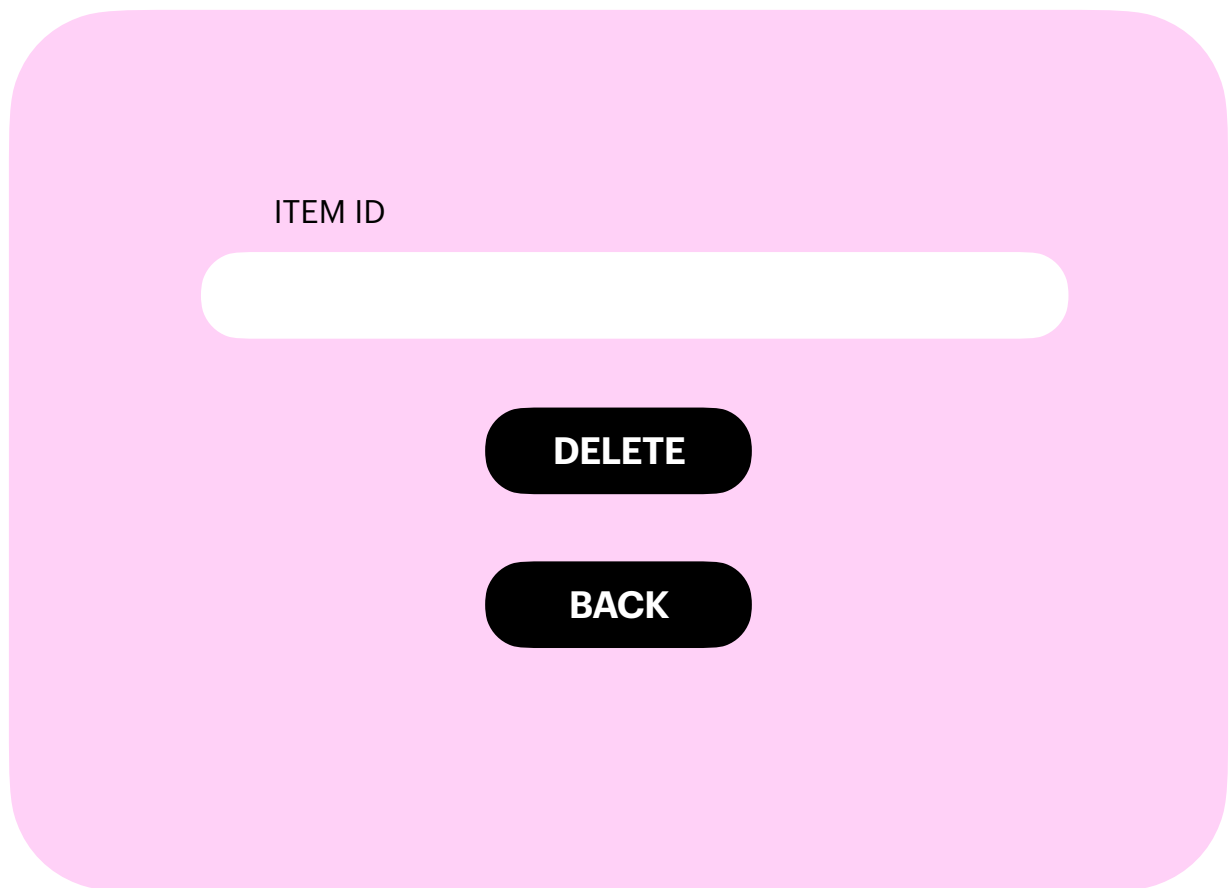
## MARKET PLACE UI



In this UI user can sell items , delete items, update items

<b>ADD</b>	ADD ITEM
<b>DELETE</b>	DIRECT TO DELETE UI
<b>UPDATE</b>	DIRECT TO UPDATE UI
<b>BACK</b>	DIRECT TO HOME UI

## DELETE UI

A pink rounded rectangle containing a form. At the top, the text "ITEM ID" is centered above a white rounded rectangular input field. Below the input field, there are two black rounded rectangular buttons stacked vertically. The top button is labeled "DELETE" and the bottom button is labeled "BACK" in white capital letters.

ITEM ID

**DELETE**

**BACK**

BY INSERTING ITEM ID USER CAN DELETE ITEM

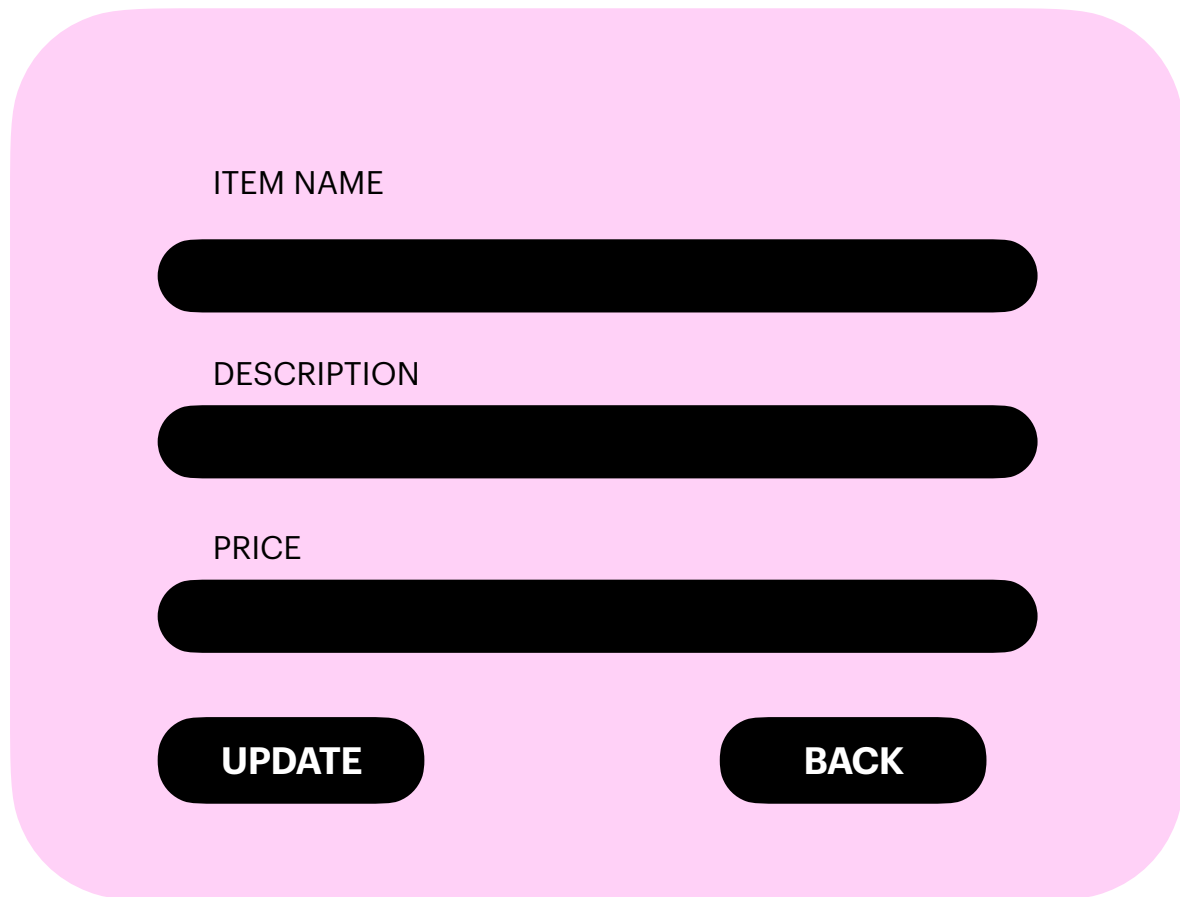
**DELETE**

DELETE ITEM

**BACK**

DIRECT TO MARKET UI

## UPDATE UI

A pink rounded rectangle containing a form for updating an item. It has three input fields labeled 'ITEM NAME', 'DESCRIPTION', and 'PRICE', each followed by a black rounded rectangle representing the input area. At the bottom, there are two black rounded buttons labeled 'UPDATE' and 'BACK'.

ITEM NAME

DESCRIPTION

PRICE

**UPDATE** **BACK**

**UPDATE**

UPDATE ITEM

**BACK**

DIRECT TO MARKET UI

## COMMUNITY UI



IN THIS UI USER BE ABLE TO JOIN COMMUNITY BY SEARCHING OR JOIN TO A COMMUNITY BY POPULAR COMMUNITIES AREA.

**CREATE**

CREATE BUTTON WILL CREATE A COMMUNITY AND THE CREATOR WILL GAIN ADMIN PRIVILEGE OF THE COMMUNITY

**BACK**

BACK BUTTON DIRECT TO HOME UI