

mada
ecommerce
merchant

Our logo is the centerpiece of our visual brand identity. It is the asset by which our brand is recognized, and the familiar sign of our presence in Saudi Arabia.

Our logo is made up of two elements: a symbol and wordmark.

Our logo is only available in dual language.

Logo



Symbol

Wordmark

Our logo proportion is:
Width equal three times the Height as
shown

1X3




Sometimes, we may need to use our symbol only, without the accompanying wordmark. It is important we only do this rarely and for well understood reasons.

We should only use the symbol alone when there is not sufficient space or a correctly proportioned area to use the full logo including the wordmark.

We should only use the symbol alone in contexts where the mada brand is already clear, ie the full logo including the wordmark is nearby.

Another situation where the symbol may be used alone might be an iPhone icon, or similar UI situation. This would be due to the size and proportion available.



Symbol

Important note:

These are the only color variations acceptable in all cases.

- mada emblem with black wordmark to be used on white/ transparent or light color background
- mada emblem with white wordmark to be used on black or dark color background
- In case of single color requirement both mada amblem and wordmark together should show in white on dark color background or black on light color background

01. Color with black wordmark



02. Color with white wordmark



03. Single color

Always use approved master artwork,
never alter or recreate our logo.

Here are examples of things to avoid
when using our logo.

DO NOT add any effects



DO NOT alter the proportions



DO NOT alter the spatial relationship



DO NOT alter the scale of individual elements



DO NOT rotate (other than 90°)



DO NOT change the color



DO NOT distort the logo



Minimum size

mada logo must not appear under any circumstances smaller than 60px

Logo Variations

There is only on logo for mada universal for all formats and languages

It is strictly not allowed to use Arabic only or English only logo

It is srictly not allowed to flip mada logo in case of vertical use



- mada wordmark always in small letters
- mada card can be also referred to as mada debit card. It is strictly not allowed to referr it to mada account or mada credit
- It is NOT allowed to present mada logo in a white box



mada logo with white wordmark



mada logo with black wordmark



mada logo with white background

General rules for mada logo placement

The grey boxes represents the merchant webiste guidelines.

The blue boxes represents mada logo guidelines for clear space.

- In case of mada clear space smaller than merchant clear space mada logo should remain inside the grey zone
- In case of mada clear space bigger than merchant clear space mada logo should be resised to maintain the correct clear space from other logos

In case payment options are exposed in the login / landing pages of the merchant e-store, mada logo must appear as well.

mada clear space < merchant clear space



mada clear space = merchant clear space



mada clear space > merchant clear space



General rules for mada logo placement

mada logo must show first of the list on the merchant landing page

- First from right to left on Arabic page
- First from left to right on English page

mada logo must NOT appear in the center of two other check options

mada logo must NOT be placed in a white box in case of colored background (refer to mada brand guidelines)

It is NOT allowed in any circumstances to show mada logo smaller than the bank's logo or other checkout schemes logos.



Merchant/ Service Provider Checkout Page

There are two ways to present mada online as payment method on merchant's checkout page. The ways are the following:

1. In case of standalone format for each checkout method, mada should take the first place from top (on both English and Arabic merchant website pages)
2. In case of multiple card schemes showing together in one tab, mada should come first in the list.
 - First from right to left on Arabic page
 - First from left to right on English page

mada logo and all partnering scheme should be always exposed in the checkout page with the latest approved logos for E-commerce.

1. Standalone as payment method:

Payments method

☒ mada bank card

☐ SADAD Account

☐ Credit card

Once mada card number typed, it is mandatory to show mada logo in this field (as shown)

Card Number
* * * * * 0 0 0 0
Enter mada card number witch consists of 16 digit

Cardholder name

Expiration Date
Month Year
Enter the expiration Dateas mentioned on the card

(CWW/CVC)
Enter the (CWW/CVC) witch consists of 3 digit

2. Combined card schemes as payment method:

Card Type
CSA mada VISA

Card Number
* * * * * 0 0 0 0
Enter mada card number witch consists of 16 digit

Cardholder name
Enter cardholder name as mentioned on the card

Expiration Date
Month Year
Enter the expiration Dateas mentioned on the card

(CWW/CVC)
Enter the (CWW/CVC) witch consists of 3 digit

Once mada card number typed, it is mandatory to show mada logo in this field (as shown)

Card Number
CSA mada * * * * * 0 0 0 0
Enter mada card number witch consists of 16 digit

Cardholder name
Enter cardholder name as mentioned on the card


Expiration Date
Month Year
Enter the expiration Dateas mentioned on the card

(CWW/CVC)
Enter the (CWW/CVC) witch consists of 3 digit


3D security page verified by Visa or MasterCard


Bank and mada logo must be placed on the top left side of the page would be approx. 50 pixel high, and no more than 190 pixels wide

3D Secure logo – Verified by VISA / MasterCard Secure Code



Bank
Logo



Verified by


To continue with your transaction please enter one time passcode sent to your mobile number or email address and click submit

Transaction Details

Merchant Name : XXXXXXXXXXXXX

The amount : 0000000

Last four digit of mada card : *****0000

OTP : ****

[Click here to receive another code](#)

Submit

[Exit](#)

- 1 No mada in capitale letters.
- 2 mada crad (بطاقة مدى البنكية) can be referred to as mada debit cards. It is strictly not allowed to referd to it as the following:
 - mada account - mada credit
 - الحسم المباشر - الخصم المباشر
- 3 mada logo and all partnering scheme should be exposed in the checkout page with the latest approved logos for ecommerce.
- 4 In case payment options are exposed in the login / landing pages of the merchant e-store , mada logos shall be there too.
- 5 mada logo must be bigger or equal than bank's logo.
- 6 mada logo must be the one with either black wordmark or white wordmark. Logo of white background is not allowed.