


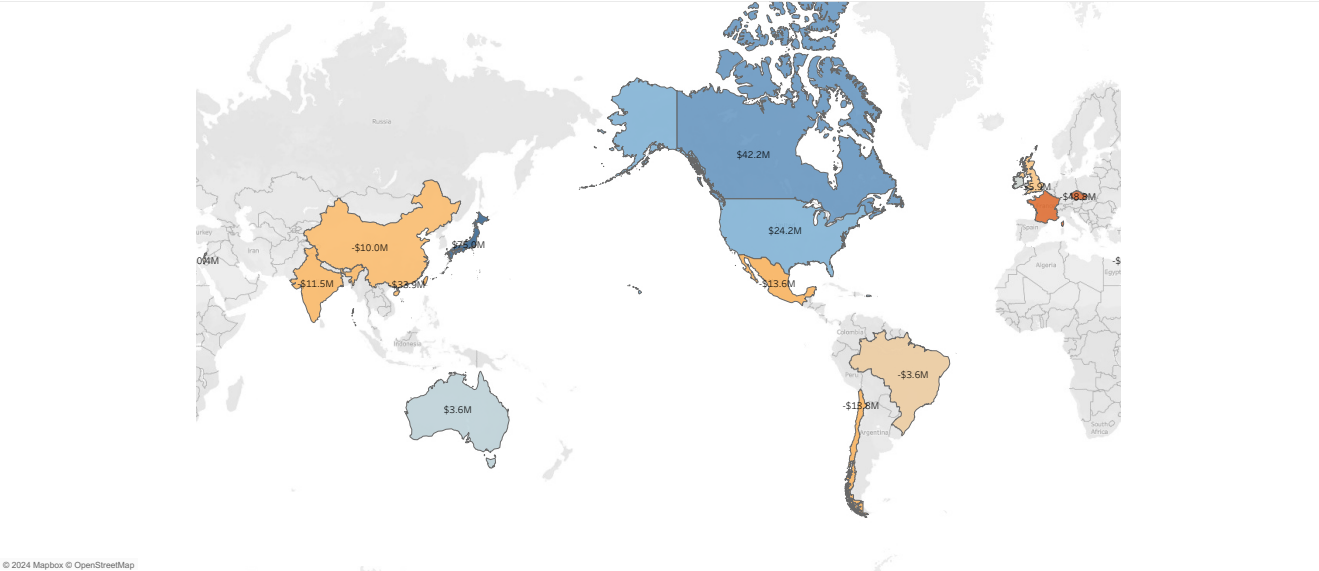
Gross Revenue

Genre	Release Date		Gross Revenue	
	2015	Grand Total		
Action	3,555,610,230	3,555,610,230	63,384	4B
Adventure	2,007,328,793	2,007,328,793		
Animation	173,135,392	173,135,392		
Biography	542,150,255	542,150,255		
Comedy	1,033,910,451	1,033,910,451		
Crime	61,102,353	61,102,353		
Documentary	63,384	63,384		
Drama	828,386,750	828,386,750		
Fantasy	52,200,504	52,200,504		
Horror	168,213,184	168,213,184		
Mystery	79,156,851	79,156,851		
Sci-Fi	22,331,028	22,331,028		
Grand Total	8,523,589,175	8,523,589,175		

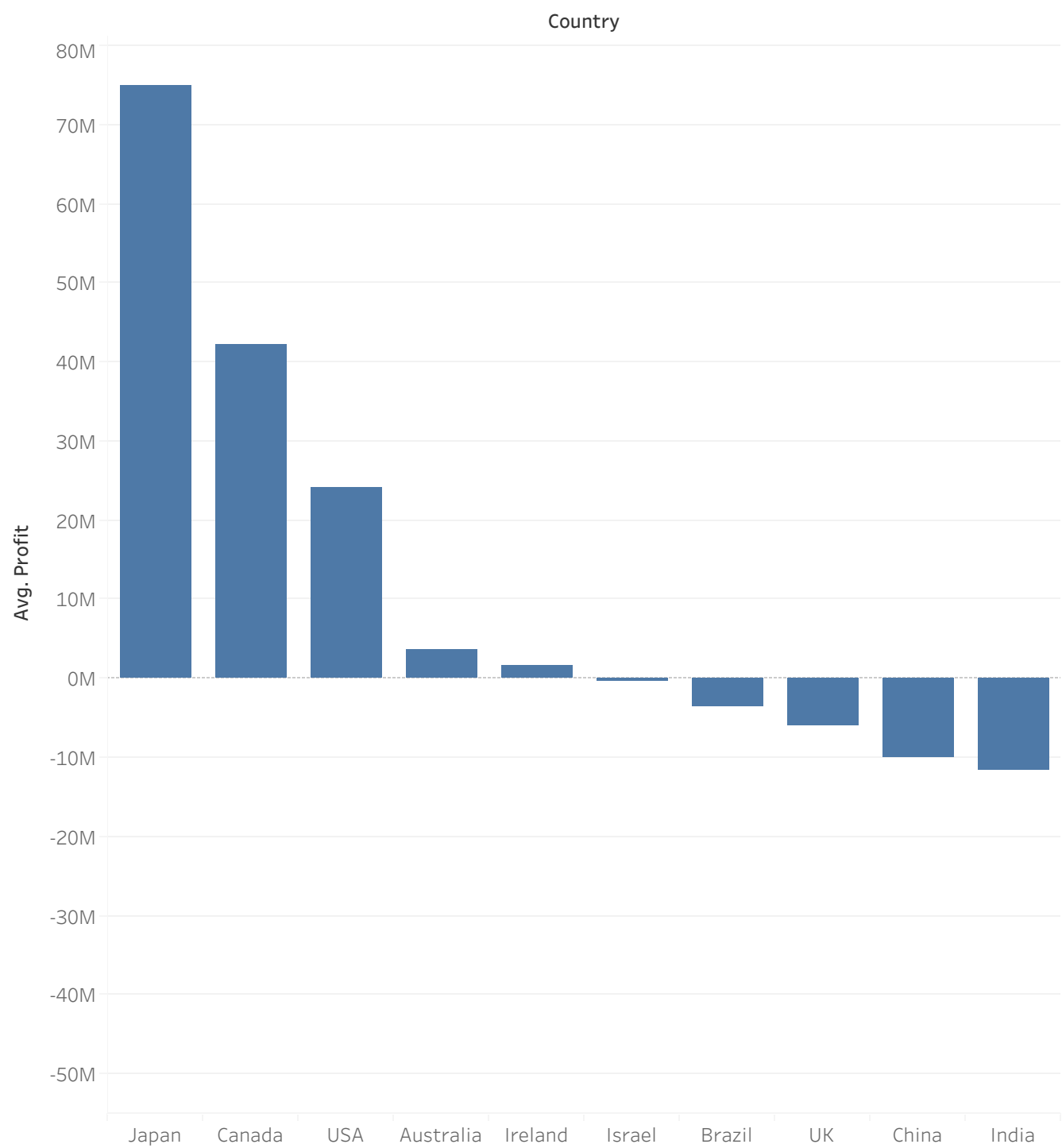
Gross Revenue(%)

Genre	Release Date		% of Total Gross Reven..	
	2015	Grand To..		
Action	41.71%	41.71%		0.00%41.71%
Adventure	23.55%	23.55%		
Animation	2.03%	2.03%		
Biography	6.36%	6.36%		
Comedy	12.13%	12.13%		
Crime	0.72%	0.72%		
Documentary	0.00%	0.00%		
Drama	9.72%	9.72%		
Fantasy	0.61%	0.61%		
Horror	1.97%	1.97%		
Mystery	0.93%	0.93%		
Sci-Fi	0.26%	0.26%		
Grand Total	100.00%	100.00%		

Avg. Profit by Country - Geographic Map



Avg. Profit by Country - Bar Graph



Avg. Profit by Country - Bar Graph

