

# CSC726 Lab2

## Particle Simulation Part 1

Ziqin Chen, Ziji Zhang

### 1. Complexity of Naive Way for serial.cpp

According to the “autograder.cpp”, the naive way to simulate particles in serial has complexity of  $O(n^2)$ .

Number of particles	Time(sec)
100	0.026495
200	0.098828
400	0.379047
800	1.49779
1600	5.95669
3200	23.9752

Serial code is  $O(n^{slope})$ .

Slope estimates are : 1.899200, 1.939385, 1.982387, 1.991676, 2.008960.

Slope estimate for line fit is: 1.966593.

The estimate complexity is  $O(n^2)$  according to those records, which is common for serial algorithm but not satisfying.

### 2. Complexity of our improved serial.cpp

Number of particles	Time(sec)
100	0.010995
200	0.023029
400	0.050661
800	0.108105
1600	0.234276

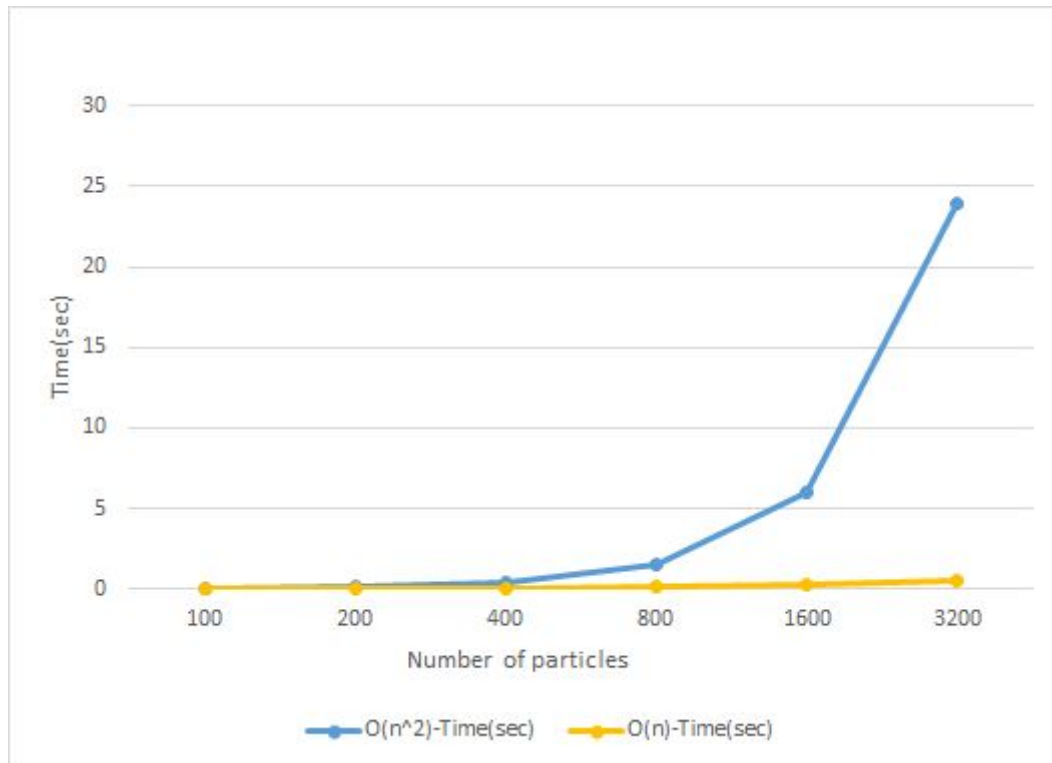
3200	0.558938
------	----------

Serial code is  $O(n^{slope})$ .

Slope estimates are : 1.066604, 1.137424, 1.093486, 1.115776, 1.254479

Slope estimate for line fit is: 1.127782

The estimate complexity is  $O(n)$  according to those records.



In the native version of serial.cpp, for each particle in each time step, we need to calculate the forces on that particle and check for the interaction radius from all other particles in the system. But most comparisons are outside interaction range, so it's a good idea to divide the particles into several equal sized bins and then we will only check particles that belongs to its neighbor bins.

In our improved serial.cpp, we create a 2D vector for the bins and in every time step, we will push all the particles into its corresponding bins based on the calculation of  $x$  and  $y$ . And then we compare all the particles in neighbor bins (including this bin) with this specific particle itself and call **apply\_force** function. Before entering the next time step, we have to resize the size of each inner vector back to be 0 in order to update the bins for particles after applying force.

By checking only neighboring bins reduces the complexity from  $O(n)$  for each particle to  $O(9d)$  where  $d$  is the average number of particles in each bin. Thus, overall complexity will be reduced from  $O(n^2)$  to  $O(9dn)$ . Since density in this program is uniform and constant, we can consider this  $d$  to be a tiny constant so that our final complexity is  $O(n)$  which matches what we observed from the autograder.cpp.

### 3. Speedup and efficiency of Naive Ways for openmp.cpp

Number of particles	Number of Threads	Time(sec)
500	1	0.715909
500	2	0.822034
500	4	0.485354
500	6	0.403393
500	8	0.378766
500	11	0.401185
500	22	0.382432
500	26	0.380846
500	30	0.376698
500	32	0.400941
1000	2	3.1057
2000	4	4.02383
3000	6	5.41977
4000	8	7.11327
8000	16	17.0887
16000	32	32.4907

Strong scaling estimates are :

0.81	0.71	1.20	1.44	1.54	1.45	1.52	1.53 (speedup)
0.81	0.35	0.30	0.24	0.19	0.13	0.07	0.06 (efficiency) for
1	2	4	6	8	11	22	26 (threads/processors)

Average strong scaling efficiency: 0.27

Weak scaling estimates are :

0.81	1.54	1.45	0.19	0.14	0.11	0.08	0.03 (efficiency) for
1	2	4	6	8	11	22	26 (threads/processors)

Average weak scaling efficiency: 0.55

#### 4. Speedup and efficiency of Our openmp.cpp

Number of particles	Number of Threads	Time(sec)
500	1	0.058979
500	2	0.061174
500	4	0.03953
500	6	0.036109
500	8	0.034584
500	11	0.034749
500	22	0.032989
500	26	0.07351
500	30	0.059891
500	32	0.126884
1000	2	0.116542
2000	4	0.12243
3000	6	0.172327
4000	8	0.201554
8000	16	0.349213
16000	32	1.65673

Strong scaling estimates are :

0.96	1.49	1.63	1.71	1.70	1.79	0.80	(speedup)	
	0.96	0.37	0.27	0.21	0.15	0.08	0.03	(efficiency) for
2	4	6	8	11	22	26		threads/processors

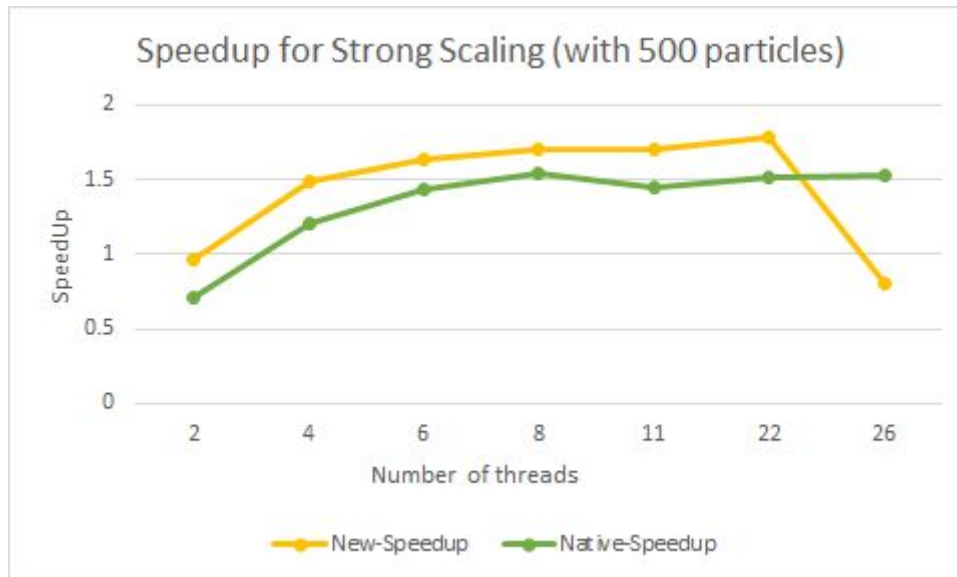
Average strong scaling efficiency: 0.30

Weak scaling estimates are :

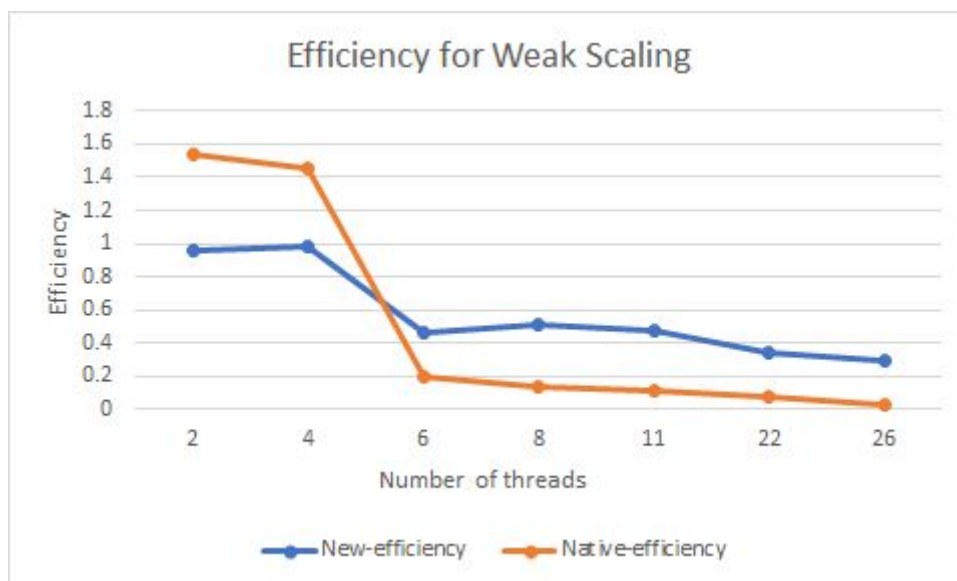
0.96	0.98	0.46	0.51	0.48	0.34	0.29	(efficiency) for
------	------	------	------	------	------	------	------------------

2 4 6 8 11 22 26 threads/processors  
Average weak scaling efficiency: 0.58

## 5. Analysis



From the graph of strong scaling, we can see that the improved openmp.cpp will give us a better speedup from 2 processors to around 22 processors. After 22 processors, the improved openmp.cpp's speedup decreased sharply, and after some points it becomes lower than the naive openmp.cpp's speedup. We assume this happens because the improved openmp.cpp will have larger cost to spawn threads compared to the cost saved by parallelization before the naive openmp.cpp will do. This point varies when the problem size changes.



From the graph of weak scaling, we can see that the improved openmp.cpp will give us a better speedup from after using 6 processors. Before we are using 6 processors, the naive openmp.cpp

has a better efficiency. We assume this happens because the problem size we used for small number of processors are small, so the cost to spawn threads and parallelize will be larger than what the parallelization saved.

## 6. Notes on improving the openmp.cpp

We parallelized our serial.cpp whose complexity is  $O(n)$  in a shared memory model by using OpenMP.

Firstly, we tried to parallelize the outermost loop for Nsteps, but we failed to deal with the shared variables **dmin**, **davg**, and **navg**, and it couldn't compile successfully. We tried several ways such as making **dmin** private, and using a reduction pragma to sum up **davg** and **navg**, but still failed. Thus, we commented out this attempt.

Secondly, we tried to parallelize the **for**-loop which is to **push\_back** each particle into its corresponding bin. The **push\_back** function can't be parallelized because if two threads are doing **push\_back** to the same vector, a segmentation fault will take place. Thus, we only parallelized the first two lines of the **for**-loop (which is calculating the row and column indices of corresponding bins), and make the **push\_back** function a critical section. However, we found the simulation time increased when we parallelized this **for**-loop. The reason should be that we only parallelize the loop by a factor of 2, but the cost to spawn the threads and critical section exceed the cost we have saved. Thus, we commented this attempt out.

Then, we parallelized the second nested **for**-loop simply by adding pragma "omp parallel for". We also did the same thing for **move** particles function and **resize** the bin vector. We make the master thread to do some final computation in the end.