

US Job Market Overview (2023)

Political Affiliation

All

Region

All

Division

All

State

All

Un

A

% of Population:
Healthy Job Market

72.0%

% of Population:
Stable Market

24.6%

% of Population:
Concerning Market

3.2%

% of Population:
Crisis Market

0.16%

People Living
in Crisis Areas

429K

Population

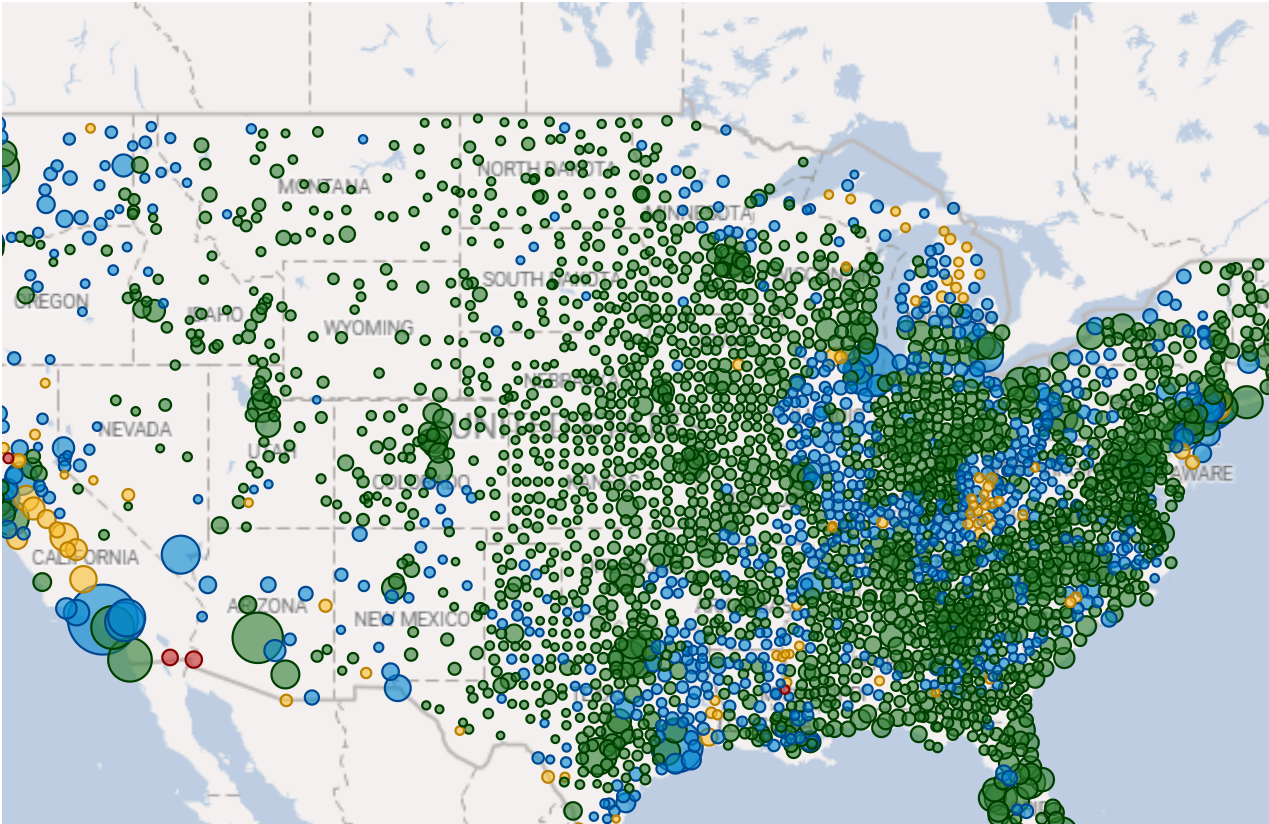
333M

Unemploy
Rate (20

3.59

US County Map: Population and Job Market Classification

Job Market Classificati... Concerning Crisis Healthy Job Market Stable



Top 3 States by Composite Index

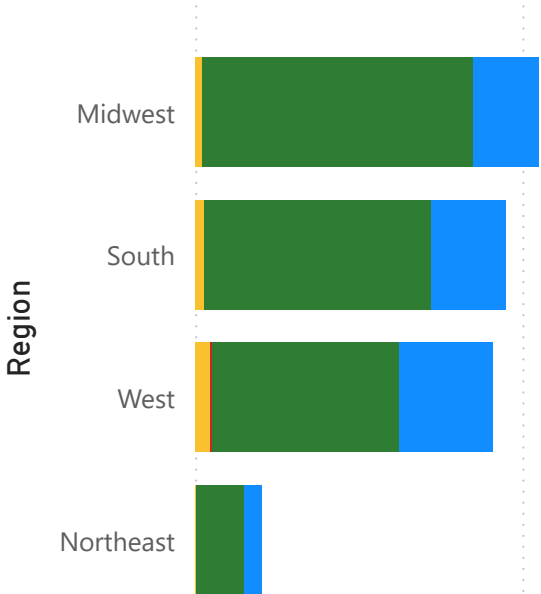
RI, DC, CT

Bottom 3 States by Composite Index

LA, MS, FL

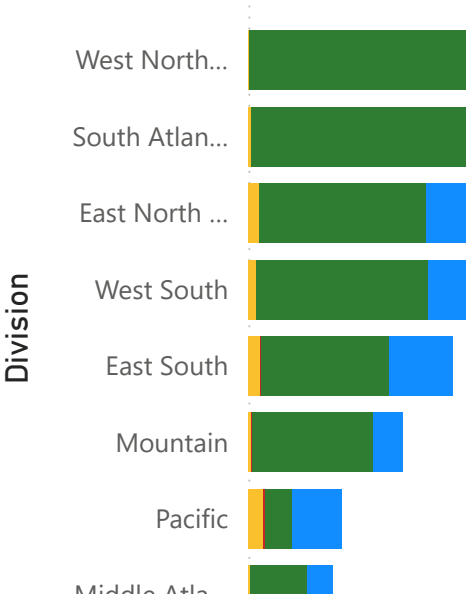
Job Market Distribution by Region

Job Market Concerning Crisis Healthy Job Market Stable



Job Market Distribution

Job Market Concerning Crisis Healthy Job Market Stable





County Index Deep Dive

Political Affiliati...
All

Region
All

Division
All

State
All

Urban vs Ru...
All

Reset



1.00

Total Weight

Bachelors

0.20



Income

0.30



Unemployed

0.25



Poverty

0.20



Pop Growth

0.05



Average
Composite Index
51.50%

% of Counties Above
Threshold
13.40%

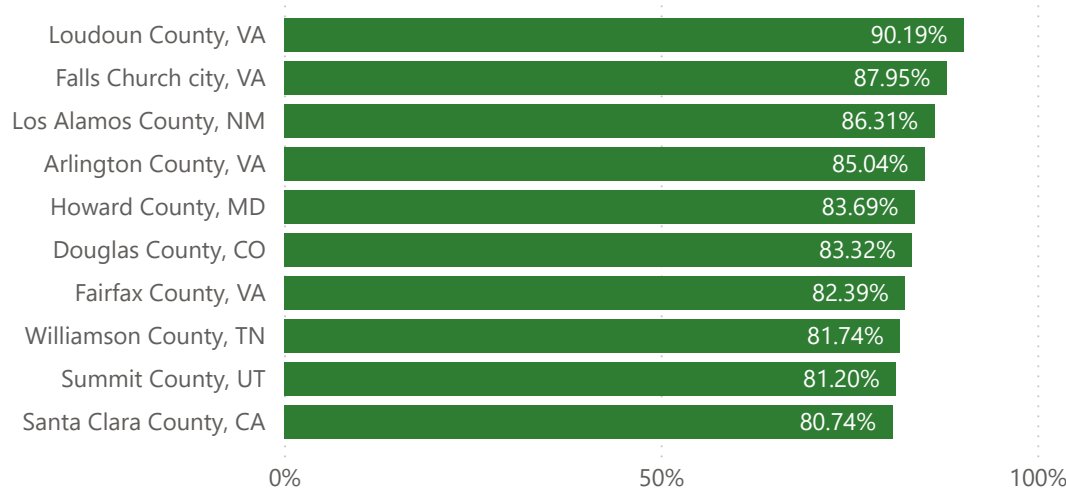
% of Counties Below
Threshold
6.85%

Top County
Loudoun County, VA
(90.19%)

Bottom County
Kusilvak Census Area,
AK (17.98%)

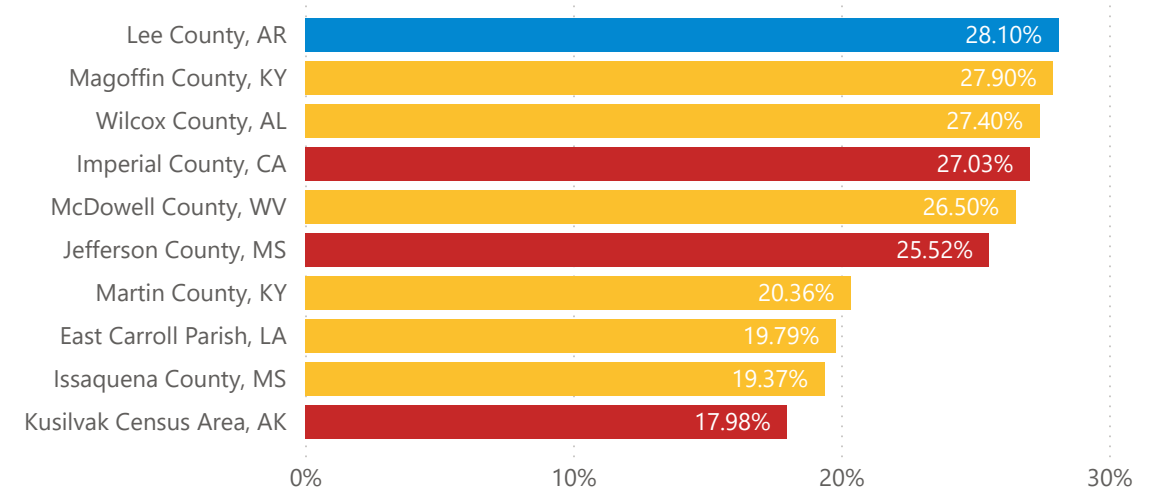
Top 10 Counties by Index

Job Market ● Healthy Job Market



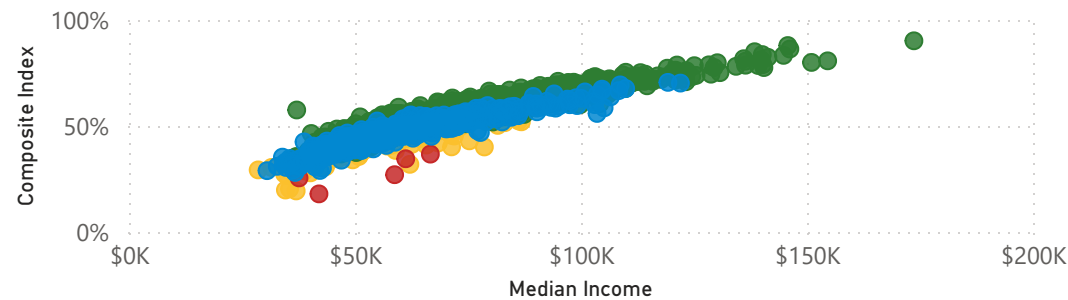
Bottom 10 Counties by Index

Job Market ● Concerning ● Crisis ● Stable



Correlation: Composite Index vs Income

Job Market ● Concerning ● Crisis ● Healthy Job Market ● Stable



Correlation: Composite Index vs Unemployment

Job Market ● Concerning ● Crisis ● Healthy Job Market ● Stable

