



# *Counterweighted Winch Stacker*

1000 lbs. and 500 lbs. capacity at 13" load center

Lift heights of 66" and 76"


Standard oversized roller bearing phenolic 6"x2" load wheels and 4"x2" steering casters

Each machine is factory proof tested to 150% of load

Forks are heavy duty 4" wide 1" thick solid steel and adjustable from 8" to 26" OD.

Optional Slip on platform available

Floor lock is standard

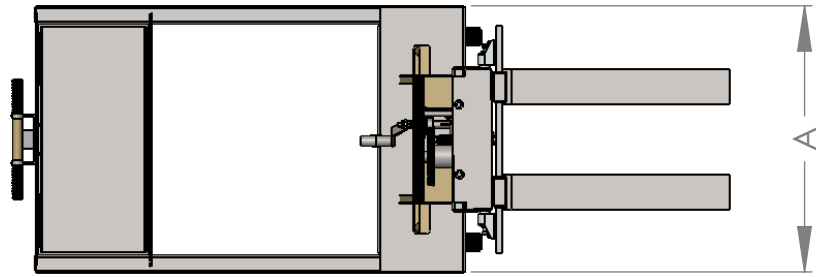


*2 year warranty on entire machine, 5 year on weldment*

P.O. Box 947 • New Philadelphia, Ohio 44663 • Phone 1-800-726-9491 • Fax 330-343-3037

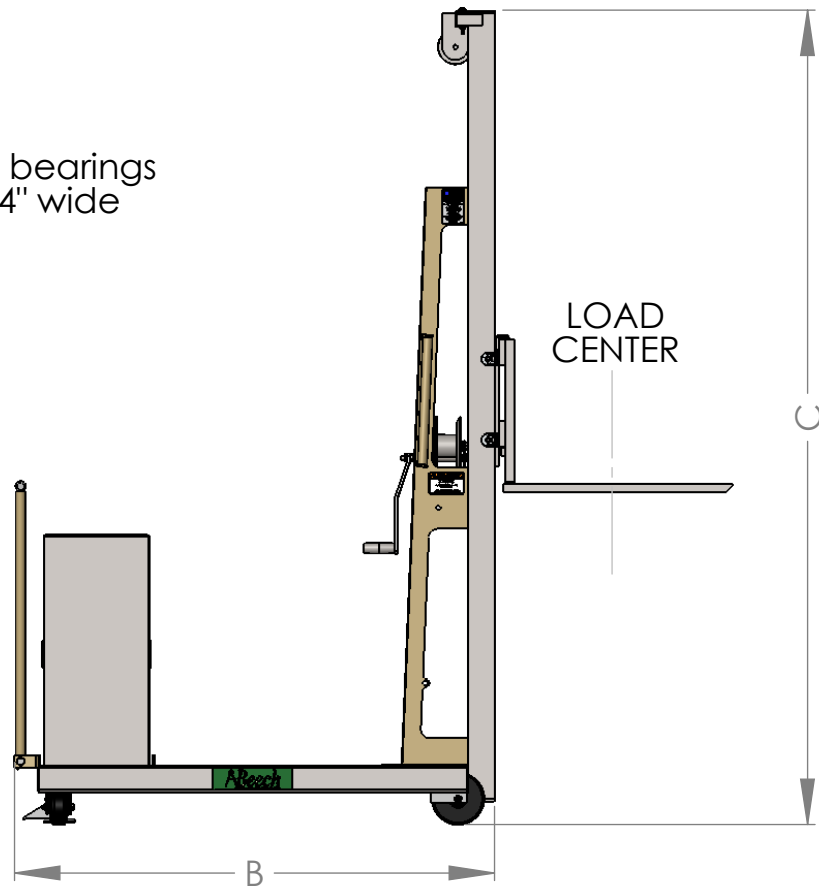
[www.beech-design.com](http://www.beech-design.com)

# Counterbalanced Winch Stackers



## All Models include:

Floor Lock  
Counterweight  
Phenolic wheels with roller bearings  
Solid steel forks - 1" thick x 4" wide



Model Numbers	Lift Capacity	Forks Raised Height	Forks Lowered Height	Load Center	Fork Length	Fork OD Min.	Fork OD Max	Overall Width Dim. A	Overall Length Dim. B	Overall Height Dim. C	Wheel Diameters		Machine Weight
											Front	Rear	
CW-6610-W	1000 Lbs	66"	1"	13"	25"	8"	26 1/2"	30 1/2"	55"	82"	6"x2"	4"x2"	1130 Lbs
CW-7610-W	1000 Lbs	76"	1"	13"	25"	8"	26 1/2"	30 1/2"	55"	92"	6"x2"	4"x2"	1140 Lbs
CW-665-W	500 Lbs	66"	1"	13"	25"	8"	26 1/2"	30 1/2"	46"	82"	6"x2"	4"x2"	1130 Lbs
CW-765-W	500 Lbs	76"	1"	13"	25"	8"	26 1/2"	30 1/2"	46"	92"	6"x2"	4"x2"	1140 Lbs

**Beech Design and Manufacturing**

**P.O. Box 947 \* New Philadelphia, Ohio 44663 \* Phone 1-800-726-9491 \* Fax 330-343-3037**

**www.beech-design.com**