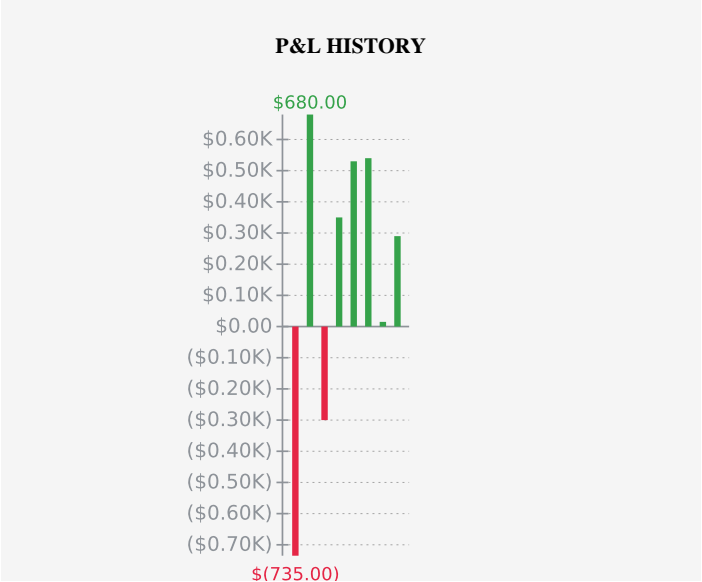
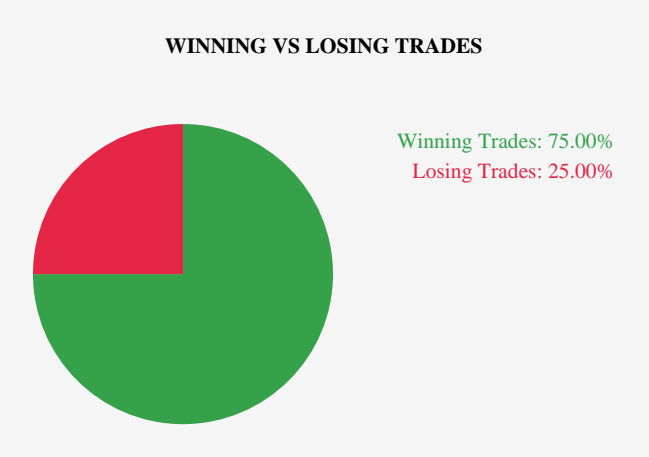


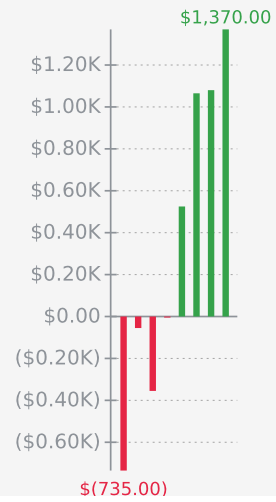
ALL TRADES	
Gross P/L	\$1,370.00
# of Trades	8
# of Contracts	22
Avg. Trade Time	1min 6sec
Longest Trade Time	1min 44sec
% Profitable Trades	75.00%
Expectancy	\$171.25
Trade Fees & Comm.	\$(34.10)
Total P/L	\$1,335.90

PROFIT TRADES	
Total Profit	\$2,405.00
# of Winning Trades	6
# of Winning Contracts	7
Largest Winning Trade	\$680.00
Avg. Winning Trade	\$400.83
Std. Dev. Winning Trade	\$215.14
Avg. Winning Trade Time	1min 2sec
Longest Winning Trade Time	1min 44sec
Max Run-up	\$2,086.40
Max Run-up, from	02/12/2026 16:22:42
Max Run-up, to	02/12/2026 17:23:17

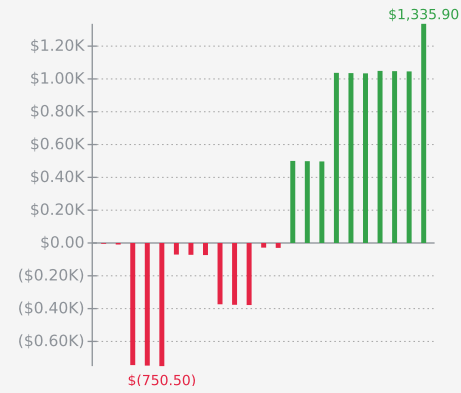
LOSING TRADES	
Total Loss	\$(1,035.00)
# of Losing Trades	2
# of Losing Contracts	4
Largest Losing Trade	\$(735.00)
Avg. Losing Trade	\$(517.50)
Std. Dev. Losing Trade	\$217.50
Avg. Losing Trade Time	1min 17sec
Longest Losing Trade Time	1min 40sec
Max Drawdown	\$(745.85)
Max Drawdown, from	02/12/2026 16:18:53
Max Drawdown, to	02/12/2026 16:22:42



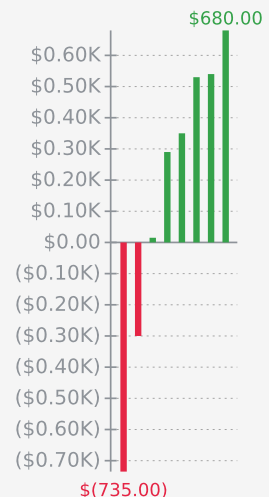
P&L HISTORY (CUMULATIVE WITHOUT FEES)



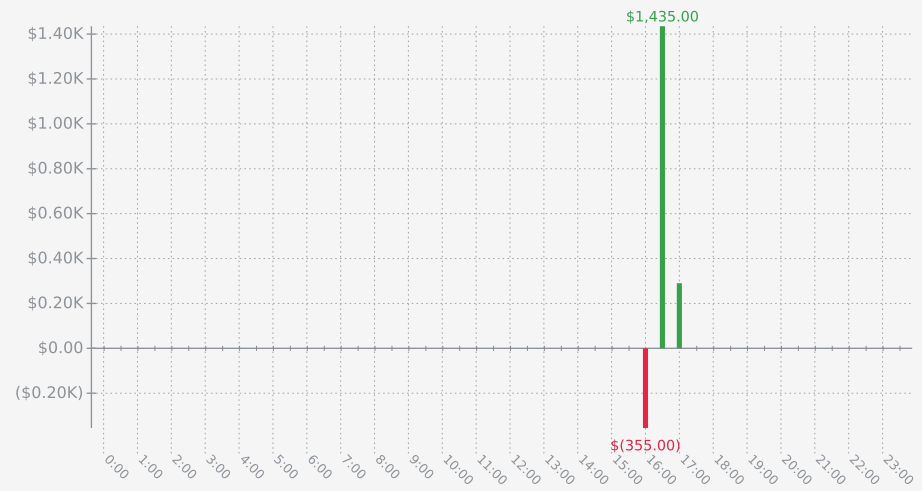
P&L HISTORY (CUMULATIVE WITH FEES)



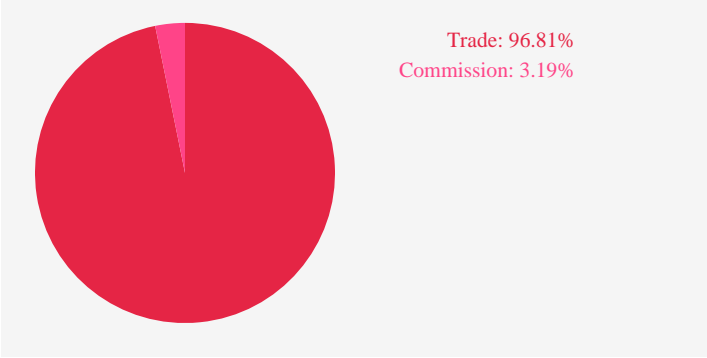
P&L DISTRIBUTION



P&L PER TIME OF DAY



GROSS LOSS BREAKDOWN (LOSS TRADES, TRADE FEES & COMM.)



TRADES

Symbol	Qty	Buy Price	Buy Time	Duration	Sell Time	Sell Price	P&L
NQH6	3	25220.50	02/12/2026 16:18:53	54sec	02/12/2026 16:19:47	25208.25	\$(735.00)
NQH6	2	25214.75	02/12/2026 16:21:31	1min 10sec	02/12/2026 16:22:42	25231.75	\$680.00
NQH6	1	25238.75	02/12/2026 16:28:25	1min 40sec	02/12/2026 16:26:45	25223.75	\$(300.00)
NQH6	1	25194.50	02/12/2026 16:32:51	22sec	02/12/2026 16:32:28	25212.00	\$350.00
NQH6	1	25185.50	02/12/2026 16:33:34	1min 5sec	02/12/2026 16:32:28	25212.00	\$530.00
NQH6	1	25090.25	02/12/2026 16:50:11	1min 44sec	02/12/2026 16:51:55	25117.25	\$540.00
NQH6	1	25050.75	02/12/2026 16:55:31	21sec	02/12/2026 16:55:52	25051.50	\$15.00
NQH6	1	24880.25	02/12/2026 17:21:48	1min 29sec	02/12/2026 17:23:17	24894.75	\$290.00