

Viewership Analysis of *Better Call Saul*

Viktor Sas (465692)

2025-05-16

Better Call Saul: A Brief Introduction

Better Call Saul is an American television drama series created by **Vince Gilligan and Peter Gould**. It is a prequel to the critically acclaimed series *Breaking Bad* and follows the story of Jimmy McGill, a small-time lawyer slowly transforming into the morally flexible Saul Goodman.

Premiering in 2015 on AMC, the **show ran for 6 seasons** and received critical praise for its writing, acting, and cinematography.



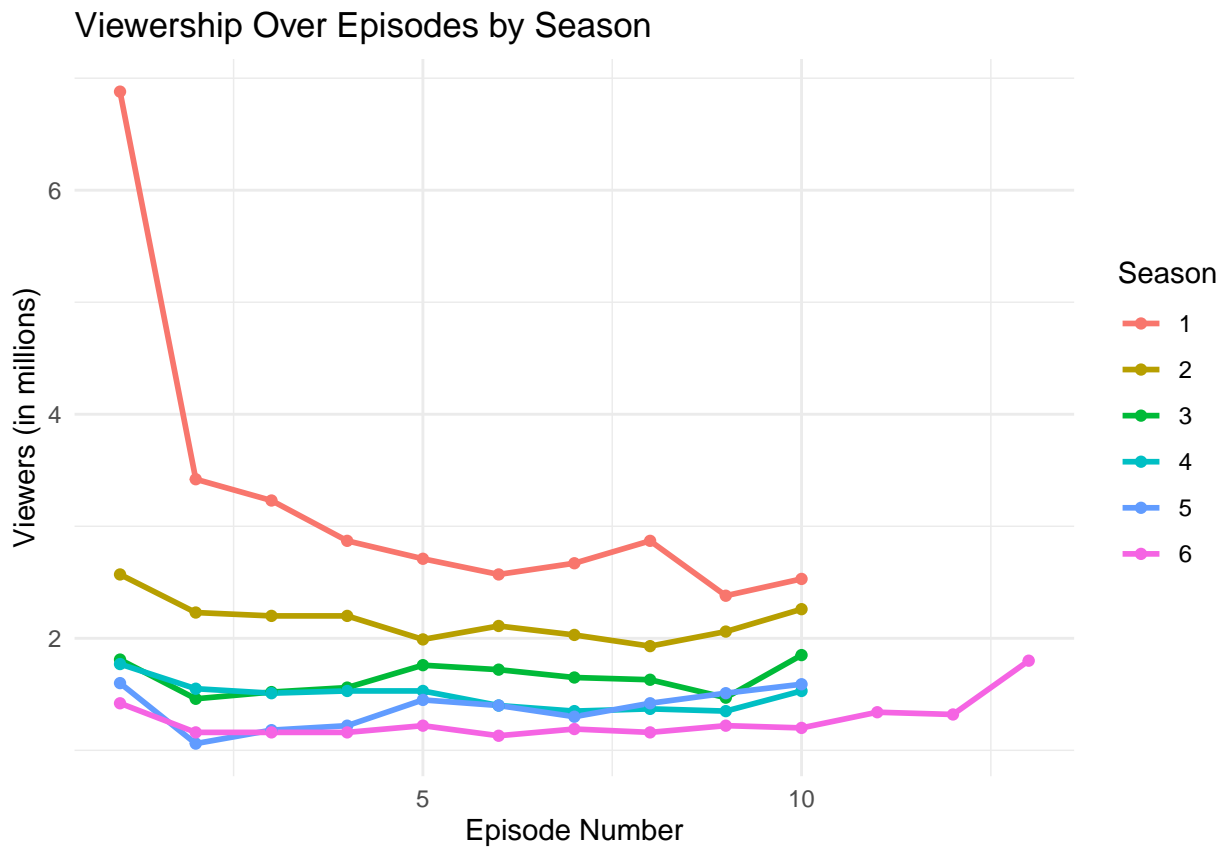
Data:

Summary of viewership:

```
## # A tibble: 6 x 6
##   Season   Min    Max  Mean Median Episodes
##   <int> <dbl> <dbl> <dbl> <dbl>    <int>
## 1     1  2.38  6.88  3.21  2.79     10
## 2     2  1.93  2.57  2.16  2.16     10
## 3     3  1.46  1.85  1.64  1.64     10
## 4     4  1.35  1.77  1.49  1.52     10
## 5     5  1.06  1.6   1.37  1.41     10
## 6     6  1.13  1.8   1.27  1.2      13
```

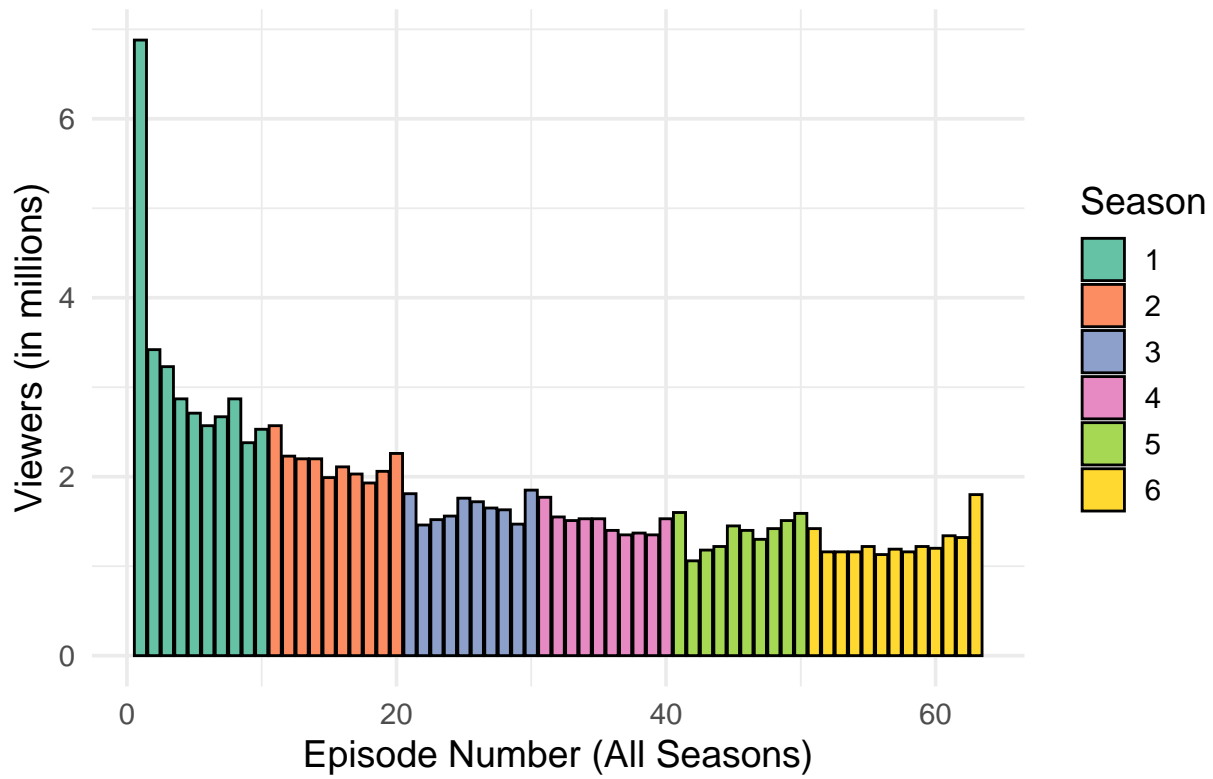
Viewership over time 1:

```
## Warning: Using `size` aesthetic for lines was deprecated in ggplot2 3.4.0.  
## i Please use `linewidth` instead.  
## This warning is displayed once every 8 hours.  
## Call `lifecycle::last_lifecycle_warnings()` to see where this warning was  
## generated.
```



Viewership overtime 2:

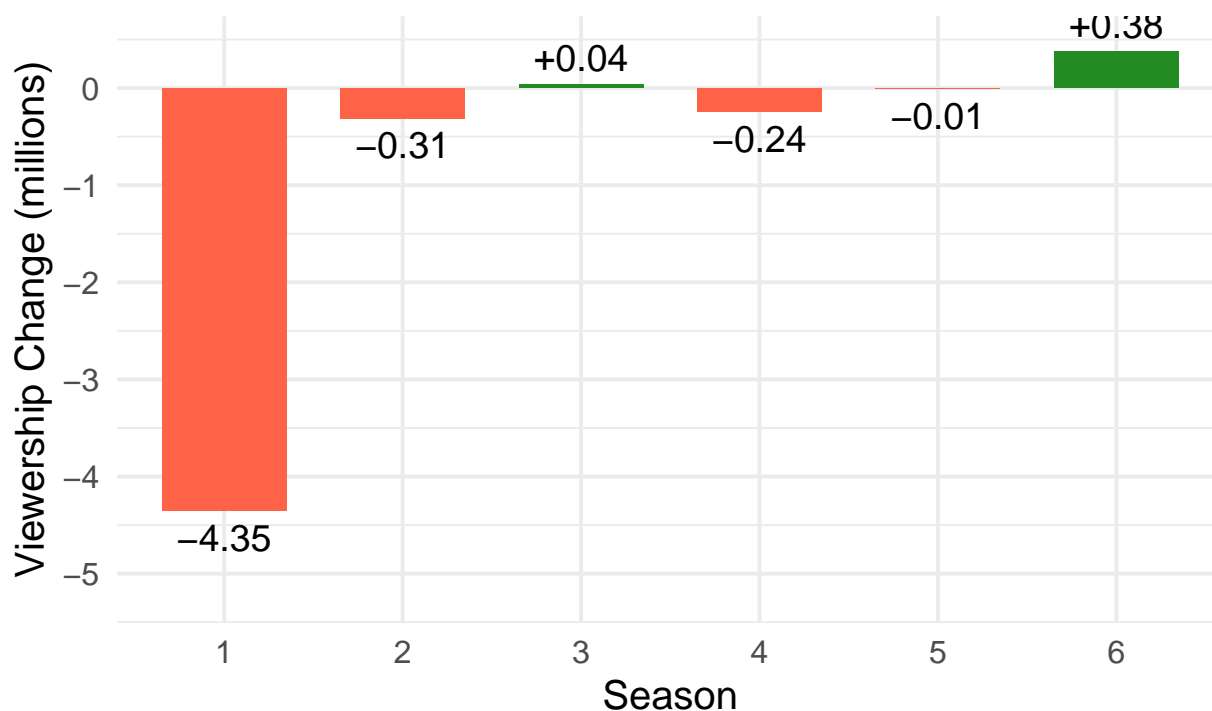
Better Call Saul Viewership by Episode (Sequential)



Change in viewership between first and last episode of the season:

Change in Viewership from Premiere to Finale per

Positive values indicate growth in viewers; negative values indicate decline



Key Observations

- The pilot episode had the highest viewership at **6.88 million**, reflecting strong interest due to the *Breaking Bad* connection.
- Viewership steadily declined across seasons, with Season 6 averaging only about **1.27 million** viewers.
- A notable drop occurred between Season 1 and Season 2, with the average viewership falling from **3.15** to **2.16 million**.
- Within seasons, most fluctuations are under ± 0.5 million, except in Season 1 where Episode 2 dropped by **3.46 million** from the premiere.

generative AI was used to: - create the dataset based on the show's wiki page where the number of views for all 60+ episodes were listed and also to improve aesthetic