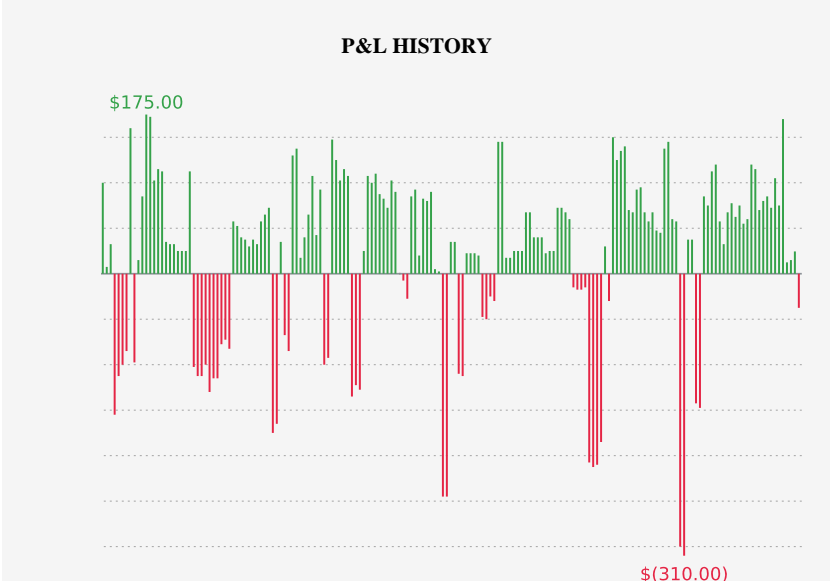


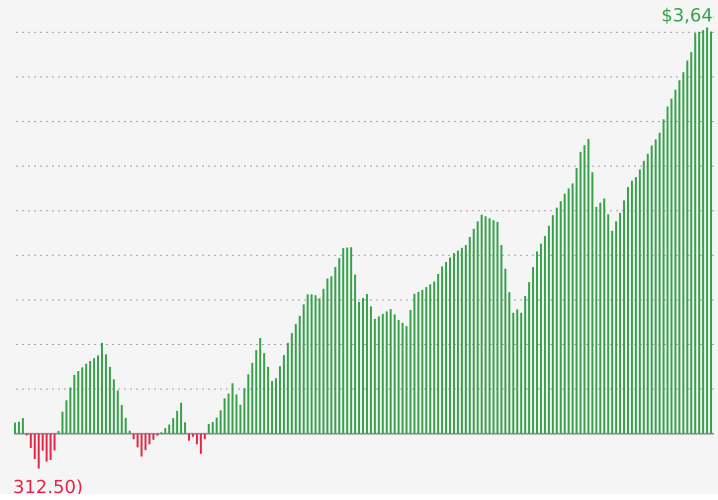
ALL TRADES	
Gross P/L	\$3,607.00
# of Trades	177
# of Contracts	1784
Avg. Trade Time	2min 18sec
Longest Trade Time	36min 36sec
% Profitable Trades	72.32%
Expectancy	\$20.38
Trade Fees & Comm.	\$(446.00)
Total P/L	\$3,161.00

PROFIT TRADES	
Total Profit	\$8,994.50
# of Winning Trades	128
# of Winning Contracts	651
Largest Winning Trade	\$175.00
Avg. Winning Trade	\$70.27
Std. Dev. Winning Trade	\$41.67
Avg. Winning Trade Time	1min 20sec
Longest Winning Trade Time	18min 15sec
Max Run-up	\$3,531.50
Max Run-up, from	03/31/2025 09:07:50
Max Run-up, to	04/04/2025 08:30:59

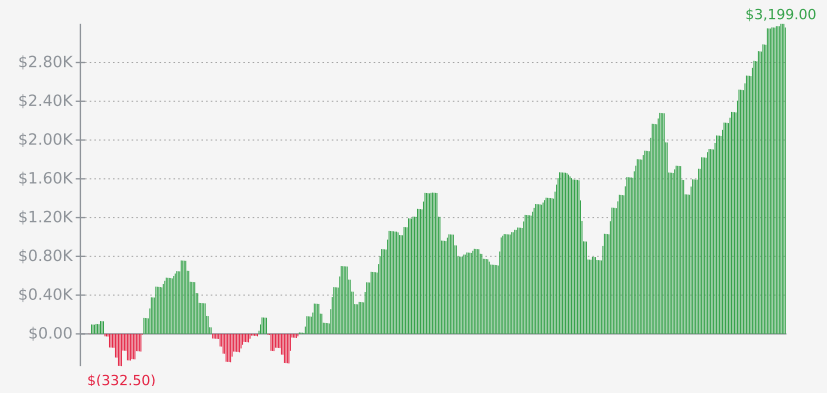
LOSING TRADES	
Total Loss	\$(5,387.50)
# of Losing Trades	48
# of Losing Contracts	236
Largest Losing Trade	\$(310.00)
Avg. Losing Trade	\$(112.24)
Std. Dev. Losing Trade	\$72.69
Avg. Losing Trade Time	4min 55sec
Longest Losing Trade Time	36min 36sec
Max Drawdown	\$(1,062.50)
Max Drawdown, from	03/31/2025 09:19:06
Max Drawdown, to	03/31/2025 09:25:06



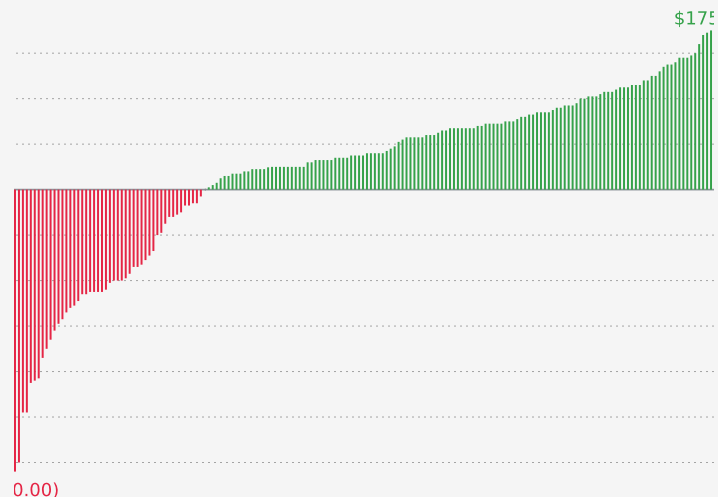
**P&L HISTORY (CUMULATIVE WITHOUT FEES)**



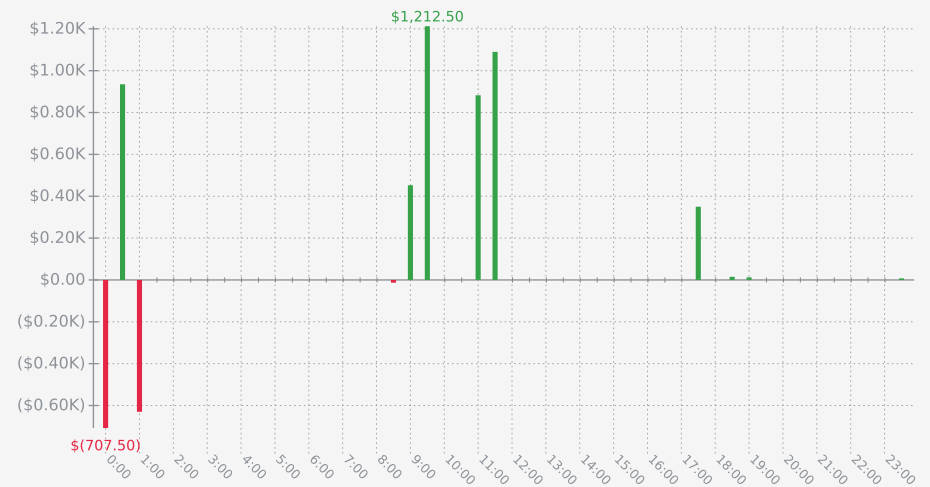
**P&L HISTORY (CUMULATIVE WITH FEES)**



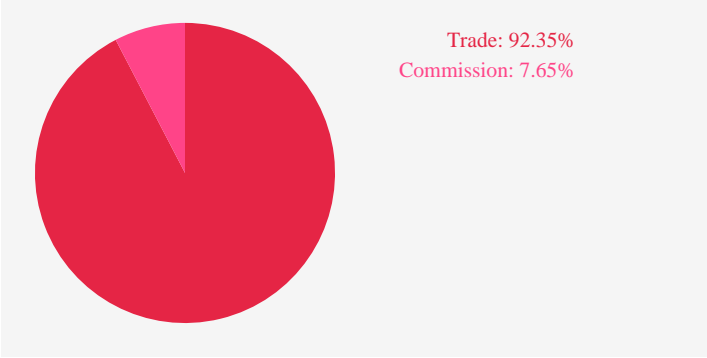
**P&L DISTRIBUTION**



**P&L PER TIME OF DAY**



GROSS LOSS BREAKDOWN (LOSS TRADES, TRADE FEES & COMM.)



## TRADES

Symbol	Qty	Buy Price	Buy Time	Duration	Sell Time	Sell Price	P&L
MNQM5	5	19128.75	03/31/2025 09:03:17	48sec	03/31/2025 09:02:28	19138.75	\$100.00
MNQM5	5	19112.75	03/31/2025 09:06:03	1min 22sec	03/31/2025 09:04:40	19113.50	\$7.50
MNQM5	5	19113.00	03/31/2025 09:06:03	7sec	03/31/2025 09:06:11	19116.25	\$32.50
MNQM5	5	19126.25	03/31/2025 09:07:16	31sec	03/31/2025 09:06:45	19110.75	\$(155.00)
MNQM5	5	19127.50	03/31/2025 09:07:18	7sec	03/31/2025 09:07:25	19116.25	\$(112.50)
MNQM5	5	19126.00	03/31/2025 09:07:29	3sec	03/31/2025 09:07:26	19116.00	\$(100.00)
MNQM5	5	19124.50	03/31/2025 09:07:30	4sec	03/31/2025 09:07:26	19116.00	\$(85.00)
MNQM5	5	19124.75	03/31/2025 09:07:30	19sec	03/31/2025 09:07:50	19140.75	\$160.00
MNQM5	5	19147.75	03/31/2025 09:08:12	14sec	03/31/2025 09:07:58	19138.00	\$(97.50)
MNQM5	5	19147.75	03/31/2025 09:08:12	11sec	03/31/2025 09:08:24	19149.25	\$15.00
MNQM5	5	19156.50	03/31/2025 09:08:39	17sec	03/31/2025 09:08:57	19165.00	\$85.00
MNQM5	5	19138.00	03/31/2025 09:12:04	1min 23sec	03/31/2025 09:10:40	19155.50	\$175.00
MNQM5	5	19138.00	03/31/2025 09:12:04	1min 22sec	03/31/2025 09:10:41	19155.25	\$172.50
MNQM5	5	19131.00	03/31/2025 09:16:25	4min 13sec	03/31/2025 09:12:11	19141.25	\$102.50
MNQM5	5	19131.00	03/31/2025 09:16:25	4min 13sec	03/31/2025 09:12:12	19142.50	\$115.00
MNQM5	5	19118.00	03/31/2025 09:16:41	9sec	03/31/2025 09:16:32	19129.25	\$112.50
MNQM5	5	19115.00	03/31/2025 09:17:08	19sec	03/31/2025 09:16:48	19118.50	\$35.00
MNQM5	5	19115.00	03/31/2025 09:17:08	19sec	03/31/2025 09:16:49	19118.25	\$32.50
MNQM5	5	19115.00	03/31/2025 09:17:08	19sec	03/31/2025 09:16:49	19118.25	\$32.50
MNQM5	5	19114.75	03/31/2025 09:17:43	28sec	03/31/2025 09:17:15	19117.25	\$25.00
MNQM5	5	19114.75	03/31/2025 09:17:43	27sec	03/31/2025 09:17:15	19117.25	\$25.00
MNQM5	5	19114.75	03/31/2025 09:17:43	27sec	03/31/2025 09:17:15	19117.25	\$25.00

Symbol	Qty	Buy Price	Buy Time	Duration	Sell Time	Sell Price	P&L
MNQM5	5	19098.00	03/31/2025 09:19:06	1min 4sec	03/31/2025 09:18:01	19109.25	\$112.50
MNQM5	5	19109.75	03/31/2025 09:20:15	1min	03/31/2025 09:19:14	19099.50	\$(102.50)
MNQM5	5	19110.25	03/31/2025 09:20:15	1min	03/31/2025 09:19:14	19099.00	\$(112.50)
MNQM5	5	19110.25	03/31/2025 09:20:15	39sec	03/31/2025 09:20:55	19099.00	\$(112.50)
MNQM5	5	19110.00	03/31/2025 09:20:15	39sec	03/31/2025 09:20:55	19100.00	\$(100.00)
MNQM5	5	19113.50	03/31/2025 09:21:16	21sec	03/31/2025 09:20:55	19100.50	\$(130.00)
MNQM5	5	19113.00	03/31/2025 09:21:16	21sec	03/31/2025 09:20:55	19101.50	\$(115.00)
MNQM5	5	19112.75	03/31/2025 09:21:17	21sec	03/31/2025 09:20:55	19101.25	\$(115.00)
MNQM5	5	19111.75	03/31/2025 09:21:17	4sec	03/31/2025 09:21:21	19104.00	\$(77.50)
MNQM5	5	19111.25	03/31/2025 09:21:17	4sec	03/31/2025 09:21:21	19104.00	\$(72.50)
MNQM5	5	19110.75	03/31/2025 09:21:17	5sec	03/31/2025 09:21:23	19102.50	\$(82.50)
MNQM5	5	19096.75	03/31/2025 09:21:48	25sec	03/31/2025 09:21:23	19102.50	\$57.50
MNQM5	5	19096.75	03/31/2025 09:21:48	25sec	03/31/2025 09:21:23	19102.00	\$52.50
MNQM5	5	19084.00	03/31/2025 09:22:22	28sec	03/31/2025 09:21:54	19088.00	\$40.00
MNQM5	5	19084.00	03/31/2025 09:22:22	27sec	03/31/2025 09:21:54	19087.75	\$37.50
MNQM5	5	19084.00	03/31/2025 09:22:22	27sec	03/31/2025 09:21:54	19087.00	\$30.00
MNQM5	5	19084.00	03/31/2025 09:23:27	43sec	03/31/2025 09:22:43	19087.75	\$37.50
MNQM5	5	19084.00	03/31/2025 09:23:27	43sec	03/31/2025 09:22:44	19087.25	\$32.50
MNQM5	5	19079.25	03/31/2025 09:23:58	23sec	03/31/2025 09:23:34	19085.00	\$57.50
MNQM5	5	19079.25	03/31/2025 09:23:58	22sec	03/31/2025 09:23:35	19085.75	\$65.00
MNQM5	5	19079.25	03/31/2025 09:23:58	22sec	03/31/2025 09:23:35	19086.50	\$72.50
MNQM5	5	19091.50	03/31/2025 09:24:31	20sec	03/31/2025 09:24:11	19074.00	\$(175.00)
MNQM5	5	19091.50	03/31/2025 09:24:32	18sec	03/31/2025 09:24:14	19075.00	\$(165.00)
MNQM5	5	19091.25	03/31/2025 09:24:32	4sec	03/31/2025 09:24:36	19094.75	\$35.00
MNQM5	5	19096.00	03/31/2025 09:24:44	10sec	03/31/2025 09:24:55	19089.25	\$(67.50)

Symbol	Qty	Buy Price	Buy Time	Duration	Sell Time	Sell Price	P&L
MNQM5	5	19095.75	03/31/2025 09:24:44	10sec	03/31/2025 09:24:55	19087.25	\$(85.00)
MNQM5	5	19074.50	03/31/2025 09:25:06	11sec	03/31/2025 09:24:55	19087.50	\$130.00
MNQM5	5	19074.50	03/31/2025 09:25:06	10sec	03/31/2025 09:24:55	19088.25	\$137.50
MNQM5	5	19070.25	03/31/2025 09:25:28	19sec	03/31/2025 09:25:09	19072.00	\$17.50
MNQM5	5	19070.25	03/31/2025 09:25:28	16sec	03/31/2025 09:25:11	19074.25	\$40.00
MNQM5	5	19062.25	03/31/2025 09:27:14	32sec	03/31/2025 09:26:41	19068.75	\$65.00
MNQM5	5	19062.25	03/31/2025 09:27:14	23sec	03/31/2025 09:26:50	19073.00	\$107.50
MNQM5	5	19061.00	03/31/2025 09:29:21	1min 38sec	03/31/2025 09:27:43	19065.25	\$42.50
MNQM5	5	19061.00	03/31/2025 09:29:21	1min 34sec	03/31/2025 09:27:47	19070.25	\$92.50
MNQM5	5	19067.00	03/31/2025 09:30:06	39sec	03/31/2025 09:29:27	19057.00	\$(100.00)
MNQM5	5	19068.00	03/31/2025 09:30:06	39sec	03/31/2025 09:29:27	19058.75	\$(92.50)
MNQM5	5	19068.00	03/31/2025 09:30:06	19sec	03/31/2025 09:30:25	19082.75	\$147.50
MNQM5	5	19070.25	03/31/2025 09:30:06	18sec	03/31/2025 09:30:25	19082.75	\$125.00
MNQM5	5	19072.50	03/31/2025 09:30:07	18sec	03/31/2025 09:30:25	19082.75	\$102.50
MNQM5	5	19088.00	03/31/2025 09:30:33	7sec	03/31/2025 09:30:41	19099.50	\$115.00
MNQM5	5	19088.75	03/31/2025 09:30:33	7sec	03/31/2025 09:30:41	19099.50	\$107.50
MNQM5	5	19101.25	03/31/2025 09:30:42	19sec	03/31/2025 09:31:01	19087.75	\$(135.00)
MNQM5	5	19101.25	03/31/2025 09:30:43	19sec	03/31/2025 09:31:02	19089.00	\$(122.50)
MNQM5	5	19101.00	03/31/2025 09:30:43	18sec	03/31/2025 09:31:02	19088.25	\$(127.50)
MNQM5	5	19084.50	03/31/2025 09:31:41	38sec	03/31/2025 09:31:02	19087.00	\$25.00
MNQM5	5	19087.25	03/31/2025 09:32:14	24sec	03/31/2025 09:32:39	19098.00	\$107.50
MNQM5	5	19088.00	03/31/2025 09:32:15	24sec	03/31/2025 09:32:39	19098.00	\$100.00
MNQM5	5	19100.25	03/31/2025 09:32:53	13sec	03/31/2025 09:33:06	19111.25	\$110.00
MNQM5	5	19132.75	03/31/2025 09:33:59	2sec	03/31/2025 09:34:02	19141.50	\$87.50
MNQM5	5	19133.25	03/31/2025 09:33:59	2sec	03/31/2025 09:34:02	19141.50	\$82.50

Symbol	Qty	Buy Price	Buy Time	Duration	Sell Time	Sell Price	P&L
MNQM5	5	19134.25	03/31/2025 09:33:59	2sec	03/31/2025 09:34:02	19141.50	\$72.50
MNQM5	5	19144.25	03/31/2025 09:34:09	5sec	03/31/2025 09:34:15	19154.50	\$102.50
MNQM5	5	19145.50	03/31/2025 09:34:10	5sec	03/31/2025 09:34:15	19154.50	\$90.00
MNQM5	5	19148.00	03/31/2025 09:34:20	9sec	03/31/2025 09:34:30	19148.00	\$0.00
MNQM5	5	19148.75	03/31/2025 09:34:21	9sec	03/31/2025 09:34:30	19148.00	\$(7.50)
MNQM5	5	19150.75	03/31/2025 09:34:21	8sec	03/31/2025 09:34:30	19148.00	\$(27.50)
MNQM5	5	19148.00	03/31/2025 09:34:35	19sec	03/31/2025 09:34:54	19156.50	\$85.00
MNQM5	5	19150.50	03/31/2025 09:35:14	13sec	03/31/2025 09:35:01	19159.75	\$92.50
MNQM5	5	19145.75	03/31/2025 09:36:16	22sec	03/31/2025 09:35:54	19147.75	\$20.00
MNQM5	5	19141.00	03/31/2025 09:36:55	20sec	03/31/2025 09:36:34	19149.25	\$82.50
MNQM5	5	19132.00	03/31/2025 09:37:17	17sec	03/31/2025 09:37:00	19140.00	\$80.00
MNQM5	5	19132.00	03/31/2025 09:37:17	17sec	03/31/2025 09:37:00	19141.00	\$90.00
MNQM5	5	19353.25	03/31/2025 23:30:14	1min 28sec	03/31/2025 23:28:45	19353.75	\$5.00
MNQM5	5	19353.25	03/31/2025 23:30:14	1min 28sec	03/31/2025 23:28:45	19353.50	\$2.50
MNQM5	5	19375.50	04/01/2025 00:02:41	30min 38sec	03/31/2025 23:32:02	19351.00	\$(245.00)
MNQM5	5	19375.50	04/01/2025 00:02:41	30min 38sec	03/31/2025 23:32:02	19351.00	\$(245.00)
MNQM5	5	19375.25	04/01/2025 00:02:42	6min 30sec	04/01/2025 00:09:12	19378.75	\$35.00
MNQM5	5	19375.25	04/01/2025 00:02:42	6min 29sec	04/01/2025 00:09:12	19378.75	\$35.00
MNQM5	5	19389.25	04/01/2025 00:14:50	5min 28sec	04/01/2025 00:09:22	19378.25	\$(110.00)
MNQM5	5	19389.25	04/01/2025 00:14:51	5min 28sec	04/01/2025 00:09:22	19378.00	\$(112.50)
MNQM5	5	19389.25	04/01/2025 00:14:51	57sec	04/01/2025 00:15:48	19391.50	\$22.50
MNQM5	5	19389.25	04/01/2025 00:14:55	53sec	04/01/2025 00:15:48	19391.50	\$22.50
MNQM5	5	19389.75	04/01/2025 00:18:45	2min 52sec	04/01/2025 00:15:52	19392.00	\$22.50
MNQM5	5	19389.75	04/01/2025 00:18:45	2min 52sec	04/01/2025 00:15:52	19391.75	\$20.00

Symbol	Qty	Buy Price	Buy Time	Duration	Sell Time	Sell Price	P&L
MNQM5	5	19397.25	04/01/2025 00:24:33	5min 13sec	04/01/2025 00:19:19	19392.50	\$(47.50)
MNQM5	5	19397.50	04/01/2025 00:24:33	5min 13sec	04/01/2025 00:19:19	19392.50	\$(50.00)
MNQM5	5	19397.50	04/01/2025 00:24:33	4min 31sec	04/01/2025 00:29:05	19395.00	\$(25.00)
MNQM5	5	19398.00	04/01/2025 00:24:34	4min 31sec	04/01/2025 00:29:05	19395.00	\$(30.00)
MNQM5	5	19380.75	04/01/2025 00:34:51	5min 31sec	04/01/2025 00:29:20	19395.25	\$145.00
MNQM5	5	19380.75	04/01/2025 00:34:51	5min 31sec	04/01/2025 00:29:20	19395.25	\$145.00
MNQM5	5	19380.75	04/01/2025 00:34:51	1min 45sec	04/01/2025 00:33:06	19382.50	\$17.50
MNQM5	5	19380.75	04/01/2025 00:34:51	1min 45sec	04/01/2025 00:33:06	19382.50	\$17.50
MNQM5	5	19380.75	04/01/2025 00:34:58	2min 14sec	04/01/2025 00:37:13	19383.25	\$25.00
MNQM5	5	19380.75	04/01/2025 00:34:59	2min 14sec	04/01/2025 00:37:13	19383.25	\$25.00
MNQM5	5	19380.75	04/01/2025 00:34:59	2min 14sec	04/01/2025 00:37:13	19383.25	\$25.00
MNQM5	5	19376.50	04/01/2025 00:40:21	3min 8sec	04/01/2025 00:37:13	19383.25	\$67.50
MNQM5	5	19376.50	04/01/2025 00:40:21	3min 8sec	04/01/2025 00:37:13	19383.25	\$67.50
MNQM5	5	19372.00	04/01/2025 00:40:52	26sec	04/01/2025 00:40:25	19376.00	\$40.00
MNQM5	5	19372.00	04/01/2025 00:40:52	25sec	04/01/2025 00:40:26	19376.00	\$40.00
MNQM5	5	19372.00	04/01/2025 00:40:52	25sec	04/01/2025 00:40:26	19376.00	\$40.00
MNQM5	5	19372.25	04/01/2025 00:40:55	35sec	04/01/2025 00:41:31	19374.50	\$22.50
MNQM5	5	19372.00	04/01/2025 00:40:56	35sec	04/01/2025 00:41:31	19374.50	\$25.00
MNQM5	5	19372.00	04/01/2025 00:40:56	34sec	04/01/2025 00:41:31	19374.50	\$25.00
MNQM5	5	19367.25	04/01/2025 00:44:38	3min 5sec	04/01/2025 00:41:32	19374.50	\$72.50
MNQM5	5	19367.25	04/01/2025 00:44:38	3min 5sec	04/01/2025 00:41:33	19374.50	\$72.50
MNQM5	5	19367.25	04/01/2025 00:44:38	3min 5sec	04/01/2025 00:41:33	19374.00	\$67.50
MNQM5	5	19367.25	04/01/2025 00:44:38	3min 5sec	04/01/2025 00:41:33	19373.25	\$60.00
MNQM5	5	19367.00	04/01/2025 00:44:43	4min 27sec	04/01/2025 00:49:11	19365.50	\$(15.00)
MNQM5	5	19367.25	04/01/2025 00:44:43	4min 27sec	04/01/2025 00:49:11	19365.50	\$(17.50)



Symbol	Qty	Buy Price	Buy Time	Duration	Sell Time	Sell Price	P&L
MNQM5	5	19367.25	04/01/2025 00:44:43	4min 27sec	04/01/2025 00:49:11	19365.50	\$(17.50)
MNQM5	5	19367.00	04/01/2025 00:44:43	4min 27sec	04/01/2025 00:49:11	19365.50	\$(15.00)
MNQM5	5	19384.50	04/01/2025 01:26:17	36min 36sec	04/01/2025 00:49:41	19363.75	\$(207.50)
MNQM5	5	19384.50	04/01/2025 01:26:17	36min 35sec	04/01/2025 00:49:41	19363.25	\$(212.50)
MNQM5	5	19384.50	04/01/2025 01:26:17	36min 35sec	04/01/2025 00:49:41	19363.50	\$(210.00)
MNQM5	5	19606.25	04/01/2025 11:07:05	3min 45sec	04/01/2025 11:03:20	19587.75	\$(185.00)
MNQM5	5	19606.50	04/01/2025 11:07:06	28sec	04/01/2025 11:07:34	19609.50	\$30.00
MNQM5	5	19611.50	04/01/2025 11:07:36	6sec	04/01/2025 11:07:42	19608.50	\$(30.00)
MNQM5	5	19594.00	04/01/2025 11:25:58	18min 15sec	04/01/2025 11:07:43	19609.00	\$150.00
MNQM5	5	19594.00	04/01/2025 11:25:58	18min 10sec	04/01/2025 11:07:47	19606.50	\$125.00
MNQM5	5	19576.75	04/01/2025 11:26:12	9sec	04/01/2025 11:26:02	19590.25	\$135.00
MNQM5	5	19576.75	04/01/2025 11:26:12	9sec	04/01/2025 11:26:02	19590.75	\$140.00
MNQM5	5	19570.25	04/01/2025 11:26:34	17sec	04/01/2025 11:26:16	19577.25	\$70.00
MNQM5	5	19570.25	04/01/2025 11:26:34	17sec	04/01/2025 11:26:16	19577.00	\$67.50
MNQM5	5	19559.75	04/01/2025 11:28:06	1min 27sec	04/01/2025 11:26:38	19569.00	\$92.50
MNQM5	5	19559.75	04/01/2025 11:28:06	1min 27sec	04/01/2025 11:26:38	19569.25	\$95.00
MNQM5	5	19548.75	04/01/2025 11:28:45	35sec	04/01/2025 11:28:09	19555.50	\$67.50
MNQM5	5	19548.75	04/01/2025 11:28:45	35sec	04/01/2025 11:28:10	19554.50	\$57.50
MNQM5	5	19548.75	04/01/2025 11:28:45	35sec	04/01/2025 11:28:10	19555.50	\$67.50
MNQM5	5	19549.50	04/01/2025 11:30:10	1min 19sec	04/01/2025 11:28:50	19554.25	\$47.50
MNQM5	5	19549.50	04/01/2025 11:30:10	1min 19sec	04/01/2025 11:28:50	19554.00	\$45.00
MNQM5	5	19533.00	04/01/2025 11:30:40	25sec	04/01/2025 11:30:14	19546.75	\$137.50

Symbol	Qty	Buy Price	Buy Time	Duration	Sell Time	Sell Price	P&L
MNQM5	5	19533.00	04/01/2025 11:30:40	25sec	04/01/2025 11:30:14	19547.50	\$145.00
MNQM5	5	19531.00	04/01/2025 11:30:49	5sec	04/01/2025 11:30:44	19537.00	\$60.00
MNQM5	5	19531.00	04/01/2025 11:30:49	5sec	04/01/2025 11:30:44	19536.75	\$57.50
MNQM5	5	19560.50	04/01/2025 11:32:25	1min 30sec	04/01/2025 11:30:54	19530.50	\$(300.00)
MNQM5	5	19560.75	04/01/2025 11:32:26	1min 31sec	04/01/2025 11:30:55	19529.75	\$(310.00)
MNQM5	5	19560.75	04/01/2025 11:32:26	49sec	04/01/2025 11:33:16	19564.50	\$37.50
MNQM5	5	19560.75	04/01/2025 11:32:27	48sec	04/01/2025 11:33:16	19564.50	\$37.50
MNQM5	5	19565.50	04/01/2025 11:33:25	16sec	04/01/2025 11:33:42	19551.25	\$(142.50)
MNQM5	5	19566.50	04/01/2025 11:33:26	16sec	04/01/2025 11:33:42	19551.75	\$(147.50)
MNQM5	5	19542.25	04/01/2025 11:34:19	36sec	04/01/2025 11:33:43	19550.75	\$85.00
MNQM5	5	19542.25	04/01/2025 11:34:19	36sec	04/01/2025 11:33:43	19549.75	\$75.00
MNQM5	5	19529.25	04/01/2025 11:36:42	1min 8sec	04/01/2025 11:35:33	19540.50	\$112.50
MNQM5	5	19528.25	04/01/2025 11:36:42	1min 8sec	04/01/2025 11:35:33	19540.25	\$120.00
MNQM5	5	19528.75	04/01/2025 11:36:42	3sec	04/01/2025 11:36:45	19534.50	\$57.50
MNQM5	5	19531.25	04/01/2025 11:36:42	2sec	04/01/2025 11:36:45	19534.50	\$32.50
MNQM5	5	19510.50	04/01/2025 11:43:21	2min 43sec	04/01/2025 11:40:37	19517.25	\$67.50
MNQM5	5	19510.50	04/01/2025 11:43:21	2min 43sec	04/01/2025 11:40:37	19518.25	\$77.50
MNQM5	5	19510.25	04/01/2025 11:43:30	3min 21sec	04/01/2025 11:46:51	19516.50	\$62.50
MNQM5	5	19509.00	04/01/2025 11:43:30	3min 20sec	04/01/2025 11:46:51	19516.50	\$75.00
MNQM5	5	19511.25	04/01/2025 11:47:03	44sec	04/01/2025 11:47:47	19516.75	\$55.00
MNQM5	5	19510.75	04/01/2025 11:47:03	44sec	04/01/2025 11:47:47	19516.75	\$60.00
MNQM5	5	19519.25	04/01/2025 11:47:59	1min 10sec	04/01/2025 11:49:10	19531.25	\$120.00
MNQM5	5	19519.75	04/01/2025 11:47:59	1min 10sec	04/01/2025 11:49:10	19531.25	\$115.00
MNQM5	5	19536.00	04/01/2025 11:49:21	22sec	04/01/2025 11:49:43	19543.00	\$70.00
MNQM5	5	19535.00	04/01/2025 11:49:21	21sec	04/01/2025 11:49:43	19543.00	\$80.00

Symbol	Qty	Buy Price	Buy Time	Duration	Sell Time	Sell Price	P&L
MNQM5	5	19540.75	04/01/2025 11:49:57	21sec	04/01/2025 11:50:19	19549.25	\$85.00
MNQM5	5	19542.00	04/01/2025 11:49:58	21sec	04/01/2025 11:50:19	19549.25	\$72.50
MNQM5	10	19641.00	04/01/2025 17:36:38	1min 40sec	04/01/2025 17:34:58	19646.25	\$105.00
MNQM5	10	19638.00	04/01/2025 17:37:31	43sec	04/01/2025 17:36:47	19641.75	\$75.00
MNQM5	10	19638.25	04/01/2025 17:37:34	17sec	04/01/2025 17:37:51	19646.75	\$170.00
MNQM5	5	18905.75	04/02/2025 19:04:21	22sec	04/02/2025 19:03:59	18907.00	\$12.50
MNQM5	5	18666.25	04/03/2025 18:54:45	16sec	04/03/2025 18:54:28	18667.75	\$15.00
MNQM5	1	18189.75	04/04/2025 08:30:59	6sec	04/04/2025 08:30:53	18202.00	\$24.50
MNQM5	1	18240.75	04/04/2025 08:31:18	10sec	04/04/2025 08:31:29	18222.00	\$(37.50)