

LAPORAN PRAKTIKUM PEMROGRAMAN WEB



Disusun Oleh:

Nama : William Timothy Rumahorbo

NIM : 2170231009

Dosen Pembimbing:

Avip Kurniawan S.Kom, M.Kom

FAKULTAS TEKNIK

PRODI TEKNIK INFORMATIKA

UNIVERSITAS KRISNADWIPAYANA

2022

PERTEMUAN 1 (HTML)

Latihan15

- Input

```
<!DOCTYPE html>
<html lang="en">
  <head>
    <meta charset="UTF-8">
    <meta http-equiv="X-UA-Compatible" content="IE=edge">
    <meta name="viewport" content="width=device-width, initial-scale=1.0">
    <title>Document</title>
  </head>
  <body>
    password=<input type="password" name="nama" maxlength="9">
  </body>
</html>
```

- Output



Latihan 16

- Input

```
<!DOCTYPE html>
<html lang="en">
  <head>
    <meta charset="UTF-8">
    <meta http-equiv="X-UA-Compatible" content="IE=edge">
    <meta name="viewport" content="width=device-width, initial-scale=1.0">
    <title>Document</title>
  </head>
  <body>
    Jenis Kelamin :
    <br>
    <input type="radio" name="jenis_kelamin" value="L"> Laki-laki
    <br>
    <input type="radio" name="jenis_kelamin" value="P"> Perempuan
  </body>
</html>
```

- Output

Jenis Kelamin :

- ☐ Laki-laki
☐ Perempuan

Latihan 17

- Input

```
<!DOCTYPE html>
<html lang="en">
<head>
  <meta charset="UTF-8">
  <meta http-equiv="X-UA-Compatible" content="IE=edge">
  <meta name="viewport" content="width=device-width, initial-scale=1.0">
  <title>Document</title>
</head>
<body>
  Sebutkan Hobi Anda, boleh lebih dari satu :
  <br>
  <input type="checkbox" name="hobi_1" value="Menonton"> Menonton
  <br>
  <input type="checkbox" name="hobi_2" value="Game"> Bermain Game
  <br>
  <input type="checkbox" name="hobi_3" value="Shopping"> Belanja
  <br>
  <input type="checkbox" name="hobi_4" value="Mancing"> Memancing
  <br>
  <input type="checkbox" name="hobi_5" value="Olahraga"> Olahraga
</body>
</html>
```

- Output

Sebutkan Hobi Anda, boleh lebih dari satu :

- ☐ Menonton
- ☐ Bermain Game
- ☐ Belanja
- ☐ Memancing
- ☐ Olahraga

Latihan 18

- Input

```
<!DOCTYPE html>
<html lang="en">
<head>
  <meta charset="UTF-8">
  <meta http-equiv="X-UA-Compatible" content="IE=edge">
  <meta name="viewport" content="width=device-width, initial-scale=1.0">
  <title>Document</title>
</head>
<body>
  <form>
    <input type="submit" value="Kirim" name="Submit">
    <input type="reset" value="Ulangi" name="Reset">
    <input type="button" value="Batal" name="Cancel">
  </form>
</body>
</html>
```

```
<input type="image" name="Gambar" img
src="https://media.istockphoto.com/id/511469914/id/foto/es-kopi-di-atas-meja-di-kedai-
kopi.jpg?s=612x612&w=0&k=20&c=ch_85AUd9xuTDl5MC7qOCocoirDcG4XB78ZwBar
XWyY=" width="194" height="90">
```

```
</form>
```

```
</body>
```

```
</html>
```

- Output



Latihan 19

- Input

```
<!DOCTYPE html>
```

```
<html lang="en">
```

```
<head>
```

```
<meta charset="UTF-8">
```

```
<meta http-equiv="X-UA-Compatible" content="IE=edge">
```

```
<meta name="viewport" content="width=device-width, initial-scale=1.0">
```

```
<title>Document</title>
```

```
</head>
```

```
<body>
```

Deskripsi Diri :

```
<br>
```

```
<textarea name="deskripsi" cols="45" rows="5" align="center"> Tuliskan deskripsi
singkat tentang Anda.
```

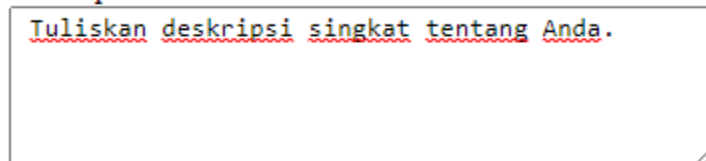
```
</textarea>
```

```
</body>
```

```
</html>
```

- Output

Deskripsi Diri :

The screenshot shows a web form output. It features a text area with a light gray border and a small diagonal line in the bottom right corner. The text area contains the placeholder text 'Tuliskan deskripsi singkat tentang Anda.' in a blue, italicized font.

Latihan 20

- Input

```
<!DOCTYPE html>
<html lang="en">
<head>
  <meta charset="UTF-8">
  <meta http-equiv="X-UA-Compatible" content="IE=edge">
  <meta name="viewport" content="width=device-width, initial-scale=1.0">
  <title>Document</title>
</head>
<body>
  
  <br>
  Silahkan pilih orientasi minat :
  <br>
  <select name="Orientasi Minat">
    <option value="dg"> Design Grafis</option>
    <option value="pj"> Programmer Java</option>
    <option value="sa"> Sistem Analis</option>
    <option value="aj"> Ahli Jaringan</option>
    <option value="it"> Trainer IT</option>
    <option value="ds"> Dagelan Saja</option>

  </select>
  <select name="Orientasi Minat" multiple>
    <option value="dg"> Design Grafis</option>
    <option value="pj"> Programmer Java</option>
    <option value="sa"> Sistem Analis</option>
    <option value="aj"> Ahli Jaringan</option>
    <option value="it"> Trainer IT</option>
    <option value="ds"> Dagelan Saja</option>

  </select>
</body>
</html>
```

- Output

Silahkan pilih orientasi minat :

Design Grafis
Programmer Java
Sistem Analis
Ahli Jaringan



TUGAS PERTEMUAN 1 (Form HTML)

- Input

```
<!DOCTYPE html>
<html>
<head>
  <meta charset="utf-8">
  <meta name="viewport" content="width=device-width, initial-scale=1">
  <title>Tugas Pertemuan 1</title>
</head>
<body>
<h2>Form HTML</h2>
  <form action="" method="">
    <table>
      <tr>
        <td>Name</td>
        <td>:</td>
        <td><input type="text" name="name"></td>
      </tr>

      <tr>
        <td>Gender</td>
        <td>:</td>
        <td><input type="radio" name="sex" value="Man">Man
          <input type="radio" name="sex" value="Woman">Woman</td>
      </tr>

      <tr>
        <td>Address</td>
        <td>:</td>
        <td><input type="text" name="Address"></td>
      </tr>

      <tr>
        <td>Country</td>
        <td>:</td>
        <td><select name="country">
          <option value="indonesia">Indonesia</option>
          <option value="malaysia">Malaysia</option>
          <option value="filipina">Filipina</option>
          <option value="vietnam">Vietnam</option>
          <option value="Thailand">Thailand</option>
        </select></td>
      </tr>
    </table>
  </form>
</body>
</html>
```

```

<tr>
<td>Email</td>
<td>:</td>
<td><input type="email" name="email" required=""></td>
</tr>

<tr>
<td>Photo</td>
<td>:</td>
<td><input type="text" name="photo">
  <input type="file" name="Photo"></td>
</tr>

<tr>
<td>Comment</td>
<td>:</td>
<td><textarea name="Coment" cols="30" rows="7"></textarea></td>
</tr>

<td><input type="submit" name="submit"></td>
</table>
</body>
</html>

```

- Output

Form HTML

Form HTML

Name :

Gender : ☐ Man ☐ Woman

Address :

Country :

Email :

Photo : No file chosen

Comment :

PERTEMUAN 2 (HTML CSS)

TUGAS MEMBUAT WEB PRIBADI

Input

HTML

```
<!DOCTYPE html>
<html lang="en">
<head>
  <meta charset="UTF-8">
  <meta http-equiv="X-UA-Compatible" content="IE=edge">
  <meta name="viewport" content="width=device-width, initial-scale=1.0">
  <title>aktivitas</title>

  <!-- font awesome cdn link -->
  <link rel="stylesheet" href="https://cdnjs.cloudflare.com/ajax/libs/font-
awesome/5.15.4/css/all.min.css">

  <!-- custom css file link -->
  <link rel="stylesheet" href="CSS/style3.css">

</head>
<body>

<!-- navbar section starts -->

<nav class="navbar">
  <a href="William Timothy Rumahorbo.html"> <i class="fas fa-home"></i>
<span>Home</span> </a>
  <a href="pendidikan.html"> <i class="fas fa-user"></i> <span>Pendidikan</span> </a>
  <a href="jadwalkuliah.html"> <i class="fas fa-briefcase"></i> <span>Jadwal
Kuliah</span> </a>
</nav>

<!-- navbar section ends -->

<!-- blogs section starts -->

<section class="blogs">
```



```
<h1 class="heading"> <span>Aktivitas</span> Saya </h1>
```

```
<div class="box-container">
```

```
<div class="box">
  <div class="image">
    
  </div>
  <div class="content">
    <div class="icons">
      <a href="#"> <i class="fas fa-calendar"></i></a>
      <a href="#"> <i class="fas fa-user"></i></a>
    </div>
    <h3>Kegiatan</h3>
    <p>Berlibur, Jalan-Jalan Ke Mall</p>
    <a href="#" class="btn"> read more <i class="fas fa-link"></i> </a>
  </div>
</div>
```

```
<div class="box">
  <div class="image">
    
  </div>
  <div class="content">
    <div class="icons">
      <a href="#"> <i class="fas fa-calendar"></i></a>
      <a href="#"> <i class="fas fa-user"></i></a>
    </div>
    <h3>Kegiatan</h3>
    <p>Merayakan Hari Natal</p>
    <a href="#" class="btn"> read more <i class="fas fa-link"></i> </a>
  </div>
</div>
```

```
<div class="box">
  <div class="image">
    
  </div>
  <div class="content">
    <div class="icons">
      <a href="#"> <i class="fas fa-calendar"></i></a>
      <a href="#"> <i class="fas fa-user"></i></a>
    </div>
    <h3>Kegiatan</h3>
```

```
        <p>Healing</p>
        <a href="#" class="btn"> read more <i class="fas fa-link"></i> </a>
    </div>
</div>
```

```
<div class="box">
    <div class="image">
        
    </div>
    <div class="content">
        <div class="icons">
            <a href="#"> <i class="fas fa-calendar"></i></a>
            <a href="#"> <i class="fas fa-user"></i></a>
        </div>
        <h3>Kegiatan</h3>
        <p>Pelepasan sisi</p>
        <a href="#" class="btn"> read more <i class="fas fa-link"></i> </a>
    </div>
</div>
```

```
<div class="box">
    <div class="image">
        
    </div>
    <div class="content">
        <div class="icons">
            <a href="#"> <i class="fas fa-calendar"></i></a>
            <a href="#"> <i class="fas fa-user"></i></a>
        </div>
        <h3>Kegiatan</h3>
        <p>Photoshoot</p>
        <a href="#" class="btn"> read more <i class="fas fa-link"></i> </a>
    </div>
</div>
```

```
<div class="box">
    <div class="image">
        
    </div>
    <div class="content">
        <div class="icons">
            <a href="#"> <i class="fas fa-calendar"></i></a>
            <a href="#"> <i class="fas fa-user"></i></a>
        </div>
        <h3>Kegiatan</h3>
        <p>Menghadiri Acara Keluarga</p>
    </div>
</div>
```

```
        <a href="#" class="btn"> read more <i class="fas fa-link"></i> </a>
    </div>
</div>
```

```
</div>
```

```
</section>
```

```
<!-- blogs section ends -->
```

```
</body>
```

```
</html>
```

- Jadwalkuliah.HTML

```
<!DOCTYPE html>
```

```
<html lang="en">
```

```
<head>
```

```
    <meta charset="UTF-8">
```

```
    <meta http-equiv="X-UA-Compatible" content="IE=edge">
```

```
    <meta name="viewport" content="width=device-width, initial-scale=1.0">
```

```
    <title>Jadwal Kuliah</title>
```

```
<!-- font awesome cdn link -->
```

```
<link rel="stylesheet" href="https://cdnjs.cloudflare.com/ajax/libs/font-
awesome/5.15.4/css/all.min.css">
```

```
<!-- custom css file link -->
```

```
<link rel="stylesheet" href="CSS/style3.css">
```

```
</head>
```

```
<body>
```

```
<!-- navbar section starts -->
```

```
<nav class="navbar">
```

```
    <a href="home.html"> <i class="fas fa-home"></i> <span>home</span> </a>
```

```
    <a href="pendidikan.html"> <i class="fas fa-user"></i> <span>Pendidikan</span> </a>
```

```
    <a href="jadwal kuliah.html"> <i class="fas fa-briefcase"></i> <span>Jadwal
Kuliah</span> </a>
```

```
    <a href="aktivitas.html"> <i class="fas fa-blog"></i> <span>Aktivitas</span> </a>
```

```
</nav>
```

```
<!-- navbar section ends -->
```

```
<!-- portfolio section starts -->
```

```
<section class="portfolio">
```

```
<h1 class="heading"> <span>Jadwal</span> Kuliah </h1>
```

```
<div class="box-container">
```

```
<div class="box">
```

```

```

```
<div class="content">
```

```
<h3>Selasa</h3>
```

```
<p>Teori Graf & Otomota (08.00-10.00) Ruangan 312</p>
```

```
<a href="#">read more</a>
```

```
</div>
```

```
</div>
```

```
<div class="box">
```

```

```

```
<div class="content">
```

```
<h3>Rabu</h3>
```

```
<p>Komputasi Cerdas (08.00-10.00) Ruangan 308 & Statistik Probabilitas (15.00-16.30) Ruangan 308.</p>
```

```
<a href="#">read more</a>
```

```
</div>
```

```
</div>
```

```
<div class="box">
```

```

```

```
<div class="content">
```

```
<h3>Kamis</h3>
```

```
<p>Pemrograman Web (10.00-12.30) Ruangan 409 & Basis Data Lanjutan (15.00-17.30) Ruangan 309</p>
```

```
<a href="#">read more</a>
```

```
</div>
```

```
</div>
```

```
<div class="box">
  
  <div class="content">
    <h3>Jumat</h3>
    <p>Bahasa Inggris 2 (13.00-14.40) Ruang 203 & Grafika Komputer (15.00-17.00) Ruang 312</p>
    <a href="#">read more</a>
  </div>
</div>
```

```
<div class="box">
  
  <div class="content">
    <h3>Sabtu</h3>
    <p>Kosong</p>
    <a href="#">read more</a>
  </div>
</div>
```

```
<div class="box">
  
  <div class="content">
    <h3>Minggu</h3>
    <p>Libur</p>
    <a href="#">read more</a>
  </div>
</div>
```

```
</div>
```

```
<a href="#" class="btn"> load more <i class="fas fa-redo"></i> </a>
```

```
</section>
```

```
<!-- portfolio section ends -->
```

```
</body>
```

```
</html>
```

- Pendidikan.HTML

```
<!DOCTYPE html>
```

```
<html lang="en">
```

```
<head>
```

```

<meta charset="UTF-8">
<meta http-equiv="X-UA-Compatible" content="IE=edge">
<meta name="viewport" content="width=device-width, initial-scale=1.0">
<title>Pendidikan</title>

<!-- font awesome cdn link -->
<link rel="stylesheet" href="https://cdnjs.cloudflare.com/ajax/libs/font-
awesome/5.15.4/css/all.min.css">

<!-- custom css file link -->
<link rel="stylesheet" href="CSS/style5.css">

</head>
<body>

<!-- navbar section starts -->

<nav class="navbar">
  <a href="William Timothy Rumahorbo.html"> <i class="fas fa-home"></i>
<span>Home</span> </a>
  <a href="pendidikan.html"> <i class="fas fa-user"></i> <span>Pendidikan</span> </a>
  <a href="jadwalkuliah.html"> <i class="fas fa-briefcase"></i> <span>Jadwal
Kuliah</span> </a>
  <a href="aktivitas.html"> <i class="fas fa-blog"></i> <span>Aktivitas</span> </a>
  <a href="William Timothy Rumahorbo.html"> <i class="fas fa-address-book"></i>
<span>Kontak</span> </a>
</nav>

<!-- navbar section ends -->

<!-- about section starts -->

<section class="about">

  <h1 class="heading"> Tentang <span> Saya</span> </h1>

  <div class="row">

```

```
<div class="info-container">
```

```
<h1>Info Pribadi</h1>
```

```
<div class="box-container">
```

```
<div class="box">
```

```
<h3> <span>nama : </span> William Timothy Rumahorbo </h3>
```

```
<h3> <span>umur : </span> 20 </h3>
```

```
<h3> <span>email : </span> williamtimothy47@gmail.com </h3>
```

```
<h3> <span>alamat : </span> JL. Reformasi I No 74 RT017 RW 002 Jakarta Timur, Pinang Ranti - 13560 </h3>
```

```
</div>
```

```
<div class="box">
```

```
<h3> <span>freelance : </span> Tersedia </h3>
```

```
<h3> <span>skill : </span> css-html-javascript,edit video </h3>
```

```
<h3> <span>bahasa : </span> indonesia , inggris </h3>
```

```
</div>
```

```
</div>
```

```
<a href="#" class="btn"> download <i class="fas fa-download"></i> </a>
```

```
</div>
```

```
<div class="count-container">
```

```
<div class="box">
```

```
<h3>SD</h3>
```

```
<p>Main Warnet</p>
```

```
</div>
```

```
<div class="box">
```

```
<h3>SMPS</h3>
```

```
<p>Menjadi Ketua Kelas</p>
```

```
</div>
```

```
<div class="box">
  <h3>SMAN</h3>
  <p>Ikut Lomba PBB</p>
</div>
```

```
<div class="box">
  <h3>KULIAH</h3>
  <p>Organisasi Musiman</p>
</div>
```

```
</div>
```

```
</div>
```

```
</section>
```

```
<!-- about section ends -->
```

```
<!-- skills section starts -->
```

```
<section class="skills">
```

```
<h1 class="heading"> <span>Skill</span> Saya </h1>
```

```
<div class="box-container">
  <div class="box">
    
    <h3>javascript</h3>
  </div>
  <div class="box">
    
    <h3>Css</h3>
  </div>
  <div class="box">
    
    <h3>Html</h3>
  </div>
  <div class="box">
    
```



```
        <h3>excel</h3>
    </div>
</div>
```

```
</section>
```

```
<!-- skills section ends -->
```

```
<!-- education section starts -->
```

```
<section class="education">
```

```
    <h1 class="heading"> <span>pendidikan</span> saya </h1>
```

```
    <div class="box-container">
```

```
        <div class="box">
            <i class="fas fa-graduation-cap"></i>
            <span>2009 - 2015</span>
            <h3>SDN</h3>
            <p>SDN 01 Pagi JAKARTA TIMUR </p>
        </div>
```

```
        <div class="box">
            <i class="fas fa-graduation-cap"></i>
            <span>2018 - 2021</span>
            <h3>SMAN</h3>
            <p>SMAN 111 PENJARINGAN JAKARTA UTARA</p>
        </div>
```

```
        <div class="box">
            <i class="fas fa-graduation-cap"></i>
            <span>2015 - 2018</span>
            <h3>SMPN</h3>
            <p>SMPS ANGKASA JAKARTA TIMUR</p>
        </div>
```

```
        <div class="box">
```

```
        <i class="fas fa-graduation-cap"></i>
        <span>2021 - 2025</span>
        <h3>UNIVERSITAS</h3>
        <p>UNIVERSITAS KRSINADWIPAYANA</p>
    </div>
```

```
</div>
```

```
</section>
```

```
<!-- education section ends -->
```

```
</body>
```

- William Timothy Rumahorbo.HTML

```
<!DOCTYPE html>
```

```
<html>
```

```
<head>
```

```
    <meta charset="utf-8">
```

```
    <title>Personal Website</title>
```

```
    <link rel="stylesheet" type="text/css" href="CSS/styleKu.css"/>
```

```
    <script src="https://kit.fontawesome.com/c8e4d183c2.js"
```

```
    crossorigin="anonymous"></script>
```

```
</head>
```

```
<body>
```

```
    <section>
```

```
        <!-- navigation --->
```

```
        <nav>
```

```
            <!-- logo --->
```

```
            <a href="#" class="logo">Portfolio Tutorial</a>
```

```
            <!-- menu --->
```

```
            <ul>
```

```
                <li><a href="William Timothy Rumahorbo.html" class="active">Home</a></li>
```

```
                <li><a href="aktivitas.html">Aktifitas</a></li>
```

```
                <li><a href="jadwalkuliah.html">jadwal kuliah</a></li>
```

```
                <li><a href="pendidikan.html">pendidikan</a></li>
```

```
            </ul>
```

```
        </nav>
```

```
        <!-- text --->
```

```
        <div class="text-container">
```

```

<p>Hello,</p>
  <p>I&#8217;William Timothy Rumahorbo</p>
<p>Trainee IT</p>
  <p>An Sagittarius Man who loves Rap music, watching movies,Play Games and
Swimming
  <br>of course Write Code.</p>
<button class="hire-btn">Hire me</button>
<button class="down-cv">Download CV</button>
</div>
  <!-- model -->
  
</section>

<!-- services -->
<div class="services">
  <!--text-->
  <div class="services-text ">
    <p>Services</p>
    <p>Lorem Ipsum is simply dummy text of the printing and typesetting industry.
Lorem Ipsum has been the industry's standard dummy text ever since the 1500s, when an
unknown printer took a galley of type and scrambled it to make a type specimen book. It has
survived not only five centuries, but also the leap into electronic typesetting, remaining
essentially unchanged.</p>
  </div>

  <div class="box-container">
    <!-- 1 --->
    <div class="box-1">
      <span>1</span>
      <p class="heading">Technical Writing</p>
      <p class="details">Lorem Ipsum is simply dummy text of the printing and
typesetting industry. Lorem Ipsum has been the industry's standard dummy text ever since the
1500s.</p>
      <button>Read More</button>
    </div>
    <!-- 2 --->
    <div class="box-2">
      <span>2</span>
      <p class="heading">Web Design</p>
      <p class="details">Lorem Ipsum is simply dummy text of the printing and
typesetting industry. Lorem Ipsum has been the industry's standard dummy text ever since the
1500s.</p>
      <button>Read More</button>
    </div>
    <!-- 3 --->
    <div class="box-3">
      <span>3</span>

```

```

        <p class="heading">Web Development</p>
        <p class="details">Lorem Ipsum is simply dummy text of the printing and
typesetting industry. Lorem Ipsum has been the industry's standard dummy text ever since the
1500s.</p>
        <button>Read More</button>
    </div>
</div>
</div>

<!--testimonials-->
<div class="testimoni">
    <!--text-->
<div class="testimoni-text ">
    <p>What They Says..</p>
</div>

    <div class="testimoni-col">
        <div class="testimoni-1">
            
            <div>
                <p>Lorem Ipsum is simply dummy text of the printing and typesetting industry.
Lorem Ipsum has been the industry's standard dummy text ever since the 1500s.</p>
                <h3>Client Pertama</h3>
                <i class="fas fa-star"></i>
                <i class="fas fa-star"></i>
                <i class="fas fa-star"></i>
                <i class="fas fa-star"></i>
                <i class="far fa-star"></i>
            </div>
        </div>

        <div class="testimoni-2">
            
            <div>
                <p>Lorem Ipsum is simply dummy text of the printing and typesetting industry.
Lorem Ipsum has been the industry's standard dummy text ever since the 1500s.</p>
                <h3>Client Kedua</h3>
                <i class="fas fa-star"></i>
                <i class="fas fa-star"></i>
                <i class="fas fa-star"></i>
                <i class="fas fa-star"></i>
                <i class="fas fa-star"></i>
            </div>
        </div>
    </div>
</div>

```

```

<!-- footer -->
<footer>
    <p>Interested In Using Our Services?</p>

    <!--paragraph-->
    <p>I try to work on your project as quickly as possible. Guarantee for revision until you
are satisfied with my work.</p>
    <!--social-->
    <div class="social-icons">
        <a href="#"><i class="fab fa-whatsapp"></i></a>
        <a href="#"><i class="fab fa-youtube"></i></a>
    </div>

</footer>

<!--social-attach-bar-->
<div class="social">
    <a href="whatsapp://send?text=Hello&phone=+628151769"><i class="fab fa-
whatsapp" ></i></a>
    <a href="https://www.youtube.com/channel/UCIdDym3lKHv0Isryu_QwCwg/about"><i
class="fab fa-youtube"></i></a>
</div>
</body>

</html>

```

CSS

```

@import
url('https://fonts.googleapis.com/css2?family=Poppins:wght@100;300;400;500;600;700&dis
play=swap');

```

```

*{
    font-family: 'Poppins', sans-serif;
    margin:0; padding:0;
    box-sizing: border-box;
    text-decoration: none;
    outline: none; border:none;
    text-transform: capitalize;
}

```

```

$crimson : crimson;
$black:#0d0d0d;

```

```
$light-bg:#1a1a1a;  
$white:#fff;  
$light-color:#aaa;  
$box-shadow:0 .5rem 1rem rgba(0,0,0,.7);
```

```
@mixin grid($val) {  
  display: grid;  
  grid-template-columns: repeat(auto-fit, minmax($val, 1fr));  
  gap:1.5rem;  
}
```

```
html{  
  font-size: 62.5%;  
  overflow-x: hidden;
```

```
&::-webkit-scrollbar{  
  width: 1rem;;  
}
```

```
&::-webkit-scrollbar-track{  
  background: $black;  
}
```

```
&::-webkit-scrollbar-thumb{  
  background: $crimson;  
  border-radius: 5rem;  
}  
}
```

```
body{  
  background: $black;  
  padding-bottom: 6.5rem;  
}
```

```
section{  
  padding:5rem 9%;  
}
```

```
.heading{  
  text-align: center;
```

```
font-size: 6vw;  
color:$white;  
margin-bottom: 3rem;  
text-transform: uppercase;
```

```
span{  
  text-transform: uppercase;  
  color:$crimson;  
}  
}
```

```
.btn{  
  display: inline-block;  
  margin-top: 1rem;  
  border-radius: 5rem;  
  background: $crimson;  
  padding:.7rem;  
  font-size: 1.7rem;  
  color:$white;  
  padding-left: 2rem;
```

```
i{  
  height: 4rem;  
  width: 4rem;  
  line-height: 4rem;  
  font-size: 1.7rem;  
  text-align: center;  
  background: $white;  
  color:$crimson;  
  border-radius: 50%;  
  margin-left: 1rem;  
  transition: .2s linear;  
}
```

```
&:hover i{  
  margin-left: 2rem;  
}  
}
```

```
.navbar{  
  position: fixed;  
  bottom:0; left:0; right:0;  
  display: flex;
```

```
z-index: 1000;
align-items: flex-end;
```

```
a{
  padding:2rem;
  font-size: 2rem;
  background: $light-bg;
  flex:1;
  color:$white;
  text-align: center;
  transition: .2s linear;
```

```
i{
  color:$crimson;
  padding-right: .5rem;
}
```

```
&:hover{
  background: $crimson;
  padding-bottom: 6rem;
```

```
  i{
    color:$white;
  }
}
}
```

```
.home{
  display: flex;
  align-items: center;
  flex-wrap: wrap;
  gap:4rem;
  min-height: calc(100vh - 6.5rem);
```

```
.image{
  flex:1 1 42rem;
  text-align: center;
```

```
img{
  height: 50rem;
```



```
    width: 50rem;
    border-radius: 30% 70% 70% 30% / 30% 30% 70% 70%;
  }
}
```

```
.content{
  flex:1 1 42rem;
```

```
h3{
  color:$white;
  font-size: 4rem;
  padding-bottom: .5rem;
}
```

```
span{
  font-size: 3rem;
  color:$crimson;
  padding:.5rem 0;
  display: block;
}
```

```
p{
  font-size: 1.5rem;
  color:$light-color;
  padding:1rem 0;
  line-height: 2;
}
}
}
```

```
.about{
```

```
.row{
  display: flex;
  align-items: center;
  flex-wrap: wrap;
  gap:2rem;
```

```
.info-container{
  flex:1 1 42rem;
```

```
h1{
  font-size: 3rem;
  color:$white;
  text-transform: uppercase;
  padding-bottom: 1rem;
}
```

```
.box-container{
  padding:1rem 0;
  display: flex;
  flex-wrap: wrap;
  gap:2rem;
```

```
.box{
  flex:1 1 20rem;
```

```
h3{
  font-size: 1.7rem;
  color:$white;
  padding:1rem 0;
  font-weight: normal;
```

```
  span{
    color:$light-color;
    font-weight: lighter;
  }
}
}
}
```

```
.count-container{
  flex:1 1 42rem;
  display: flex;
  flex-wrap: wrap;
  gap:2rem;
```

```
.box{
  flex:1 1 20rem;
  padding:3rem 4rem;
  border-radius: .5rem;
  background: $light-bg;
```

```
box-shadow: $box-shadow;
```

```
h3{  
  font-size: 5rem;  
  color:$crimson;  
}
```

```
  p{  
    font-size: 2rem;  
    color:$light-color;  
  }  
}  
}  
}
```

```
.skills{
```

```
  .box-container{  
    @include grid(16rem);
```

```
  .box{  
    padding:2rem;  
    text-align: center;  
    box-shadow: $box-shadow;  
    border-radius: .5rem;  
    background: $light-bg;
```

```
    &:hover{  
      background: $white;
```

```
    h3{  
      color:$black;  
    }  
  }
```

```
  img{  
    height: 7rem;  
    margin-bottom: 1rem;  
  }
```

```
h3{
  color:$white;
  font-size: 1.7rem;
  font-weight: normal;
  text-transform: uppercase;
}
}
}
}
```

```
.education{
```

```
.box-container{
  display: flex;
  flex-wrap: wrap;
```

```
.box{
  flex:1 1 40rem;
  margin-left: 2rem;
  padding-top: 0;
  padding-bottom: 0;
  padding-left: 3.5rem;
  padding-bottom: 3rem;
  border-left: .1rem solid $light-color;
  position: relative;
```

```
i{
  height: 4.5rem;
  width: 4.5rem;
  line-height: 4.5rem;
  font-size: 1.7rem;
  border-radius: 50%;
  background: $crimson;
  color:$white;
  text-align: center;
  position: absolute;
  top:-1rem; left:-2.5rem;
}
```

```
span{
  font-size: 1.7rem;
  color:$white;
```

```
border-radius: 5rem;
padding:.5rem 1.5rem;
background: $light-bg;
}
```

```
h3{
  font-size: 2rem;
  padding: 1rem 0;
  color:$white;
  padding-top: 3rem;
  font-weight: normal;
}
```

```
p{
  font-size: 1.5rem;
  color:$light-color;
  line-height: 2;
}
}
}
}
```

```
.portfolio{
  text-align: center;
```

```
.box-container{
  @include grid(31rem);
  margin-bottom: 2rem;
```

```
.box{
  height: 30rem;
  overflow:hidden;
  position: relative;
```

```
&:hover{
  .content{
    transform: translateY(0%);
  }
}
```

```
img{
```

```
height: 100%;  
width:100%;  
object-fit: cover;  
}
```

```
.content{  
  position: absolute;  
  top:0; left:0;  
  height: 100%;  
  width:100%;  
  background: $light-bg;  
  display: flex;  
  flex-flow: column;  
  align-items: center;  
  justify-content: center;  
  padding:2rem;  
  transform: translateY(-100%);  
  transition: .2s linear;  
}
```

```
h3{  
  font-size: 2.5rem;  
  color:$white;  
  text-transform: uppercase;  
  font-weight: normal;  
}
```

```
p{  
  padding:1rem 0;  
  font-size: 1.5rem;  
  line-height: 2;  
  color:$light-color;  
}
```

```
a{  
  font-size: 2rem;  
  color:$crimson;
```

```
  &:hover{  
    color:$white;  
  }  
}  
}  
}
```

```
}  
}
```

```
.blogs{
```

```
.box-container{  
  @include grid(31rem);
```

```
.box{  
  text-align: center;  
  padding:2rem;  
  border-radius: .5rem;  
  background: $light-bg;  
  box-shadow: $box-shadow;
```

```
&:hover .image img{  
  transform: scale(1.2);  
}
```

```
.image{  
  height: 25rem;  
  width:100%;  
  border-radius: .5rem;  
  overflow:hidden;
```

```
img{  
  height: 100%;  
  width:100%;  
  object-fit: cover;  
  transition: .2s linear;  
}  
}
```

```
.content{
```

```
.icons{  
  position: relative;  
  top:-1rem;  
  border-radius: .5rem;  
  padding:1.5rem;
```

```
display: inline-block;
background: $black;
```

```
a{
  font-size: 1.4rem;
  margin:0 1rem;
  color:$white;
```

```
  &:hover{
    color:$crimson;
  }
```

```
  i{
    padding-right: .5rem;
    color:$crimson;
  }
}
```

```
h3{
  font-size: 2rem;
  color:$white;
  font-weight: normal;
}
```

```
p{
  font-size: 1.5rem;
  color:$light-color;
  padding:1rem 0;
  line-height: 2;
}
}
}
}
```

```
.contact{
```

```
  .row{
    display: flex;
    align-items: center;
```



```
flex-wrap: wrap;
gap:2rem;
```

```
.info-container{
  width:40rem;
```

```
h1{
  font-size: 3rem;
  text-transform: uppercase;
  color:$white;
  padding-bottom: 1rem;
}
```

```
p{
  font-size: 1.5rem;
  line-height: 2;
  color:$light-color;
  padding:1rem 0;
}
```

```
.box-container{
  padding:2rem 0;
```

```
.box{
  display: flex;
  gap:2rem;
  padding:1rem 0;
```

```
i{
  font-size: 3rem;
  color:$crimson;
}
```

```
h3{
  font-size: 2rem;
  color:$white;
}
}
}
```

```
.share{

  a{
    font-size: 2rem;
    height: 4.5rem;
    width: 4.5rem;
    line-height: 4.5rem;
    border-radius: 50%;
    background: $light-bg;
    color:$white;
    text-align: center;
    margin-right: .3rem;

    &:hover{
      background: $crimson;
    }
  }
}

form{
  flex:1 1 42rem;

  .inputBox{
    display: flex;
    flex-wrap: wrap;
    justify-content: space-between;

    input{
      width:49%;
    }
  }

  .inputBox input,
  textarea{
    border-radius: 5rem;
    padding:1.2rem 1.8rem;
    font-size: 1.6rem;
    color:$white;
    text-transform: none;
    margin:.7rem 0;
    background: $light-bg;
```

```
}
```

```
textarea{  
  width:100%;  
  border-radius: 1rem;;  
  resize: none;  
  height: 25rem;  
}
```

```
.btn{  
  padding:1rem 3rem;  
  cursor: pointer;
```

```
  &:hover{  
    background: $white;  
    color:$black;  
  }  
}  
}  
}  
}
```

```
// media queries
```

```
@media (max-width:1200px){
```

```
  html{  
    font-size: 55%;  
  }
```

```
section{
  padding:3rem 2rem;
}
```

```
}
```

```
@media (max-width:768px){
```

```
.heading{
  font-size: 12vw;
}
```

```
.navbar{
```

```
  a{
```

```
    i{
      padding:0;
    }
```

```
    span{
      display: none;
    }
```

```
    &:hover{
      padding-bottom: 2rem;
    }
  }
}
```

```
.home{
  text-align: center;
  gap:2rem;
```

```
.image img{
  height: 30rem;
```

```
    width: 30rem;
  }

  .content{

    h3{
      font-size: 3rem;
    }

    span{
      font-size: 2.5rem;
    }
  }
}

.contact .row form .inputBox input{
  width:100%;
  margin-bottom: 1rem;
}
}

@media (max-width:450px){

  html{
    font-size: 50%;
  }

}
```

Output

Hello,

I'William Timothy Rumahorbo

Trainee IT

An Sagittarius Man who loves Rap music, watching movies,play Games and Swimming
of course Write Code.

Download CV

TENTANG SAYA

INFO PRIBADI

Nama : William Timothy
Rumahorbo

Umur : 20

Email :
Williamtimothy47@gmail.com

Alamat : JL. Reformasi I No 74
RT017 RW 002 Jakarta Timur,
Pinang Ranti - 13560

Freelance : Tersedia

Skill : Css-HTML-Javascript,Edit
Video

Bahasa : Indonesia , Inggris

SD

Main Warnet

SMPS

Menjadi Ketua
Kelas

SMAN

Ikut Lomba PBB

KULIAH

Organisasi
Musiman

Download



Home

Pendidikan

Jadwal Kuliah

Aktivitas

Kontak

JADWAL KULIAH

Selasa

Kamis

Sabtu

Minggu

RABU

Komputasi Cerdas (08.00-10.00) Ruangan
308 & Statistik Probabilitas (15.00-16.30)
Ruangan 308.

[Read More](#)

Senin

Rabu

Jumat

Minggu

SELASA

Teori Graf & Otomota (08.00-10.00)
Ruangan 312

[Read More](#)

KAMIS

Pemrograman Web (10.00-12.30) Ruangan
409 & Basis Data Lanjutan (15.00-17.30)
Ruangan 309

[Read More](#)

JUMAT

Bahasa Inggris 2 (13.00–14.40) Ruangan
203 & Grafika Komputer (15.00–17.00)
Ruangan 312

[Read More](#)

SABTU

Kosong

[Read More](#)

MINGGU

Libur

[Read More](#)

AKTIVITAS SAYA



Kegiatan

Berlibur, Jalan-Jalan Ke Mall

[Read More](#)



Kegiatan

Merayakan Hari Natal

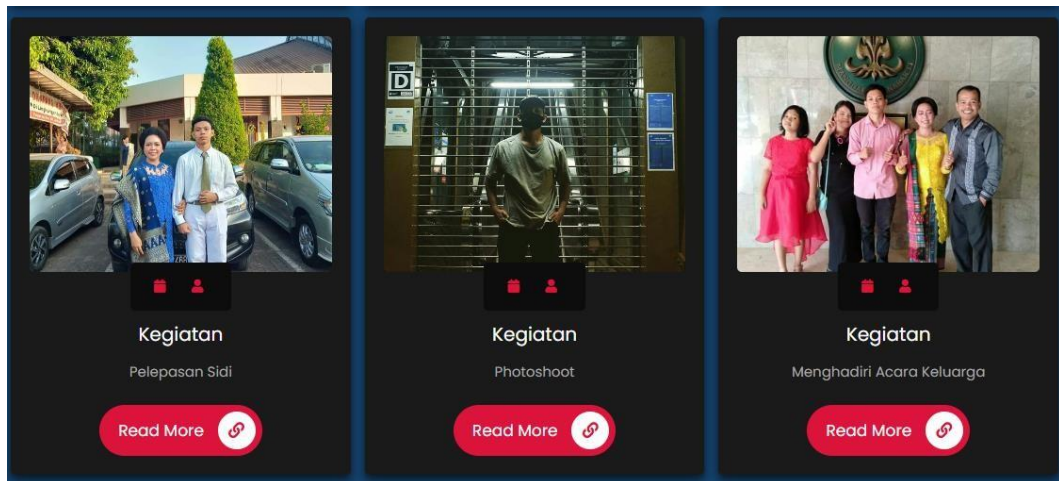
[Read More](#)



Kegiatan

Healing

[Read More](#)



PERTEMUAN 3 (JAVASCRIPT)

Latihan 1

- Input

```
<HTML>
<HEAD>
<TITLE>Alert Box</TITLE>
<BODY>
<SCRIPT> LANGUAGE = "JavaScript">
//<!--
window.alert("Ini merupakan pesan untuk anda");
//-->
</SCRIPT>
</BODY>
</HTML>
```

- Output

This page says
Ini merupakan pesan untuk anda

OK

Latihan 2

- Input

```
<HTML>
<HEAD>
<TITLE>Skrip JavaScript</TITLE>
```

```
</HEAD>
```

```
<BODY>
```

```
Percobaan memakai JavaScript:<BR>
```

```
<SCRIPT LANGUAGE = "JavaScript">
//<!--
```

```
document.write("Selamat Mencoba JavaScript<BR>"); document.write("Semoga sukses!");
//->
</SCRIPT>
```

```
</BODY>
</HTML>
```

- Output

Percobaan memakai JavaScript:
Selamat Mencoba JavaScript
Semoga sukses!

Latihan 3

- Input

```
<HTML>
```

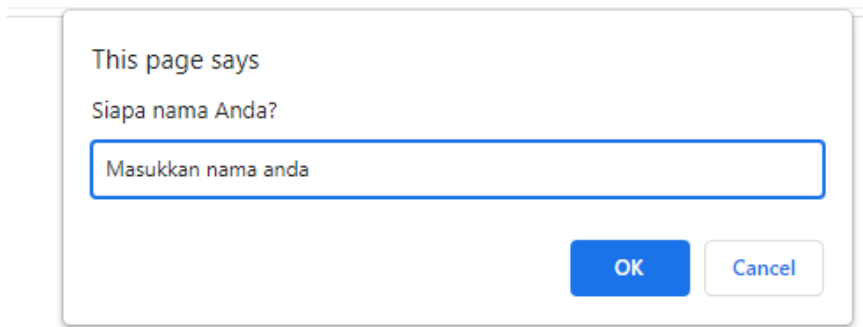
```
<HEAD>
<TITLE>Pemasukan data</TITLE>
</HEAD>
```

```
<BODY>
<SCRIPT LANGUAGE = "JavaScript">
//<!--
```

```
var nama = prompt("Siapa nama Anda?", "Masukkan nama anda");
//->
```

```
</SCRIPT>
</BODY>
</HTML>
```

- Output



Latihan 4

- Input

<HTML>

<HEAD>

<TITLE>Contoh Program Javascript</TITLE>

</HEAD>

<SCRIPT language="JavaScript">

function pesan(){

alert ("memanggil javascript lewat body onload")

}

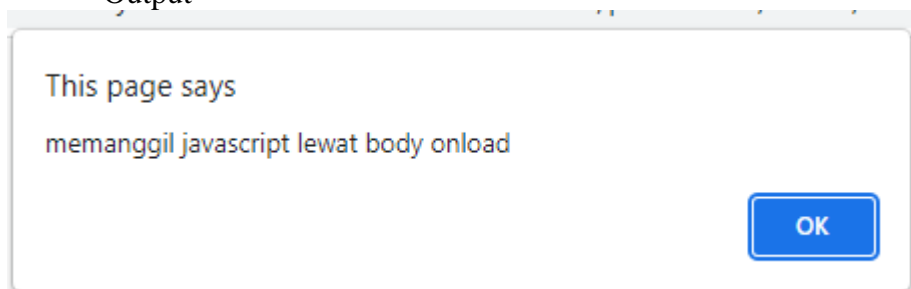
</SCRIPT>

<BODY onload=pesan(>

</BODY>

</HTML>

- Output



Latihan 5

- Input

<HTML>

<HEAD>

```

<TITLE>Contoh Program Javascript</TITLE>
</HEAD>
<SCRIPT language="Javascript">

function test (val1,val2)
{
document.write("<br>"+"Perkalian : val1*val2 "+"<br>")

document.write(val1*val2)
document.write("<br>"+"Pembagian : val1/val2 "+"<br>")
document.write(val1/val2)

document.write("<br>"+"Penjumlahan : val1+val2 "+"<br>")

document.write(val1+val2)
document.write("<br>"+"Pengurangan : val1-val2 "+"<br>")

document.write(val1-val2)
document.write("<br>"+"Modulus : val1%val2 "+"<br>")
document.write(val1%val2)

}
</SCRIPT>
<BODY>

<input type="button" name="button1" value="arithmetic"
onclick=test(9,4)>
</BODY>

</HTML>

```

- Output

```

Perkalian : val1*val2
36
Pembagian : val1/val2
2.25
Penjumlahan : val1+val2
13
Pengurangan : val1-val2
5
Modulus : val1%val2
1

```

Latihan 6

- Input

```
<HTML>
<HEAD>
<TiTLE>Contoh Program Javascript</TiTLE>
</HEAD>
<SCRIPT language="Javascript">
function test () {
val1=window.prompt("Nilai I :")
val2=window.prompt("Nilai II :")
document.write("<br>"+"val1==val2"+"<br>")
document.write(val1==val2)
document.write("<br>"+"val1!=val2"+"<br>")
document.write(val1!=val2)
document.write("<br>"+"val1&gt;val2"+"<br>")
document.write(val1>val2)
document.write("<br>"+"val1&lt;val2"+"<br>")
document.write(val1<val2) }
</SCRIPT>
<BODY>
<input type="button" name="button1" value="relational" onclick=test()>
</BODY>
</HTML>
```

- Output

```
val1==val2
false
val1!=val2
true
val1>val2
false
val1<val2
true
```

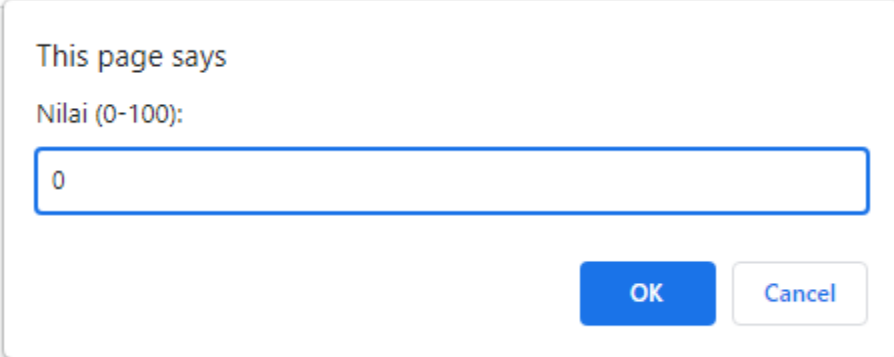
Latihan 7

- Input

```
<HTML>
<HEAD>
<TITLE>Contoh Program Javascript</TITLE>
</HEAD>
<SCRIPT LANGUAGE = "Javascript">
//<!--
var nilai = prompt("Nilai (0-100): ", 0);
var hasil = "";
if (nilai >= 60)
hasil = "Lulus";
else
hasil = "Tidak Lulus";
document.write("Hasil: " + hasil);
```

```
//->
</SCRIPT>
</BODY>
</HTML>
```

- Output



This page says

Nilai (0-100):

OK Cancel

Latihan 8

- Input

```
<HTML>
<HEAD>
<TITLE>Contoh Program Javascript</TITLE>
</HEAD>
<SCRIPT language="Javascript">
function test ()
{
```

```
    val1=window.prompt("Input Nilai (1-5):")
    switch (val1)
    {
```

```
        case "1" :
            document.write("bilangan satu")
            break
```

```
        case "2" :
            document.write("bilangan dua")
            break
```

```
        case "3" :
            document.write("bilangan tiga")
            break
```

```
        case "4" :
            document.write("bilangan empat")
```

break


```
case "5" :  
document.write("bilangan lima")  
break
```

```
default :  
document.write("bilangan lainnya")  
}
```

```
}  
</SCRIPT>  
<BODY>  
<input type="button" name="button1" value="switch"  
onclick=test()>  
</BODY>  
</HTML>
```

- Output

switch



Latihan 9

- Input

```
<HTML>  
<HEAD>
```

```
<TITLE>Contoh Program Javascript</TITLE>  
</HEAD>  
<BODY>
```

```
<SCRIPT language="Javascript">  
//<!--  
for (x=0;x<=10;x++)
```

```
document.write(x+"<br>")
```

```
// -> </SCRIPT>  
</BODY>  
</HTML>
```

- Output

0
1
2
3
4
5
6
7
8
9
10

Latihan 10

- Input

<HTML>

<HEAD>

<TITTLE>Contoh Program Javascript</TITTLE>

</HEAD>

<BODY>

<SCRIPT language="Javascript">

//<!--

var x=0

do{

document.write(x+"
")

x++;

}

while (x<=10)

// -> </SCRIPT> </BODY>

</HTML>

- Output

Contoh Program Javascript 0

1
2
3
4
5
6
7
8
9
10

Latihan 11

- Input

```
<HTML>  
<head> </head>  
<SCRIPT language="Javascript">
```

```
function test () {  
var val1=document.kirim. T1. value  
if (val1%2==0)
```

```
document.kirim.T2. value="bilangan genap"  
else  
document.kirim.T2. value="bilangan ganjil"
```

```
}  
</SCRIPT>  
<body>
```

```
<form method="POST" name="kirim">
```

```
<p>BIL <input type="text" name="T1" size="20"> Merupakan BIL <input type="text" name="T2"  
size="20"></p>
```

```
</form>  
</body>  
</HTML>
```

- Output

BIL Merupakan BIL

Latihan 12

- Input

```
<!DOCTYPE html>
<html>
<head>
  <title>Objek Document</title>
</head>

<body>
<script language="JavaScript">

function ubahwarnaLB(warna)
{
document.bgColor = warna;
}
function ubahwarnaLD(warna)
{
document.fgColor = warna;
}

</script>
<h1>TES</h1>
<form>
  <input type="button" value="Latar Belakang Hijau" onclick="ubahwarnaLB('GREEN')">
  <input type="button" value="Latar Belakang Putih" onclick="ubahwarnaLB('WHITE')">
  <input type="button" value="Teks Kuning" onclick="ubahwarnaLD('YELLOW')">
  <input type="button" value="teks Biru" onclick="ubahwarnaLD('BLUE')">
</form>

</body>
</html>
```

- Output

TES

Latar Belakang Hijau Latar Belakang Putih Teks Kuning teks Biru

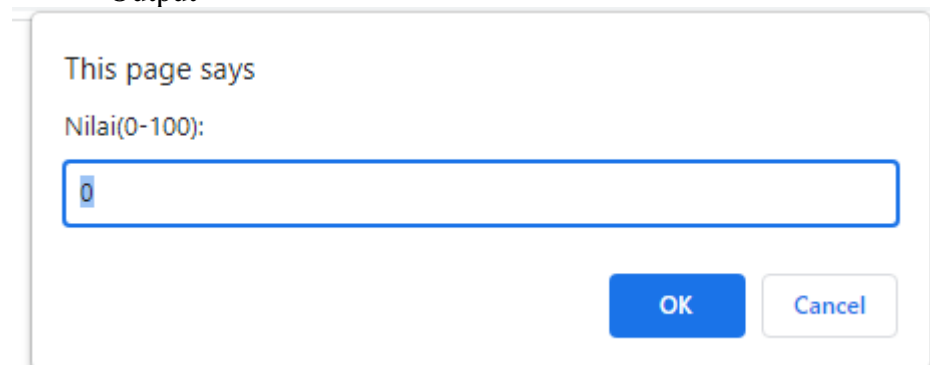
TUGAS PERTEMUAN 3

Tugas 1.

- Input

```
<html>
<head>
  <title>Tugas no.1</title>
</head>
<script language="Javascript">
  var nilai = prompt("Nilai(0-100): ", 0);
  var hasil = "";
  if(nilai >= 0 && nilai <=40){
    hasil="E";}
  else if(nilai >= 41 && nilai <= 55){
    hasil="D";}
  else if(nilai >=56 && nilai <= 60){
    hasil="C";}
  else if(nilai >=61 && nilai <= 65){
    hasil="BC";}
  else if(nilai >=66 && nilai <= 70){
    hasil="B";}
  else if(nilai >= 71 && nilai <= 80){
    hasil="AB";}
  else {
    hasil="A";}
  document.write('Grade Anda:' + hasil );
</script>
</html>
```

- Output



Tugas 2.

```
<!DOCTYPE html>
<html lang="en">
```

```
<head>
```

```
  <meta charset="UTF-8">
  <meta http-equiv="X-UA-Compatible" content="IE=edge">
  <meta name="viewport" content="width=device-width, initial-scale=1.0">
```

```
<title>Kalkulator</title>
</head>

<body>
  bilangan 1: <input type="text" name="bil1" id="bil1"><br> bilangan 2: <input type="text"
name="bil2" id="bil2"><br> Operator:
  <input type="submit" value="+" id="tambah">
  <input type="submit" value="-" id="kurang">
  <input type="submit" value="*" id="kali">
  <input type="submit" value="/" id="bagi"><br> Hasil: <input type="text" name="hasil"
id="hasil">

<script>
  const bil1 = document.getElementById('bil1')
  const bil2 = document.getElementById('bil2')

  const tambah = document.getElementById('tambah')
  const kurang = document.getElementById('kurang')
  const kali = document.getElementById('kali')
  const bagi = document.getElementById('bagi')

  const hasil = document.getElementById('hasil')

  tambah.addEventListener('click', () => {
    let result = Number(bil1.value) + Number(bil2.value)
    hasil.setAttribute('value', result)
  })

  kurang.addEventListener('click', () => {
    let result = Number(bil1.value) - Number(bil2.value)
    hasil.setAttribute('value', result)
  })

  kali.addEventListener('click', () => {
    let result = Number(bil1.value) * Number(bil2.value)
    hasil.setAttribute('value', result)
  })

  bagi.addEventListener('click', () => {
    let result = Number(bil1.value) / Number(bil2.value)
    hasil.setAttribute('value', result)
  })
</script>
```

</body>

</html>

- Output

bilangan 1:

bilangan 2:

Operator:

Hasil:

TUGAS PERTEMUAN 4 Modul 7

1.

```
<html lang="en">
```

```
<head>
```

```
  <title>Date</title>
```

```
</head>
```

```
<body>
```

```
<?php
```

```
    echo "1. ".date("d F Y")."<br/>";
```

```
    echo "2. ".date("l, d F Y")."<br/>";
```

```
    echo "<br/>";
```

```
    echo "3. ".date("H:i:s")."<br/>";
```

```
    echo "4. ".date("h:i:s A")."<br/>";
```

```
echo "<br/>";
```

```
echo "5. ".date("d/m/Y H:i:s")."<br/>";
```

```
?>
```

```
</body>
```

```
</html>
```

- Output

1. 23 December 2022

2. Friday, 23 December 2022

3. 11:58:08

4. 11:58:08 AM

5. 23/12/2022 11:58:08

2.

```
<!DOCTYPE html>
```

```
<html lang="en">
```

```
<head>
```

```
    <title>form data</title>
```

```
</head>
```

```
<body>
```

```
    <h1>Biodata</h1>
```

```
    <form method="POST" action="hasil.php">
```

```
        <table rules="rows">
```

```
            <tr>
```

```
                <td>Nama</td>
```

```
                <td><input type="text" name="nim"></td>
```

```
            </tr>
```

```
            <tr>
```

```
                <td>Nim</td>
```

```


        <td><input type="text" name="nama"></td>
    </tr>
    <tr>
        <td>
            <td>Tanggal lahir</td>
            <td><input type="date" name="tgllahir"></td>
        </tr>
        <tr>
            <td>Alamat</td>
            <td><input type="text" name="alamat"></td>
        </tr>
        <tr>
            <td>Hobi</td>
            <td><input type="text" name="hobi"></td>
        </tr>
        <td>Jenis Kelamin</td>
        <td><input type="radio" name="sts" value="Laki-
Laki"> Laki-Laki
        <input type="radio" name="sts" value="Perempuan">
Perempuan</td>
    </tr>

</table>
<br>
<button type="submit" name="submit"
value="Submit">Proses Data</button>
<button type="reset" name="reset"
value="reset">reset</button>
</body>
</html>

```

- Output

Biodata

Nama	<input type="text"/>
Nim	<input type="text"/>
Tanggal lahir	<input type="text" value="dd/mm/yyyy"/> 
Alamat	<input type="text"/>
Hobi	<input type="text"/>
Jenis Kelamin	<input type="radio"/> Laki-Laki <input type="radio"/> Perempuan
<input type="button" value="Proses Data"/> <input type="button" value="reset"/>	

MODUL 8

1.

```
<?php
```

```
include('proses_login.php');
```

```
?>
```

```
<!doctype html>
```

```
<html lang="en">
```

```
<head>
```

```
  <meta charset="utf-8">
```

```
  <meta name="viewport" content="width=device-width, initial-scale=1">
```

```
  <title>Bootstrap demo</title>
```

```
  <link href="https://cdn.jsdelivr.net/npm/bootstrap@5.2.2/dist/css/bootstrap.min.css"
rel="stylesheet" integrity="sha384-
Zenh87qX5JnK2Jl0vWa8Ck2rdkQ2Bzep5IDxbcnCeuOxjzrPF/et3URy9Bv1WTRi"
crossorigin="anonymous">
```

```
</head>
```

```
<body>
```

```
  <div class="mx-3">
```

```
    <form method="post" action="form_login.php">
```

```
      <div class="mb-3">
```

```
        <label for="exampleInputEmail1" class="form-label">Name</label>
```

```
        <input type="text" class="form-control" id="exampleInputEmail1" aria-
describedby="emailHelp" name="name">
```

```
      </div>
```

```
      <div class="mb-3">
```



```

        <label for="exampleInputEmail1" class="form-label">Email address</label>
        <input type="email" class="form-control" id="exampleInputEmail1" aria-
describedby="emailHelp" name="email">
        <div id="emailHelp" class="form-text">We'll never share your email with anyone
else.</div>
    </div>
    <button type="submit" class="btn btn-primary" name="submit">Submit</button>
</form>
<?php
if (isset($_POST['submit'])) {

```

```

    echo $name;
    echo '<br>';
    echo $email;
    echo '<br>';
    echo $date;
} ?>
</div>

```

```

<script src="https://cdn.jsdelivr.net/npm/bootstrap@5.2.2/dist/js/bootstrap.bundle.min.js"
integrity="sha384-
OERcA2EqJJCMA+/3y+gxIOqMEjwtxJY7qPCqsdltbNJuaOe923+mo//f6V8Qbsw3"
crossorigin="anonymous"></script>
</body>

```

```
</html>
```

- **Output**

Name

Email address

We'll never share your email with anyone else.

[Submit](#)

William Timothy Rumahorbo
williamtimothy47@gmail.com
23-12-2022 18:06:33

PERTEMUAN 4 (PHP)

Latihan 1

- **Input**

```

<html>
<head>
<title> Variabel </title>
</head>
<body>
<?php

```

```

$nilai_1 = 10;
$nilai_2 = 3;
$nilai_3 = 2 * $nilai_1 + 8 * $nilai_2;
echo "nilai = ", $nilai_3;
echo "<br>";
$jumlah = $nilai_1 + $nilai_2;
echo "hasil dari $nilai_1 + $nilai_2 adalah : $jumlah"; echo "<br><br>";
echo "\"Nama : William Timothy Rumahorbo\" <br>";
echo "NIM : 2170231009";
?>
</body>
</html>

```

- **Output**

```

nilai = 44
hasil dari 10 + 3 adalah : 13

>Nama : William Timothy Rumahorbo
NIM : 2170231009

```

Latihan 2

- **Input**

```

<html>
<head>
<title> Pemrograman PHP dengan Array</title>
</head>
<body>
<?php

```

```

$nama[] = "William";
$nama[] = "Timothy";
$nama[] = "Rumahorbo";
echo $nama[1] . $nama[2] . $nama[0];
echo "<br>";
?>
</body>
</html>

```

- **Output**

```

TimothyRumahorboWilliam

```

Latihan 3

- **Input**

```

<html>
<head>
<title> Konversi Tipe</title>
</head>
<body>

```

```

<?php
$a = 300.4;
echo $a;
echo "<br>";
echo "tipe Double : ", doubleval($a), "<br>";
echo "tipe integer : ", intval($a), "<br>";
echo "tipe string :", strval($a);
?>
</body>
</html>

```

- **Output**

```

300.4
tipe Double : 300.4
tipe integer : 300
tipe string :300.4

```

Latihan 4

- **Input**

```

<html>
<head>
<title>Tanggal</title>
</head>
<body>
<?php
echo date("m-F-Y, g:i:s a"); ?>
</body>
</html>

```

- **Output**

```

12-December-2022, 12:36:25 pm

```

Latihan 5

- **Input**

```

<html>
<head><title>LUAS PERSEGI PANJANG</title></head>
<h1>William Timothy Rumahorbo</h1>
<h3> APLIKASI PENGHITUNG LUAS PERSEGI PANJANG </h3>
<body>
<form actiton="" method="post">
<table border=0>
<tr>
<td>Panjang Persegi Panjang
<td>:
<td><input type="text" name="panjang"><br>
</tr>
<tr>
<td>Lebar Persegi Panjang
<td>:
<td><input type="text" name="lebar"><br>

```

```

</tr>
<tr>
    <td><input type="submit" name="input-data" value=Input>

</tr>
</table>
</form>
</body>
</html>
<h5> Hasil Perhitungan Luas Persegi Panjang </h5>
<?php
if (isset ($_POST["input-data"]))
{
$panjang=$_POST["panjang"];
$lebar=$_POST["lebar"];
$luas= $panjang*$lebar;
echo "Panjang Persegi Panjang Adalah : $panjang <br>";
echo "Lebar Persegi Panjang Adalah : $lebar <br>";
echo "Rumus : $panjang * $lebar <br>";
echo "Hasil : $luas";
}
?>
</body>
</html>

```

- Output

William Timothy Rumahorbo

APLIKASI PENGHITUNG LUAS PERSEGI PANJANG

Panjang Persegi Panjang :

Lebar Persegi Panjang :

Hasil Perhitungan Luas Persegi Panjang

1. \$_post (“Variable”)

- Input

```

<html>
<head>
    <title></title>
</head>
<body>
    <form method="POST" action="postAct.php">

```

```

<table>
  <tr>
    <td width="130">Nama</td>
    <td><input type="text" name="nama"></td>
  </tr>
  <tr>
    <td width="130">Email</td>
    <td><input type="text" name="email"></td>
  </tr>
  <tr>
    <td>
      <input type="submit" name="btnLogin"
value="Login">
      <input type="reset" name="reset" value="Reset">
    </td>
  </tr>
</table>
</body>
</html>

```

- Output

Nama	<input type="text"/>
Email	<input type="text"/>
<input type="button" value="Login"/> <input type="button" value="Reset"/>	

2. Post act.php

- Input

```

<?php
echo "<center>Nama :".$_POST['nama'].</center><br>";
echo "<center>Email :".$_POST['email'].</center><br>";
?>

```

- Output

Warning: Undefined array key "nama" in C:\xampp\htdocs\postAct.php on line 2

Nama :

Warning: Undefined array key "email" in C:\xampp\htdocs\postAct.php on line 3

Email :

3. Inc.php

- Input

```
<?php
$angka=90;
?>
```

4. Proses.php

- Input

```
<?php
include "inc.php";
echo $angka;
echo "<br>";
if ($angka==100){
    echo "Memuaskan";
} elseif ($angka<100&&$angka>=85) {
    echo "Sangat Baik";
} elseif ($angka<85&&$angka>=70) {
    echo "Baik";
} elseif ($angka<70&&$angka>=55) {
    echo "Cukup";
} elseif ($angka<55&&$angka>=0) {
    echo "Kurang";
}
?>
```

- Output

90
Sangat Baik

5. Linkcookies.php

- Input

```
<?php
setcookie("variable_cookies","ini adalah variable
cookies",time()+60);
echo "<a href=cekcookies.php>Cek Cookies</a>"
?>
```

- Output

[Cek Cookies](#)

6. Cekcookies.php

- Input

```
<?php
```

```

if (isset($variable_cookies)) {
    echo 'variable cookiesnya "$variable_cookies" nilainya adalah'
    .$variable_cookies;
} else {
    echo "Variable cookies belum diterapkan";
}
?>

```

- **Output**

Variable cookies belum diterapkan

7. Redirect.php

- **Input**

```

<html>
<head>
    <meta http-equiv="refresh" content="2;
url=https://localhost/modul8/test.html">
</head>
<body>
    Tes Redirect
</body>
</html>

```

- **Output**

Tes Redirect

8. Input.php

- **Input**

```

<!DOCTYPE html>
<html>
<head>
    <title></title>
</head>
<body>
    <form method="POST" action="hasil kirim.php">
        <table width="400" align="center" cellpadding="2"
cellspacing="2">
            <tr>
                <td width="130">Nama</td>

```

```

        <td><input type="text" name="nama"></td>
    </tr>
    <tr>
        <td colspan="2" align="center">
            <input type="submit" name="btnlogin"
value="Kirim">
            <input type="reset" name="reset" value="Reset">
        </td>
    </tr>
</table>
</form>
</body>
</html>

```

- Output

Nama

9. Hasil kirim.php

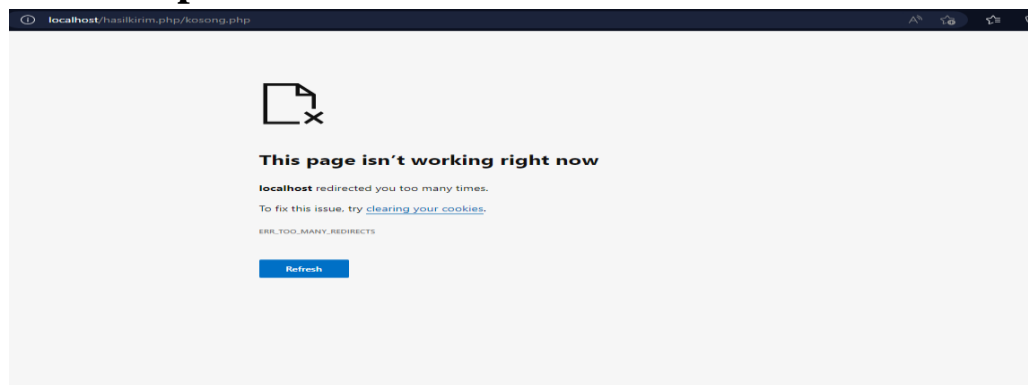
- Input

```

<?php
if (empty($_POST['nama'])) {
    header("Location:kosong.php");
} else {
    echo "<center>Nama :".$_POST['nama'].</center><br>";
}
?>

```

- Output



10. kosong.php

- Input

```
<?php
```

```
echo "Data Kosong";
```

```
?>
```

- Output

Data Kosong