

Total Revenue

49.217.151

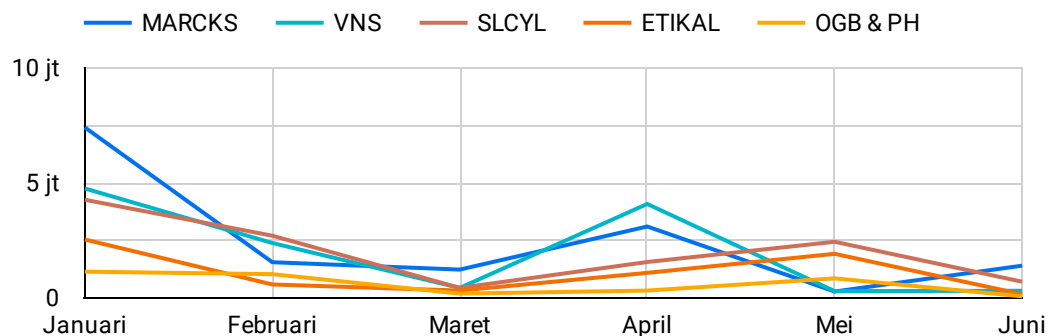
Transactions

350

Sold Products

9.176

Revenue Trend by Month



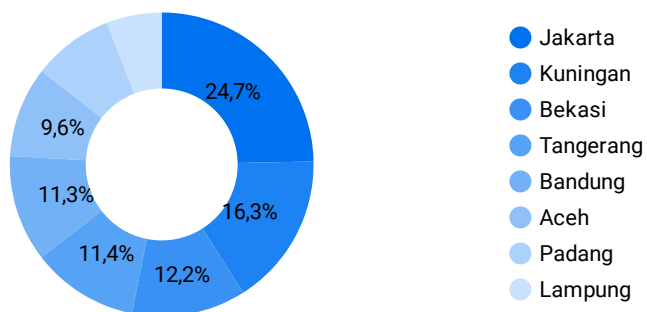
Total Revenue by Product

	Product	Number of Product	Total Revenue
1.	AMPICILLIN	1,3 rb	13 jt
2.	ACYCLOVIR DUS	1,3 rb	2,6 jt
3.	ALERGINE TABLET SA...	1 rb	2,7 jt
4.	TRAMADOL KAPSUL 5...	1 rb	8,3 jt
5.	KETOCONAZOLE TABL...	854	2,4 jt
6.	KLORPROMAZINA TAB...	840	4,7 jt
7.	PARACETAMOL	822	5,7 jt
8.	AMBROXOL HC	681	3,9 jt

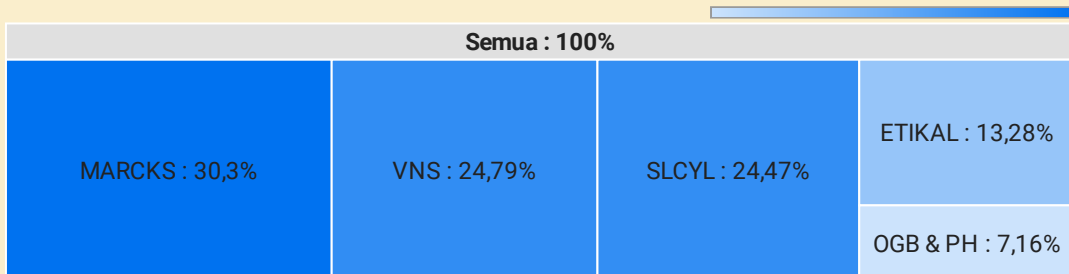
1 - 10 / 10



Revenue by Region



Revenue by Brand



	Date	Customers	Product	Number of...	Total Reven...
1.	31 Jan 2022	APOTEK SINAR JA...	AMPICILLIN	130	1.389.830
2.	19 Apr 2022	APOTEK SINAR JA...	AMPICILLIN	120	1.282.920
3.	27 Jan 2022	KLINIK GM	AMPICILLIN	98	1.047.718
4.	27 Jan 2022	KLINIK GM	AMPICILLIN	95	1.015.645
5.	7 Feb 2022	KLINIK SAHABAT	PARACETAMOL	130	902.200
6.	11 Feb 2022	APOTEK MAJA	TRAMADOL K...	98	852.698
7.	31 Jan 2022	APOTEK MERDEKA	AMBROXOL HC	67	774.654
8.	10 Feb 2022	APOTEK TAPAK	AMPICILLIN	67	716.297
9.	22 Mar 2022	KLINIK GM	AMPICILLIN	67	716.297
10.	21 Apr 2022	KLINIK GM	AMPICILLIN	67	716.297

1 - 100 / 340

