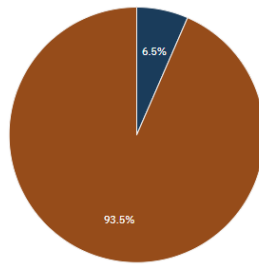


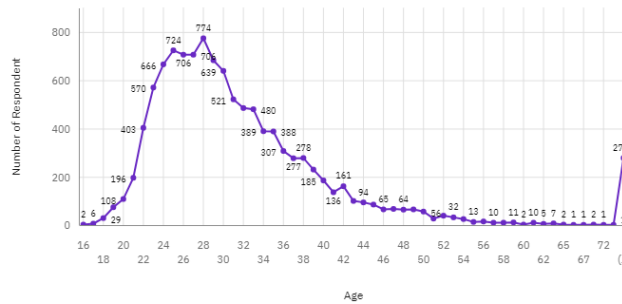
## Respondent classified by Gender

Gender

● Woman ● Man



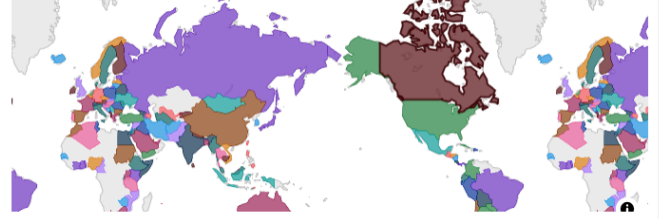
## Respondent Count by Age



## Respondent Count for Countries

Country

● United Kingdom ● Lithuania ● Czech Republic ● Germany  
● India ● Philippines ● Pakistan ● Canada  
● Italy ● Latvia ● Poland ● Bulgaria  
● Sweden ● Israel ● Russian Federation ● France  
● Hungary ● United States ● Brazil ● Australia



## Respondent by Gender, classified by Formal Education Level

Gender

● Man ● Woman

