





Story Map Template by Avion.								
Story Map					View Personas			
User Onboarding		Lobby & Setup			Game-Initialisation	In-Game		Post-Game
Welcome Screen	Account Selection	Creating a Lobby	Joining a Lobby	Lobby Management	Input Prompt	Countdowns	Drawing	Post Game Screen
↓ Sprint 1								
Land onto a Welcome (Home) Screen.	View Account Management Screen with Login Options	View a Lobby type layout screen.	Enter/Paste the Lobby Code.	See who is in the Lobby.			View a drawing canvas.	
		Copy Lobby Code to Clipboard		Option to start a game if minimum players have joined.			Be able to draw on the canvas.	
	Create an Account with a Username, Name and Password.							
	Login as a Registered Account.							
↓ Sprint 2								
	Select a Guest Account Option for Login.					View a countdown initiating the game.	View a tool selection box.	
	Enter my name for my Guest Account.					View a countdown when drawing.	Select a Drawing Pen	
	Login as a Guest.						Select an Eraser	
↓ Sprint 3								
Accept Cookies.					Enter my own drawing prompt	View a countdown when prompting.	Be notified that a player is drawing/entering a Prompt.	Option to Remain in the Same lobby and return to the Lobby Screen for a New Game.
					Be notified that a player is entering a Prompt if it is not my turn to enter a Prompt.			Option to Leave Lobby Session and Return to Lobby Management Screen
					Select a pre-listed prompt from a Random Set of prompts.			
↓ Sprint 4								
		Select Lobby Name				View a countdown when guessing.	Select a Pen Colour	Option to Export all Drawings and Prompts.
							Select a Pen Size	View all Drawings.
							Select a Shape Tool which allows for basic shapes (Square, Circle, Rectangle).	View all Associated Prompts.

Avatar				
Name	Muaawiyah Dadabhay	Muhammed Raees Dindar	Taahir Kolia	Irfaan Mia
Avatar Thumbnail	