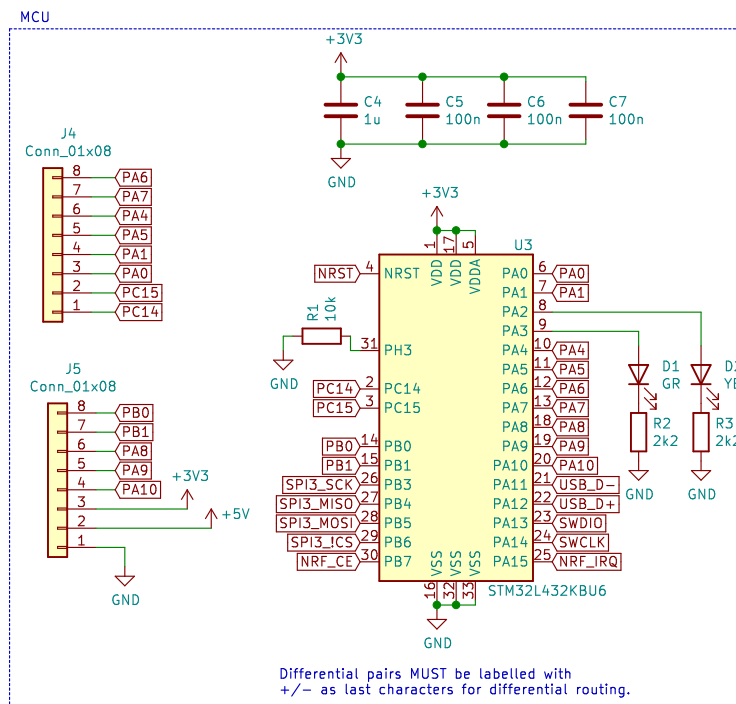
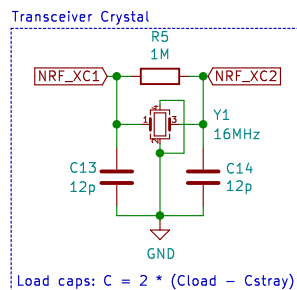


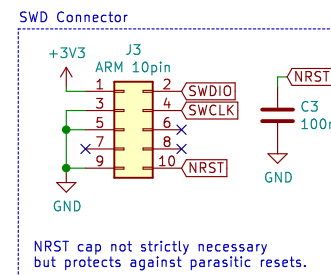
Route as 50 Ohm controlled impedance traces.
Follow datasheet regarding layout.
Passive antenna.



Differential pairs MUST be labelled with
+/- as last characters for differential routing.

STM32L432KBU datasheet:
'No external termination series resistors are required
on USB_DP (D+) and USB_DM (D-); the matching
impedance is already included in the embedded driver.'

STM32 MCU has internal USB pull-up resistors. (AN4879)



NRST cap not strictly necessary
but protects against parasitic resets.

Devmonk Systems

Sheet: /
File: STRF.sch

Title: NRF24 Master

Size: A4	Date: 2021-01-07
----------	------------------

KiCad E.D.A.	kicad (5.1.9)-1
--------------	-----------------

Rev: 1.0

Id: 1/1