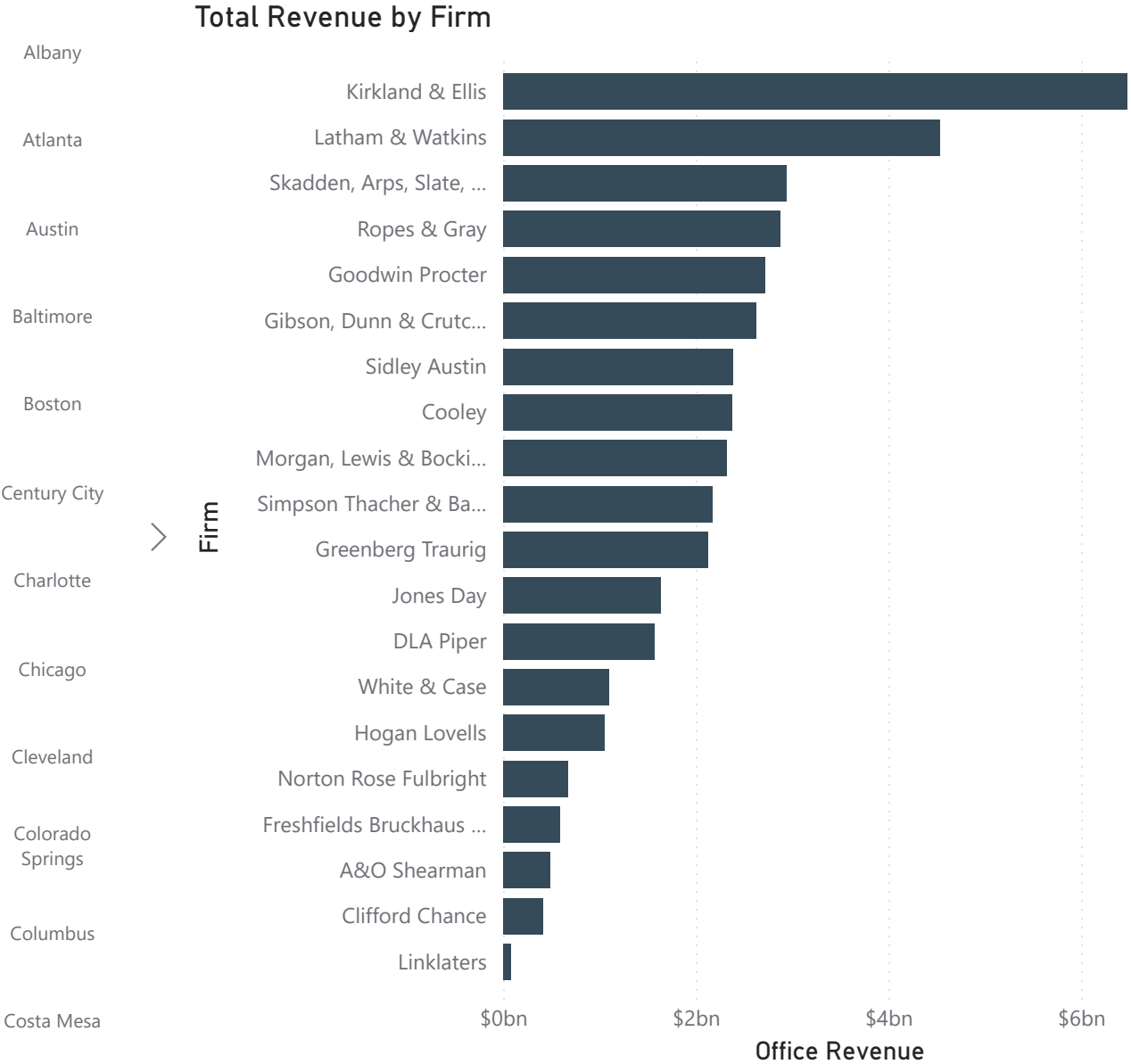
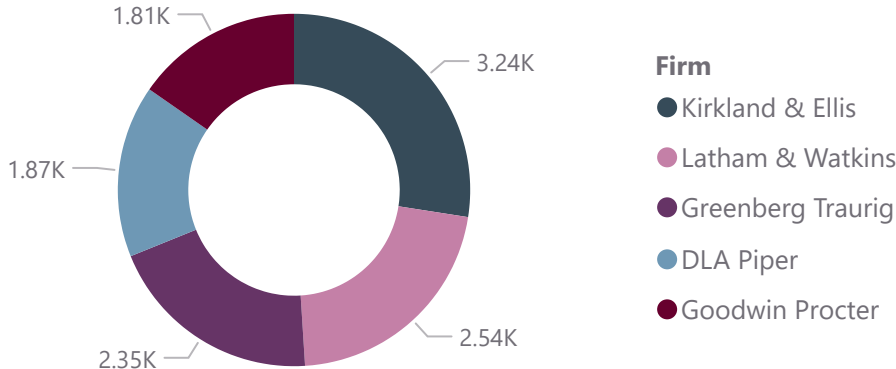


Top 20 Law Firms - US Office Revenue



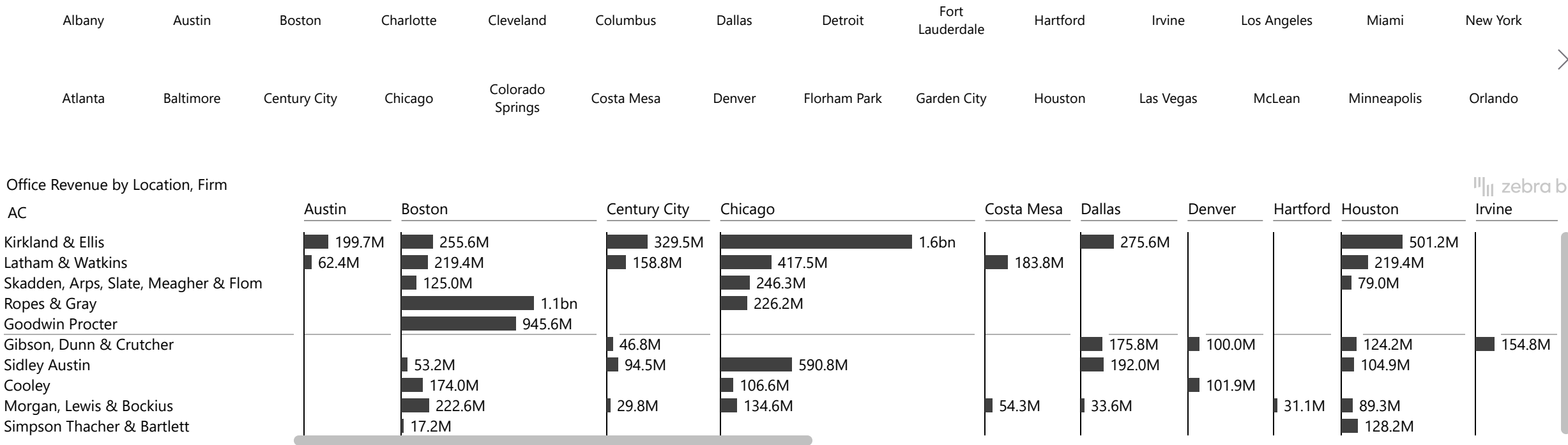
Attorneys Per Location



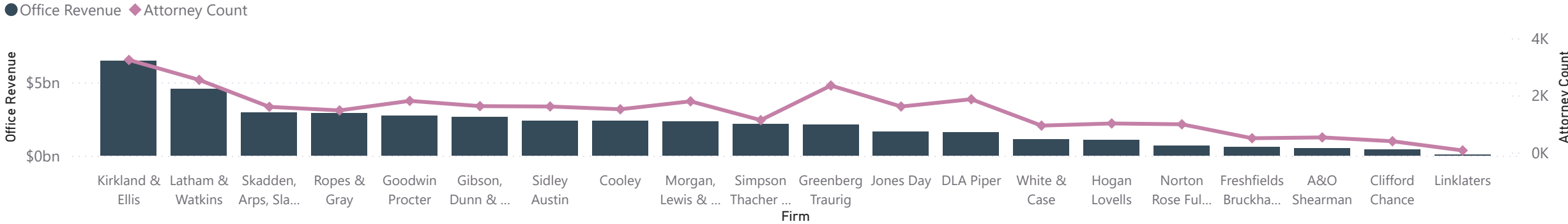
Office Revenue	Firm	Attorney Count	Location
\$1,887,165,000	Kirkland & Ellis	945	New York
\$1,575,633,000	Kirkland & Ellis	789	Chicago
\$1,469,184,000	Simpson Thacher & Bartlett	768	New York
\$1,457,534,000	Skadden, Arps, Slate, Meagher & Flom	793	New York
\$1,330,864,000	Latham & Watkins	746	New York
\$1,086,150,000	Ropes & Gray	557	Boston
\$1,008,150,000	Ropes & Gray	517	New York
\$945,630,000	Goodwin Procter	630	Boston
\$925,896,000	Latham & Watkins	519	Washington
\$809,726,000	Gibson, Dunn & Crutcher	502	New York
\$714,476,000	Goodwin Procter	476	New York
\$41,129,390,060			

Revenue calculated with "The 2022 Global 100 Ranked by Profits Per Equity Partner" figures and Attorney Count as of Nov. 2024 (from respective website)

Top 20 Law Firms - US Office Revenue



Office Revenue\ Attorney Count



Top 20 Law Firms - US Office Revenue

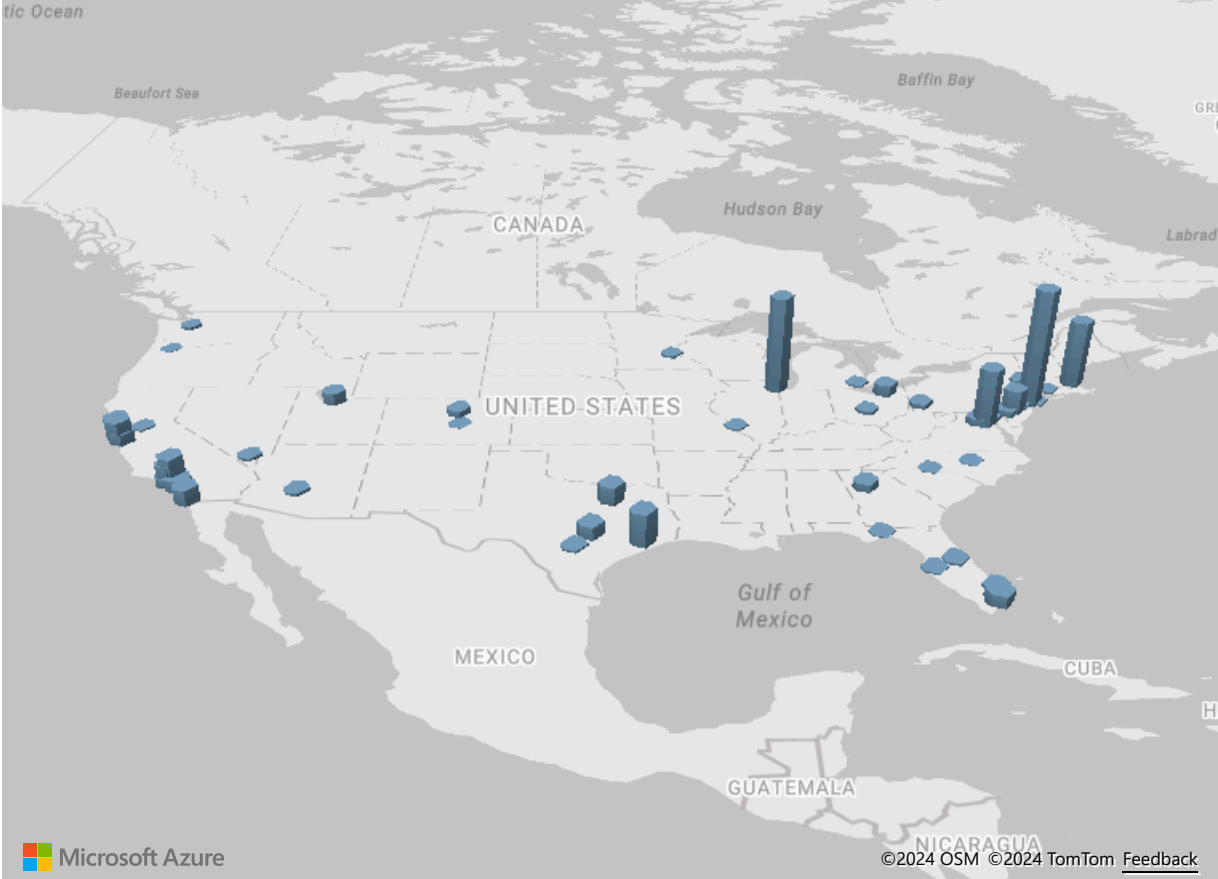
AlbanyAustinBostonCharlotteClevelandColumbusDallasDetroitFort LauderdaleHartfordIrvineLos AngelesMiamiNew York

AtlantaBaltimoreCentury CityChicagoColorado SpringsCosta MesaDenverFlorham ParkGarden CityHoustonLas VegasMcLeanMinneapolisOrlando

Firm

A&O Shearman	Gibson, Dunn & Crutcher	Kirkland & Ellis	Ropes & Gray
Clifford Chance	Goodwin Procter	Latham & Watkins	Sidley Austin
Cooley	Greenberg Traurig	Linklaters	Simpson Thacher & Bartlett
DLA Piper	Hogan Lovells	Morgan, Lewis & Bockius	Skadden, Arps, Slate, Meagher & Flom
Freshfields Bruckhaus Deringer	Jones Day	Norton Rose Fulbright	White & Case

Highest Office Revenue and Firm by Location



Revenue calculated with "The 2022 Global 100 Ranked by Profits Per Equity Partner" figures and Attorney Count as of Nov. 2024 (from respective website)