



HR DASHBOARD

AVERAGE AGE

37

EMPLOYEE COUNT

1480

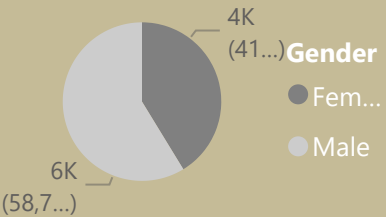
AVERAGE DISTANE FROM HOME

9,22

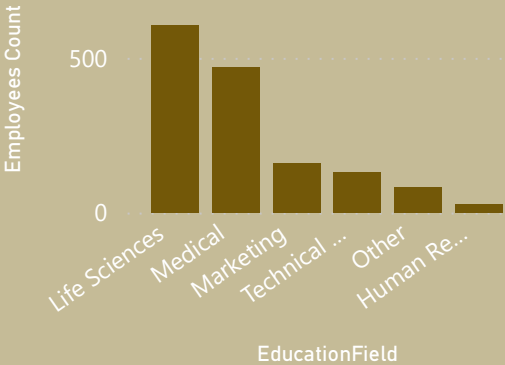
AVERAGE MONTHLY INCOME

6,505K

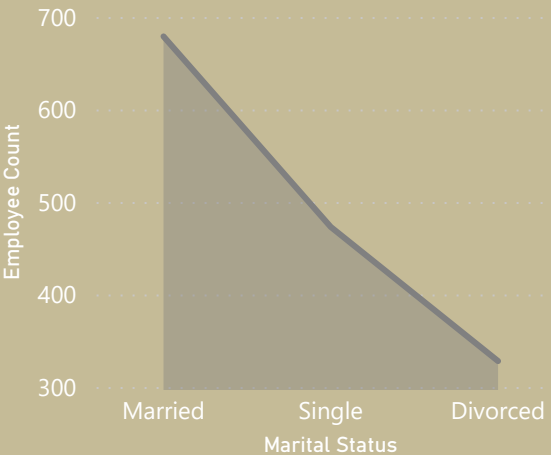
YEARS AT COMPANY BY GENDER



EMPLOYEE COUNT BY EDUCATION FIELD



MARITAL STATUS



JobRole	1	2	3	4	Total
Healthcare Representative	27	19	43	43	132
Human Resources	10	16	13	13	52
Laboratory Technician	56	48	76	81	261
Manager	21	21	27	33	102
Manufacturing Director	27	33	49	38	147
Research Director	15	16	27	22	80
Research Scientist	55	53	90	95	293
Sales Executive	70	55	91	113	329
Sales Representative	12	21	28	23	84
Total	293	282	444	461	1480

No

Yes

Human Resources

Life Sciences

Marketing

Female

Male

18-25

26-35

36-45

46-55

55+

