


Metamask Setup

1. Download Metamask Extension at <https://metamask.io/>



2. Create an Account

Create Password

Nueva contraseña (mínimo [8] caracteres)

Confirmar contraseña

CREATE

Import with seed phrase



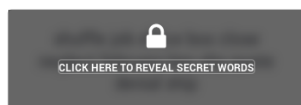
3. Download or save in a safe place your secret backup phrase



Secret Backup Phrase

Your secret backup phrase makes it easy to back up and restore your account.

WARNING: Never disclose your backup phrase. Anyone with this phrase can take your Ether forever.



NEXT



Tips:

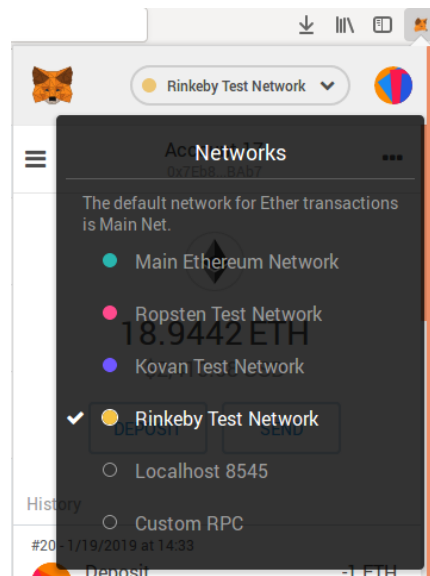
Store this phrase in a password manager like 1Password.

Write this phrase on a piece of paper and store in a secure location. If you want even more security, write it down on multiple pieces of paper and store each in 2 - 3 different locations.

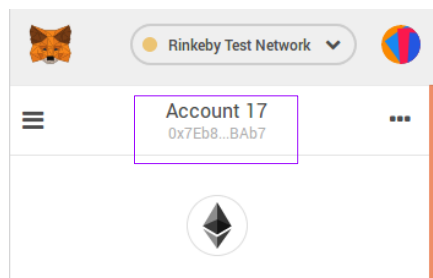
Memorize this phrase.

[Download this Secret Backup Phrase](#) and keep it stored safely on an external encrypted hard drive or storage medium.

4. Log in to Metamask and select Rinkeby Testnet



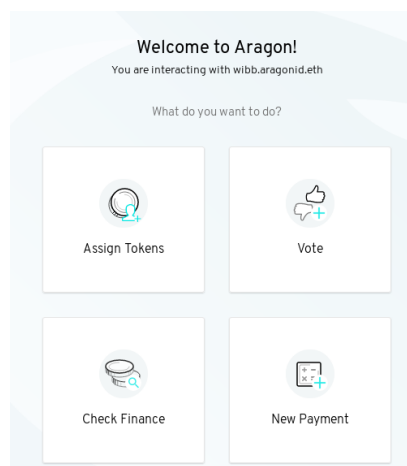
6. Copy address to clipboard



7. Send your address via twitter DM @wiblockchainbcn or meetup group “Women in Blockchain Barcelona (WIBB)” and wait for your WIBB token transaction in the following hours/days

WIBB DAO

1. Open WIBB DAO: <https://rinkeby.aragon.org/#/wibb.aragonid.eth/>



2. Select “Token Manager” on the left menu or “Assign Tokens” on the main page

The screenshot displays the 'Token Manager' interface for a token named 'WIBB'. On the left, a sidebar menu lists 'Home', 'Token Manager' (selected), 'Voting', 'Finance', 'Permissions', 'Apps', and 'Settings'. The main content area is divided into three sections: a table of token holders, 'Token Info', and 'Ownership Distribution'.

HOLDER	BALANCE	
0x7Eb86f460b58550c29020A42ac0a61614BE6BAb7	1000	...
0xd7c3ffa562B3106fe40CAE5146075296D8474dAc	10	...
0x174e6D7d99595a36ed1eBc59103F0C8087dA2b0E	8	...

TOKEN INFO

- Total Supply: 1018
- Transferable: YES
- Token: WIBB

OWNERSHIP DISTRIBUTION

Token Holder Stakes

- 0x7Eb86f460b58550c2... 98%
- 0xd7c3ffa562B3106fe40... 1%
- 0x174e6D7d99595a36ed... 1%

An 'Assign Tokens' button is located in the top right corner.

3. Check if your address is already with the token holders and see how many tokens you have. On your right menu you can also see the %of your stake and the rest of the member’s stakes.