

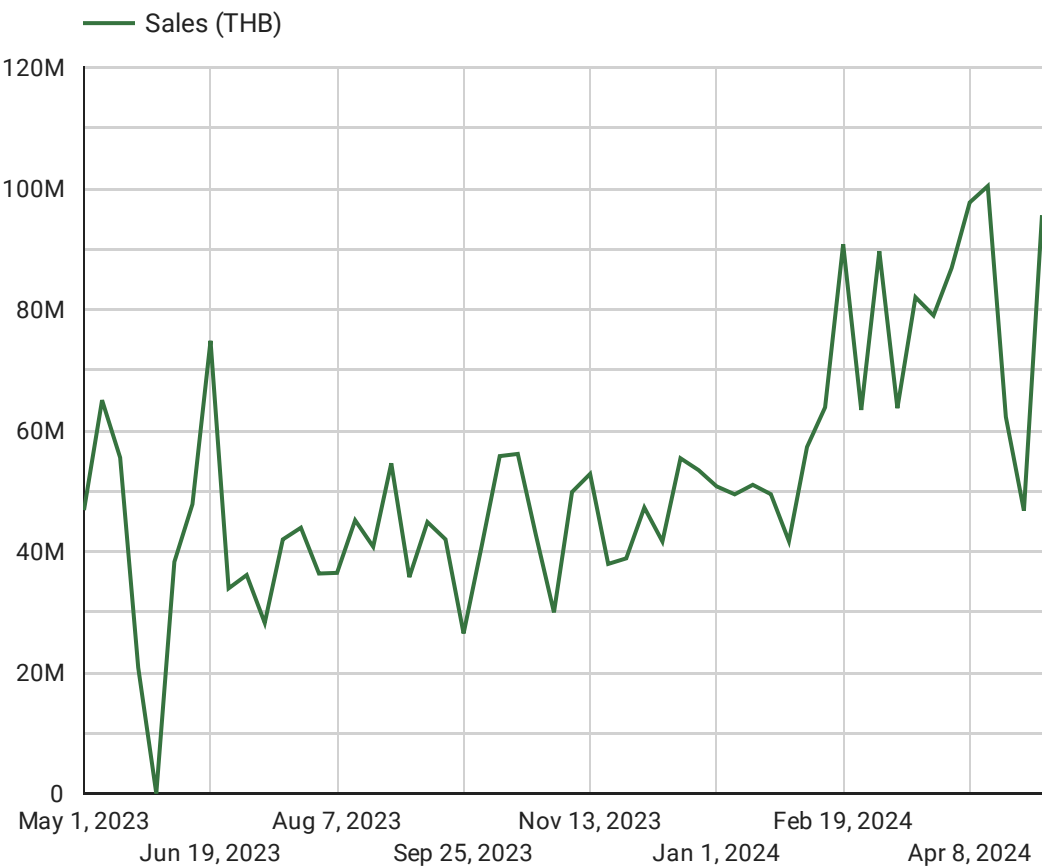
Sales Performance Dashboard

Select date range

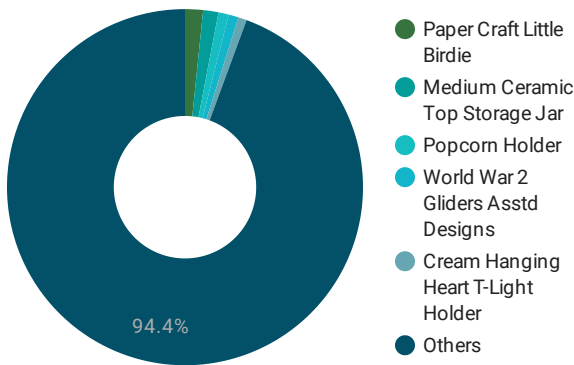
Total Sales Revenue (THB)
2.82B

Total Quantity Sold
5.59M

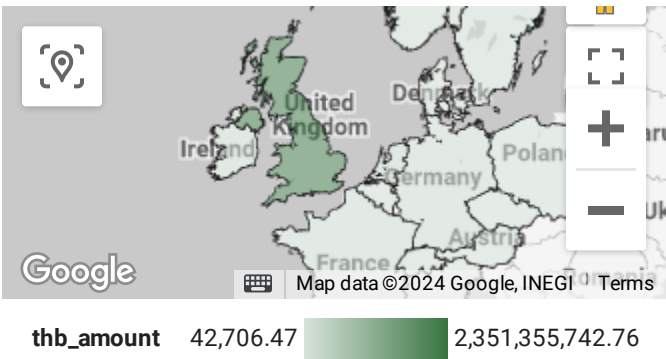
Sales Trend



% Sales of Top Products



Sales by Country



Top 10 Products

	Product Name	Sales (THB) ▾
1.	Paper Craft Little Birdie	45,894,407.44
2.	Medium Ceramic Top Storage Jar	39,222,363.4
3.	Popcorn Holder	26,379,111.38
4.	World War 2 Gliders Asstd Designs	25,432,808.69
5.	Cream Hanging Heart T-Light Holder	21,549,728.08
6.	Assorted Colour Bird Ornament	18,821,779.98

Customer Insights Dashboard

Select date range

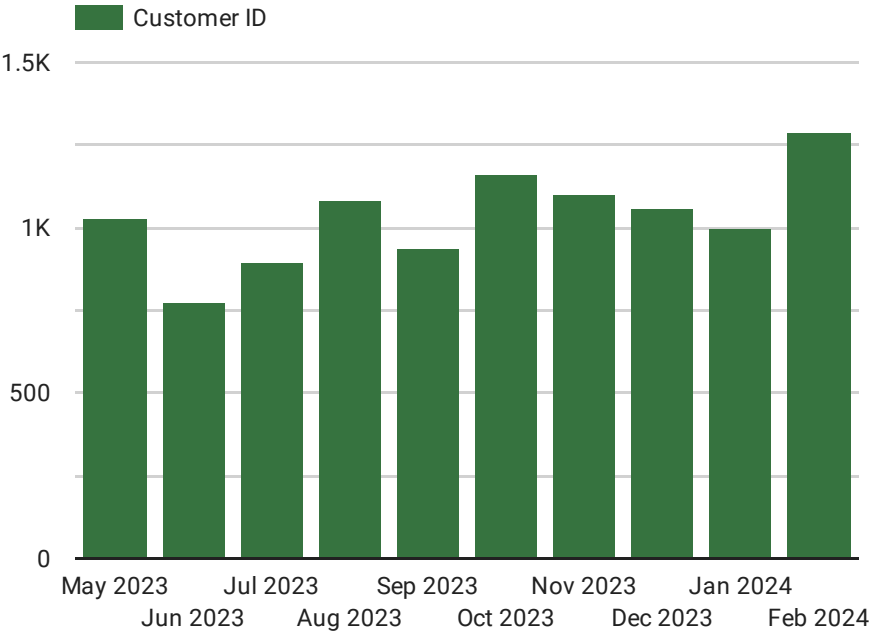
Unique Customers

4,718

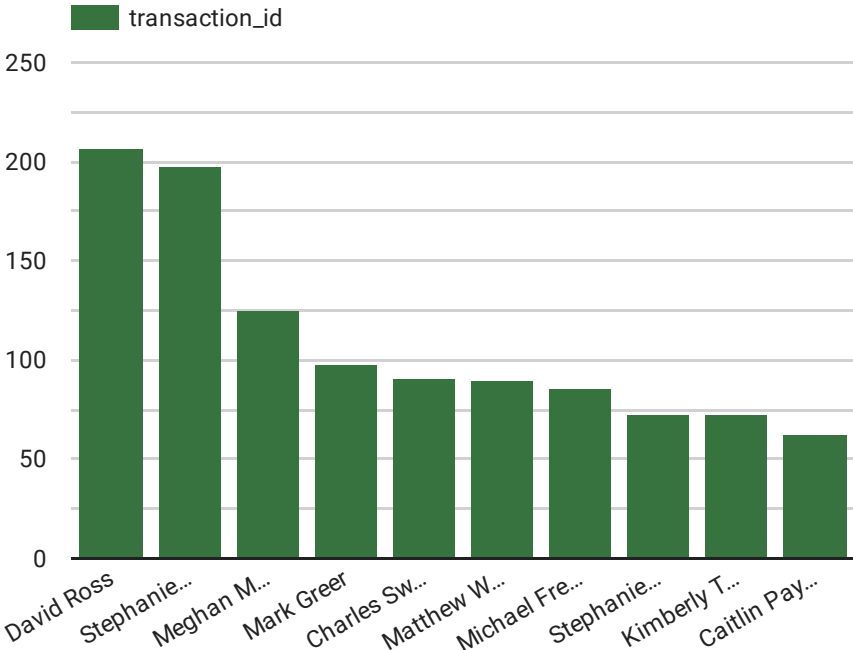
Average Basket Size (THB)

142,410.17

Monthly Customer Number



Customer Purchase Frequency



Top Customers

Customer Name		Purchased (THB) ▾
1.	Stephanie Williamson	94,693,811.61
2.	John Burns	45,895,443.71
3.	Stephanie Navarro	41,045,326.67
4.	Anthony Moran	40,132,262.32
5.	Sarah Lucero	40,085,822.03
6.	David Harrell	40,065,423.44
7.	Kelly Foster	37,350,619.43
8.	Alexis Johnson	30,975,024.02
9.	Micheal Stout	28,765,515.13
10.	Samantha Walker	28,542,776.2