

# Security Auditing Dashboard

Username

naveen

Password

.....

Register

Login

Login successful!

Excel File

Drag and Drop or Select Files

File 'sample\_data.xlsx' uploaded and data imported successfully.

Select Table

× audit\_com

× security\_issues

× patching\_status

×



Select Columns

× audit\_com: Sector\_of\_org

× audit\_com: Geographical\_detail

× security\_issues: Severity\_of\_issue

×



× patching\_status: Vulnerability\_reported\_during\_first\_audit

Filter for audit\_com:Sector\_of\_org

Enter filter for audit\_com:Sector\_of\_org

Filter for audit\_com:Geographical\_detail

Enter filter for audit\_com:Geographical\_detail

Filter for security\_issues:Severity\_of\_issue

Enter filter for security\_issues:Severity\_of\_issue

Filter for  
patching\_status:Vulnerability\_reported\_during\_first\_audit

Enter filter for patching\_status:Vulnerability\_reported\_during\_first\_audit

Graph Type for audit\_com:Sector\_of\_org

Bar Graph

×



Graph Type for audit\_com:Geographical\_detail

Pie Chart

×



Graph Type for security\_issues:Severity\_of\_issue

Area Chart

×



Graph Type for  
patching\_status:Vulnerability\_reported\_during\_first\_audit

Bar Graph

×

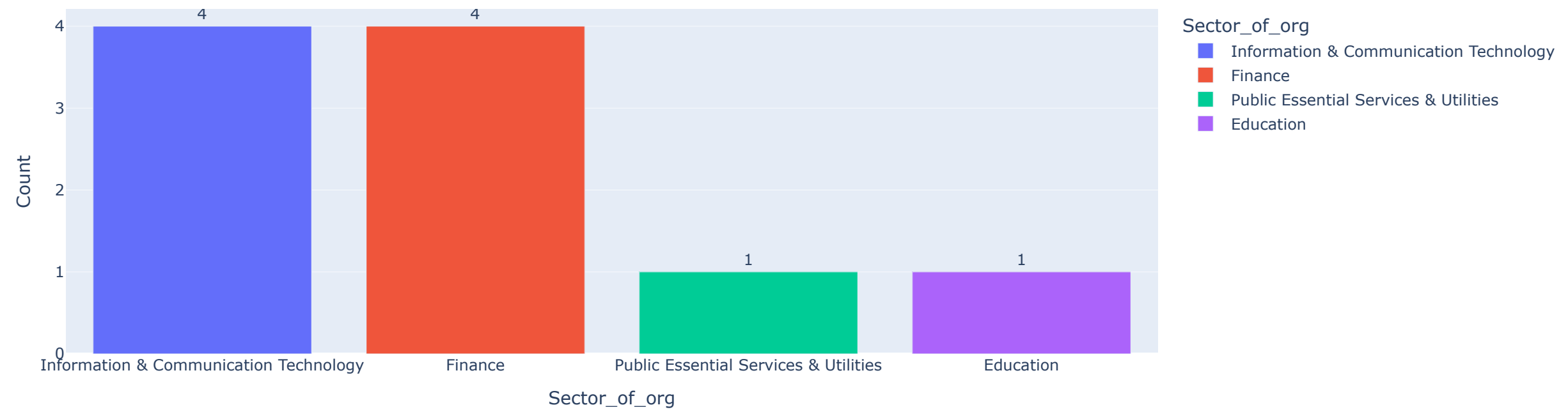


Retrieve Data


Plot Graph

Bar Graph for audit\_com - Sector\_of\_org

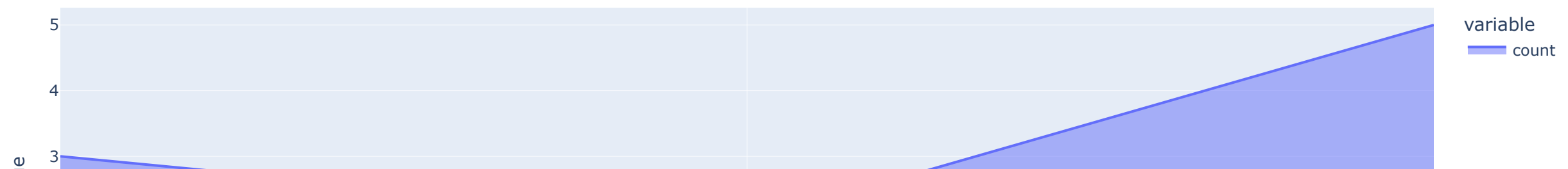


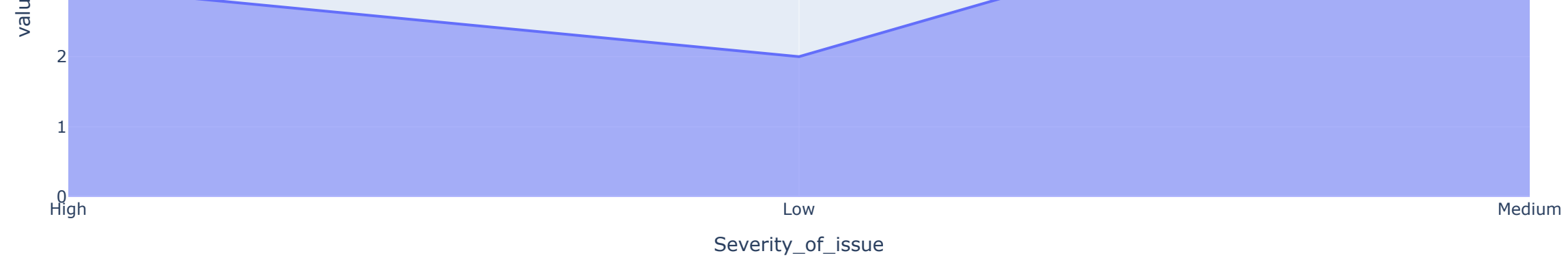


Pie Chart for audit\_com - Geographical\_detail



Area Chart for security\_issues - Severity\_of\_issue





Bar Graph for patching\_status - Vulnerability\_reported\_during\_first\_audit

