

Flask

```
(venv) PS C:\labki\cw_nauka_gita> flask run
* Debug mode: off
WARNING: This is a development server. Do not use it in a production deployment. Use a production WSGI server instead.
* Running on http://127.0.0.1:5000
Press CTRL+C to quit
127.0.0.1 - - [23/Mar/2024 17:29:06] "GET / HTTP/1.1" 200 -
127.0.0.1 - - [23/Mar/2024 17:29:06] "GET /favicon.ico HTTP/1.1" 404 -
127.0.0.1 - - [23/Mar/2024 17:30:57] "GET / HTTP/1.1" 200 -
127.0.0.1 - - [23/Mar/2024 17:31:24] "GET /hello/ HTTP/1.1" 200 -
127.0.0.1 - - [23/Mar/2024 17:31:27] "GET /hello/maciej HTTP/1.1" 200 -
```

Http request

```
macie@DESKTOP-8B93BMD MINGW64 /c/labki/cw_nauka_gita (master)
$ curl http://127.0.0.1:5000/
  % Total    % Received % Xferd  Average Speed   Time    Time     Time  Current
                                 Dload  Upload   Total   Spent    Left   Speed
100   159  100   159    0     0  49271      0  --:--:-- --:--:-- --:--:-- 53000<!
DOCTYPE html>
<html lang="en">
<head>
  <meta charset="UTF-8">
  <title>FlaskBlog</title>
</head>
<body>
  <h1>Welcome to FlaskBlog</h1>
</body>
</html>

macie@DESKTOP-8B93BMD MINGW64 /c/labki/cw_nauka_gita (master)
$ curl http://127.0.0.1:5000/hello/<name>
bash: syntax error near unexpected token `newline'

macie@DESKTOP-8B93BMD MINGW64 /c/labki/cw_nauka_gita (master)
$ curl http://127.0.0.1:5000/hello/
  % Total    % Received % Xferd  Average Speed   Time    Time     Time  Current
                                 Dload  Upload   Total   Spent    Left   Speed
100    74  100    74    0     0   5749      0  --:--:-- --:--:-- --:--:-- 6166<!
doctype html>
<title>Hello from Flask</title>





  <h1>Hello, World!</h1>

macie@DESKTOP-8B93BMD MINGW64 /c/labki/cw_nauka_gita (master)
$ curl http://127.0.0.1:5000/hello/maciej
  % Total    % Received % Xferd  Average Speed   Time    Time     Time  Current
                                 Dload  Upload   Total   Spent    Left   Speed
100    74  100    74    0     0  21173      0  --:--:-- --:--:-- --:--:-- 24666<!
doctype html>
<title>Hello from Flask</title>

  <h1>Hello maciej!</h1>

macie@DESKTOP-8B93BMD MINGW64 /c/labki/cw_nauka_gita (master)
$ |
```

← → ↻ ⓘ 127.0.0.1:5000

 Gmail  YouTube  Mapy  Tłumacz

Welcome to FlaskBlog

```
main.py app.py ×
1 from flask import Flask, render_template
2 from markupsafe import escape
3 app = Flask(__name__)
4
5
6 @app.route('/')
7 def index():
8     return render_template('index.html')
9
10
11 @app.route('/hello/')
12 @app.route('/hello/<name>')
13 def hello(name="Maciej"):
14     return render_template('hello.html', name=name)
15
```

```
macie@DESKTOP-8B93BMD MINGW64 /c/labki/cw_nauka_gita (master)
$ curl http://127.0.0.1:5000/hello/
  % Total    % Received % Xferd  Average Speed   Time    Time     Time  Current
                                 Dload  Upload   Total   Spent    Left    Speed
100   74   100    74    0     0  21356      0  --:--:-- --:--:-- --:--:-- 24666<!doctype html>
<title>Hello from Flask</title>

  <h1>Hello Maciej!</h1>

macie@DESKTOP-8B93BMD MINGW64 /c/labki/cw_nauka_gita (master)
$ curl http://127.0.0.1:5000/hello/
```

```
Requirement already satisfied: Flask==2.3.2 in c:\users\macie\appdata\local\programs\python\python311\lib\site-packages (from -r requirements.txt (line 1)) (2.3.2)
Requirement already satisfied: Werkzeug==2.3.3 in c:\users\macie\appdata\local\programs\python\python311\lib\site-packages (from Flask==2.3.2->-r requirements.txt (line 1)) (3.0.1)
Requirement already satisfied: Jinja2>=3.1.2 in c:\users\macie\appdata\local\programs\python\python311\lib\site-packages (from Flask==2.3.2->-r requirements.txt (line 1)) (3.1.3)
Requirement already satisfied: itsdangerous>=2.1.2 in c:\users\macie\appdata\local\programs\python\python311\lib\site-packages (from Flask==2.3.2->-r requirements.txt (line 1)) (2.1.2)
Requirement already satisfied: click>=8.1.3 in c:\users\macie\appdata\local\programs\python\python311\lib\site-packages (from Flask==2.3.2->-r requirements.txt (line 1)) (8.1.7)
Requirement already satisfied: blinker>=1.6.2 in c:\users\macie\appdata\local\programs\python\python311\lib\site-packages (from Flask==2.3.2->-r requirements.txt (line 1)) (1.7.0)
Requirement already satisfied: colorama in c:\users\macie\appdata\local\programs\python\python311\lib\site-packages (from click>=8.1.3->Flask==2.3.2->-r requirements.txt (line 1)) (0.4.6)
Requirement already satisfied: MarkupSafe>=2.0 in c:\users\macie\appdata\local\programs\python\python311\lib\site-packages (from Jinja2>=3.1.2->Flask==2.3.2->-r requirements.txt (line 1)) (2.1.5)
```

[notice] A new release of pip is available: 23.2.1 -> 24.0

[notice] To update, run: python.exe -m pip install --upgrade pip

pip install pylint

Requirement already satisfied: pylint in c:\users\macie\appdata\local\programs\python\python311\lib\site-packages (3.1.0)

Requirement already satisfied: platformdirs>=2.2.0 in c:\users\macie\appdata\local\programs\python\python311\lib\site-packages (from pylint) (4.2.0)

Requirement already satisfied: astroid<3.2.0-dev0,>=3.1.0 in c:\users\macie\appdata\local\programs\python\python311\lib\site-packages (from pylint) (3.1.0)

Requirement already satisfied: isort!=5.13.0,<6,>=4.2.5 in c:\users\macie\appdata\local\programs\python\python311\lib\site-packages (from pylint) (5.13.2)

Requirement already satisfied: mccabe<0.8,>=0.6 in c:\users\macie\appdata\local\programs\python\python311\lib\site-packages (from pylint) (0.7.0)

Requirement already satisfied: tomlkit>=0.10.1 in c:\users\macie\appdata\local\programs\python\python311\lib\site-packages (from pylint) (0.12.4)

Requirement already satisfied: dill>=0.3.6 in c:\users\macie\appdata\local\programs\python\python311\lib\site-packages (from pylint) (0.3.8)

Requirement already satisfied: colorama>=0.4.5 in c:\users\macie\appdata\local\programs\python\python311\lib\site-packages (from pylint) (0.4.6)

[notice] A new release of pip is available: 23.2.1 -> 24.0

[notice] To update, run: python.exe -m pip install --upgrade pip

pylint app.py

***** Module app

app.py:1:0: C0114: Missing module docstring (missing-module-docstring)

app.py:7:0: C0116: Missing function or method docstring (missing-function-docstring)

app.py:13:0: C0116: Missing function or method docstring (missing-function-docstring)

app.py:2:0: W0611: Unused escape imported from markupsafe (unused-import)

Your code has been rated at 4.29/10 (previous run: 4.29/10, +0.00)

make: *** [MakeFile:8: lint] Error 20

macie@DESKTOP-8B93BMD MINGW64 /c:/labki/cw_nauka_gita (master)

\$ |

Open a pull request

Create a new pull request by comparing changes across two branches. If you need to, you can also [compare across forks](#). [Learn more about diff comparison](#)



base: master



compare: feature/Makefile

✓ **Able to merge.** These branches can be automatically merged.



Add a title

Feature/makefile

Add a description

Write

Preview

H

B

I

≡

<>

🔗

⋮

⋮

🔍

🔗

@

🔗

↩

🔗

Dodanie nowych zmian z lab dot. MakeFile

📖 Markdown is supported

📎 Paste, drop, or click to add files

Create pull request

🔔 Remember: contributors to this repository should follow our [GitHub Community Guidelines](#).

Add more commits by pushing to the [feature/Makefile](#) branch on [wrx82013/cw_nauka_gita](#)



Require approval from specific reviewers before merging

[Rulesets](#) ensure specific people approve pull requests before they're merged.

Add rule



Continuous integration has not been set up

[GitHub Actions](#) and [several other apps](#) can be used to automatically catch bugs and enforce style.




✓ This branch has no conflicts with the base branch

Merging can be performed automatically.

Merge pull request



You can also [open this in GitHub Desktop](#) or view [command line instructions](#).

 cw_nauka_gita

Public

Pin

Unwatch 1

master

2 Branches

0 Tags

Go to file

Add file

<> Code

wrx82013

remove unused files

d36b2fa · now

10 Commits

templates	added files	1 hour ago
Makefile	refactor makefile	14 minutes ago
README.md	update readme	9 minutes ago
app.py	refactor makefile	14 minutes ago
requirements.txt	added files	1 hour ago

README

1 commit 2 commit 3 commit

Instalacja

Aby zainstalować niezbędne zależności, a następnie aplikację wykonaj poniższe kroki:

1. Sklonuj repozytorium:
2. Przejdź do katalogu projektu:

Dostępne make : [lib - (instalacja library) test - (uruchomienie testów apk) lint - (odpalenie lintera) run - (uruchomienie aplikacji)]

3.Uruchom aplikację poprzez : make run -f MakeFile