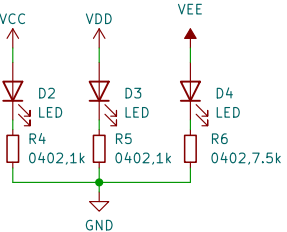
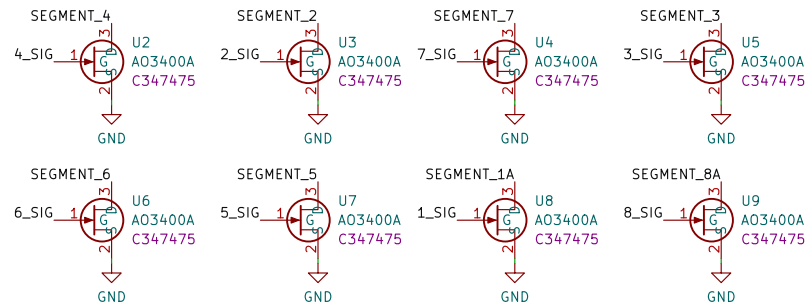
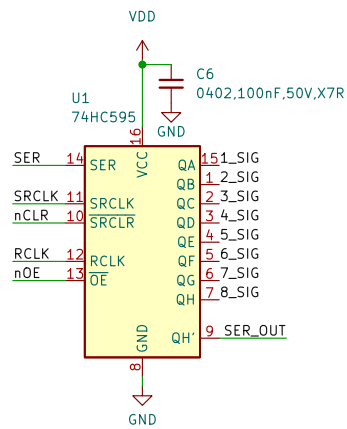
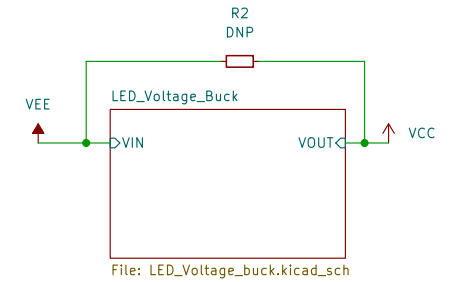
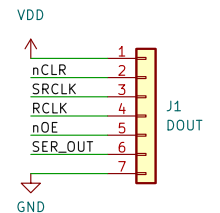
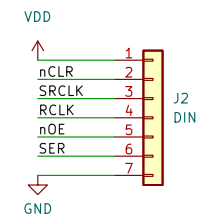
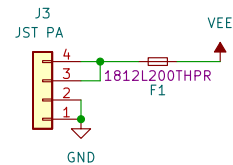
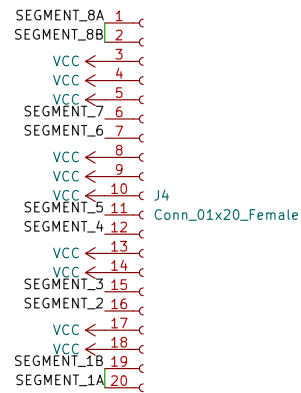


CHANGELOG/NOTES  
REV A: Initial Commit

RCLK pushes bits to output  
SRCLK shifts bits  
nOE does PWM Control on output  
SER loads in data serially



- H1 MountingHole
- H2 MountingHole
- H3 MountingHole
- H4 MountingHole



Main		
Drawn by: Winnie Szeto   <a href="https://github.com/wszeto9">github.com/wszeto9</a>		File: LED_Panel_Controller.kicad_sch
Size: USLetter	Date: 2023-02-08	Rev: A01
KiCad E.D.A. kicad (6.0.1)		Page: 1/2

