

一年级英语

Module 2





班级_____ 姓名_____



一、听力。

(一) 听单词, “√” 出正确的图片。

1.  ()	 ()	2.  ()	 ()
3.  ()	 ()	4.  ()	 ()
5.  ()	 ()	6.  ()	 ()
7.  ()	 ()	8.  ()	 ()
9.  ()	 ()	10.  ()	 ()

(二) 听句子, “√” 出正确的图片。

1.  ()	 ()	2.  ()	 ()
---	--	---	---

3.  ()	 ()	4.  ()	 ()
5.  ()	 ()		

(三) 听录音, 将图片用数字 1、2、3、4、5 排序。

 ()	 ()	 ()	 ()	 ()
--	--	--	--	--

(四) 听录音, 连线。

1.  Danny	2.  Alice	3.  Eddie	4.  Kitty	5.  Tom
---	---	---	---	---

				
---	---	---	---	---

(五) 听录音, 勾出你听到的图片。






 ()	 ()	 ()	 ()	 ()
 ()	 ()	 ()	 ()	 ()



(六) 听录音, 图片和内容相符的打“√”, 不相符的打“×”。



(七) 听录音, 在相应的位置上打勾“√”。

					
1. Alice					
2. Kitty					
3. Danny					
4. Eddie					
5. Tom					

(八) 听一听, 圈出你所听到的单词完成句子。

1. -- What can you do?

-- I can _____.

draw



read



2. -- Who is she?

-- She is my _____.

mother



father



3. I can _____.

sing



dance



4. Is he your _____?

grandfather



grandmother



5. This is Jim. He's _____.

thin



fat



(九) 听一听, 判断正误, 正确的画“√”, 错误的画“×”。

() 1. --What can you do? -- I can read

() 2. I can draw a flower.

() 3. This is my mother. I like her.

() 4. He's my father. He's tall.

() 5. -- Who is he? -- He's my father.

二、把图片与相对应的单词连线。



Sing

Grandfather

Fat

Read

Tall

三、读句子, 圈出正确的图片。

1. She can dance.



2. She is my grandmother.



3. I can read.



4. This is my father. He's thin.



5. Look! This is Ben. He's tall.

