




SALES PERFORMANCE DASHBOARD

PT SEJAHTERA BERSAMA

Product Na... ▾

City ▾

Category ▾



✓ Year

✓ 2020

✓ 2021

✓ Month

✓ Januari

✓ Februari

✓ Maret

✓ April

✓ Mei

✓ Juni

✓ Juli

✓ Agustus

Total Sales

1.754.750,57

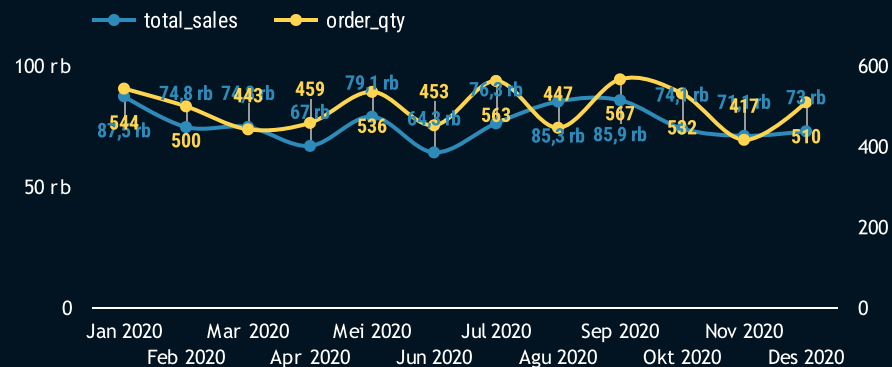
Quantity

11,7 rb

Customer

1,7 rb

Sales & Order Quantity Trend



Top Cities by Sales & Quantity

City	Total Sales ▾	Quantity
Washington	55,4 rb	308
Houston	33,8 rb	249
Sacramento	33,4 rb	153
San Diego	29,2 rb	203
Albany	25,4 rb	105
Springfield	25,1 rb	149

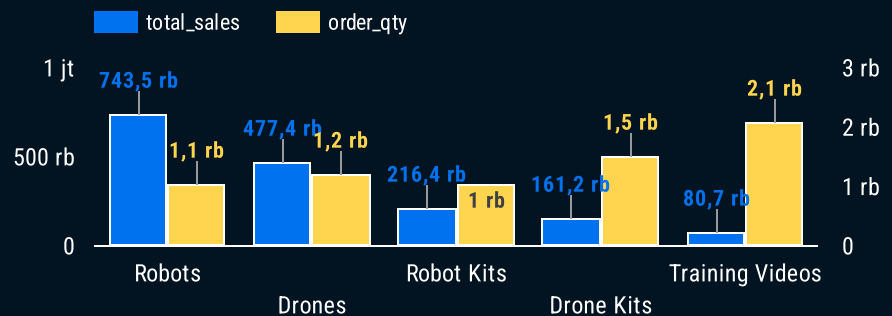
1 - 100 / 361 < >

Top Customers by Sales

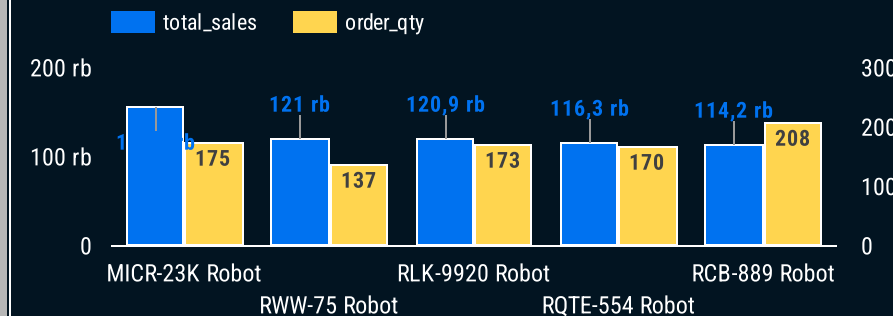
Customer	Total Sales ▾
hfaulconerbv@msu.edu#mailt...	9,7 rb
aduberryoq@hugedomains.co...	7,7 rb
wmacdowalb6@theforest.n...	7,6 rb
breubens76@taobao.com#mai...	7,4 rb
genochef@networkadvertising...	7,2 rb
loreillyk9@noaa.gov#mailto:lo...	7,1 rb

1 - 100 / 1671 < >

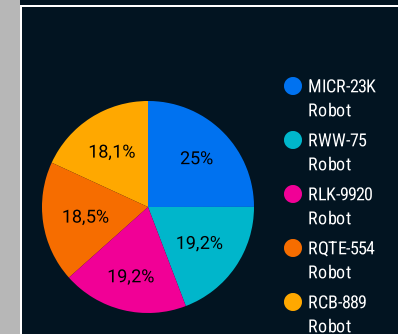
Top 5 Product by Revenue



Top 5 Category by Revenue



Sales Distribution by Product Category



Product Price

