



Star Company Sales Data Analysis Dashboard



Year
2019

Product
All

City
All

Sales chan...
All

48.53M

Sales revenue

18.32M

Gross profit

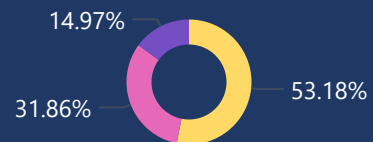
37.76%

Gross Profit rate

21,374

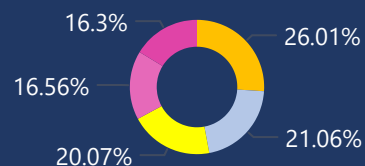
Sales volume

Sales revenue by Sales channels



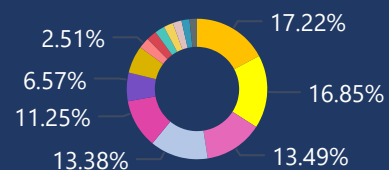
Sales channels

Sales revenue by Cities



Cities

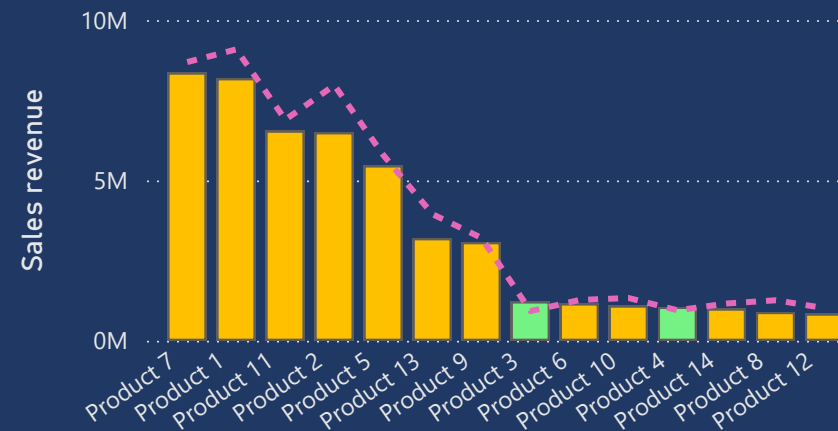
Sales revenue by Product name



Product name

Sales revenue VS PY Sales revenue (By Product)

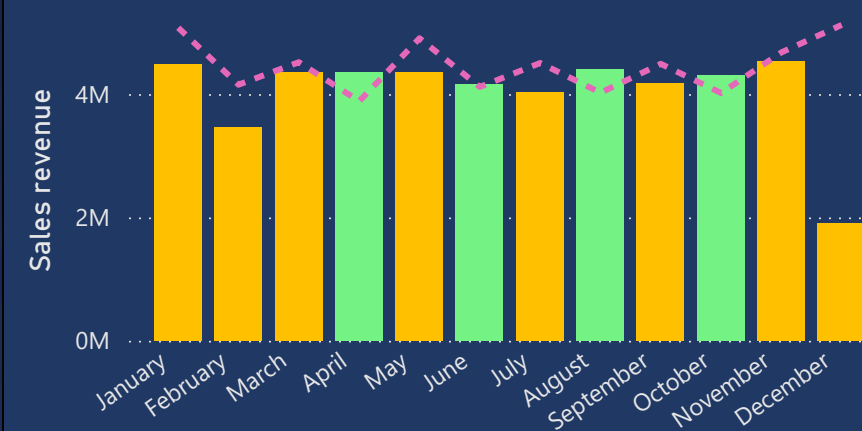
Sales revenue (Yellow bars), py Sales revenue (Pink dashed line)



Product name

Sales revenue VS PY Sales revenue (By Month)

Sales revenue (Yellow bars), py Sales revenue (Pink dashed line)



Month

Sales Revenue Trend

