

HR - Attrition Rate Dashboard

Human Resources

Research & Development

Sales

Employee Count

1413

Attrition

229

Average Age

37

AttritionRate

16.2%

Avg Monthly Salary

6.5K

Avg Years at the Company

7.0

Attrition by Gender

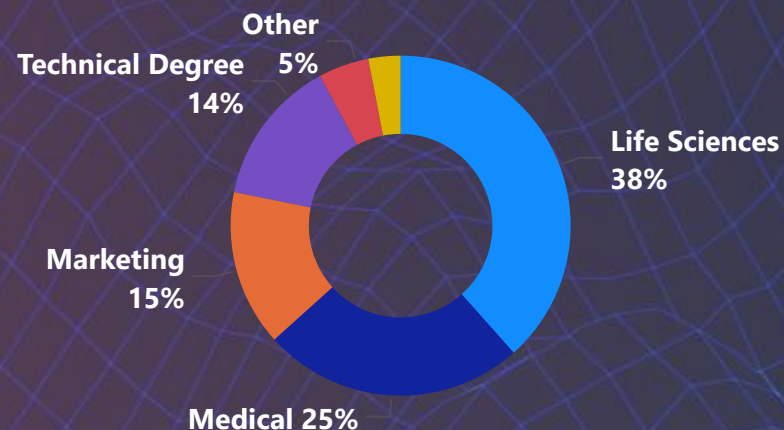
Male

136

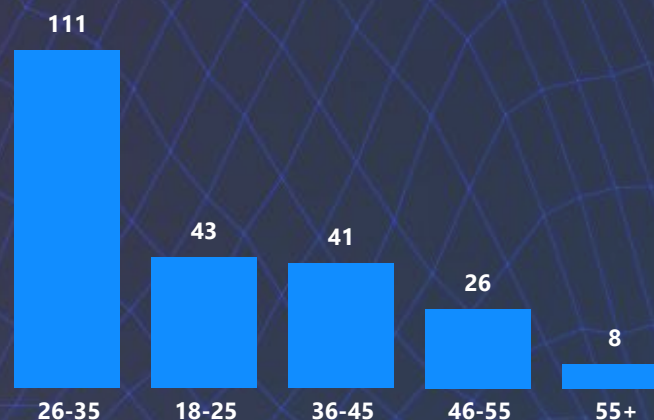
Female

76

Attrition By Education



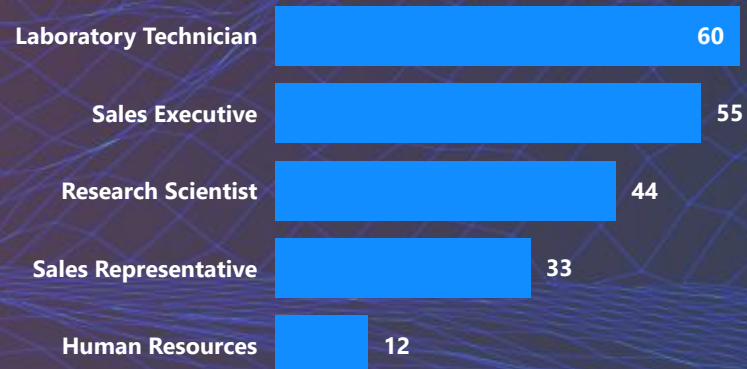
Attrition by AgeGroup



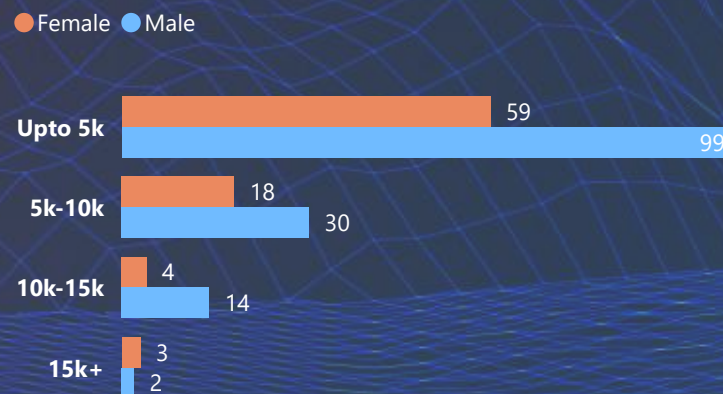
Job Satisfaction Scores

JobRole	1	2	3	4	Total
Healthcare Representative	2	2	1	4	9
Human Resources	5	2	3	2	12
Laboratory Technician	18	8	21	13	60
Manager	1	2	1	1	5
Manufacturing Director	2	2	3	2	9
Research Director	0	1	1	0	2
Research Scientist	11	10	14	9	44
Sales Executive	16	9	18	12	55
Sales Representative	7	10	9	7	33
Total	62	46	71	50	229

Attrition by Job Role



Attrition by Salary Slab



Attrition Vs No of Years at Company

