



PayPro

Invoice

Company Logo

Customer's Detail

Name: Waleed
Contact : 03088814560
Address: Lahore

Invoice Details

PayPro ID 1381 2227 6000 02
Invoice Number Test-801
Issue Date 02/10/2022

ITEM DESCRIPTION	QUANTITY	PRICE	TOTAL
------------------	----------	-------	-------

Grand Total : PKR 200







TERMS & CONDITIONS

- 1. This Invoice can be paid via **PayPro** Partnered Online Banking Channels or by depositing cash at TCS, Meezan Bank, Al Baraka Bank or at SILKBANK by **10/25/2022**.
- 2. An additional charge of PKR xxxx for convenience will be levied in case of payment made via PayPro.
- 3. Refunds are subject to approval within 7 Days of Purchase.

Scan OR





Online Banking (Internet/Mobile/Wallets)

- 1  Receive PayPro ID via SMS and Email
- 2  Login to your Internet/Mobile Banking Portal
- 3  Select PayPro from the Bill Payment option
- 4  Enter PayPro ID
- 5  Make payment after confirmation
- 6  Receive payment notification via SMS and Email instantly






How To Pay

Debit/Credit Cards

- 1  Receive PayPro URL through SMS and Email
- 2  Click on the URL to make the payment
- 3  Confirm voucher details and click on "Pay via Debit/Credit Card"
- 4  Enter Card details & "CVV/CVC" from back of the Card and click on "Pay Now"
- 5  Enter "OTP" received from your bank via SMS/Email to complete payment
- 6  Receive payment notification through SMS and Email instantly









Pay via   

Alternatively, make payments using "1BILL-Invoice/Voucher Payments" option by just adding a 6 digit prefix "100027" before your PayPro ID.

For any payment related queries contact us at







+92 333 212 1971 | +92 309 072 9776
021 - 3 (88 - 99 - 77 - 6)
info@paypro.com.pk
www.paypro.com.pk

ATM

- 1  Receive PayPro ID via SMS and Email
- 2  Walk into nearby Bank ATM
- 3  Select PayPro from the Bill Payment option
- 4  Enter PayPro ID
- 5  Make payment after confirmation
- 6  Receive payment notification via SMS and Email instantly



OTC (Over The Counter)

- 1  Receive PayPro ID via SMS and Email
- 2  Walk into nearby Bank Branch*/TCS Centre
- 3  Present your PayPro ID to representative
- 4  Confirm your bill details and handover cash
- 5  Collect your payment receipt
- 6  Receive payment notification via SMS and Email instantly

*Please carry physical copy/print of the bill/invoice to the Bank Branch.



To make payment using the PayPro App Click Here

