

# 2018 GRAND CHEROKEE TRACKHAWK 4X4

**\$100,715**  
NET PRICE



## YOUR CONFIGURATION

### POWERTRAIN



**Standard**  
**6.2L V8 Supercharged Engine**  
Sales code: ESD



**Standard**  
**8-Speed Automatic Transmission**  
Sales code: DFS




**Standard**  
**Bilstein® Competition Suspension**  
Sales code: SDK


### PACKAGES



**\$995**  
**Trailer Tow Group IV**  
Sales code: AHX



**\$1,995**  
**Rear Seat Dual Screen Blu-Ray/DVD Player**  
Sales code: AEK




**\$4,995**  
**Signature Leather Wrapped Interior Package**  
Sales code: AJD



**\$1,995**  
**High Performance Audio**  
Sales code: AJE

## EXTERIOR



**Included**  
**Velvet Red Pearl-Coat  
Exterior Paint**  
Sales code: PRV\_01



**\$995**  
**20-Inch x 10-Inch Black Satin  
Aluminum Wheels**  
Sales code: WP4




**Standard**  
**295/45ZR20 BSW All Season  
Tires**  
Sales code: TWT



**Included**  
**Compact Spare Tire**  
Sales code: TBC


## INTERIOR




**Included**  
**Laguna Leather Performance  
Seats**  
Sales code: W8  
**Black Interior Color**



**Standard**  
**Uconnect® 4C NAV with 8.4-  
Inch Display**  
Sales code: UAQ



**\$2,095**  
**Dual-Pane Panoramic  
Sunroof**  
Sales code: GWJ



**Included**  
**Red Seat Belts**  
Sales code: CGQ

## ALL STANDARD FEATURES

### FUEL EFFICIENCY

#### EPA est. MPG

- EPA est. MPG 11 city/17 hwy

---

### INTERIOR & EXTERIOR

#### Additional Features

- Active Damping Suspension
- Bilstein® Competition Suspension

### **Climate Control Options**

- Dual-Zone Automatic Temperature Control

### **Mirrors**

- Auto-Dimming Rear View Mirror

### **Additional Equipment Groups**

- Interior Metal Package

### **Other(s)**

- 3.70 Rear Axle Ratio
- Gross Vehicle Weight 6,600 Pounds
- Monotone Paint

---

## **PERFORMANCE**

### **Transmission**

- 8-Speed Automatic Transmission

### **Axles - Front**

- 195MM Front Axle
- 230MM Rear Axle
- Conventional Front-Axle Differential
- Electronic Rear Limited-Slip Differential

---

## **SAFETY & SECURITY**

### **Safety & Security Systems**

- 4-Wheel Traction Control
- Blind-Spot and Cross-Path Detection
- Electronic Stability Control
- Enhanced Accident Response System
- Full Speed Forward Collision Warning Plus
- Hill Start Assist
- LaneSense® Lane Departure Warning Plus
- LED Daytime Running Headlamps
- Parallel and Perpendicular Park-Assist
- ParkView® Rear Back Up Camera
- Remote-Start System
- Security Alarm
- Tire Pressure Monitoring Display
- Trailer Sway Damping

### **Air Bags**

- Advanced Leather-Covered Multistage Front Airbags

- Advanced Leather-Covered Multistage Front Airbags
- Supplemental Front Seat-Mounted Side Airbags
- Supplemental Side-Curtain Airbags
- Supplemental Side-Curtain Front and Rear Airbags

### **Restraint Systems**

- 3-Point Center Rear Seat Belt
- Anchor Pre-Tensioner
- Child Seat Upper Tether Anchorages
- Driver Inflatable Knee-Bolster Airbag
- LATCH Ready Child Seat Anchor System

### **Locks & Keys**

- Keyless Enter-N-Go™
- Remote Keyless Entry
- Remote Proximity Keyless Entry
- Sentry Key® Theft Deterrent System

### **Additional Safety & Security Features**

- Dual Note Electric Horns
- ECO Mode Button
- Electronic Vehicle Information Center
- Exterior Temperature and Compass Display
- Front Passenger Seat Belt Alert
- Performance Shift Indicator

---

## **DIMENSIONS & CAPACITIES**

### **Exterior Dimensions**

- Ground Clearance - Approach Angle **18**
- Ground Clearance - Breakover Angle **18.4**
- Ground Clearance - Departure Angle **23.1**
- Overall Body Width **76.5**
- Overall Height - With Roof Rails **67.9**
- Overall Height - Without Roof Rack **67.9**
- Overall Length **189.8**
- Running Ground Clearance **8.1**
- Track - Front **65.7**
- Track - Rear **64.8**
- Turning Diameter - curb-to-curb - Left **38**
- Turning Diameter - curb-to-curb - Right **38**
- Wheelbase **114.7**

### **Interior Dimensions**

- Cargo Capacity - Behind Second-Row Seat **36.3**
- Cargo Capacity - Max Cargo Volume **68.3**
- Head Room - Front **39.9**
- Head Room - Rear **39.2**

- Head Room - Front **57**
- Hip Room - Rear **56.2**
- Leg Room - Front **40.3**
- Leg Room - Rear **38.6**
- Passenger Interior Volume **105.4**
- Seating Capacity - Maximum Seating **5**
- Seating Capacity - Standard Seating **5**
- Shoulder Room - Front **58.7**
- Shoulder Room - Rear **58**
- Total Passenger Plus Cargo Volume **140.5**

### **Capacities/Weights**

- Capacity/Weights - Fuel Tank Capacity **24.6**
- Capacity/Weights - Gross Vehicle Weight Rating (GVWR) **6,600**
- Curb Weight - Automatic Trans **5,363**
- Payload Capacity - When Properly Equipped - Standard **1,350**
- Towing Capacity - Maximum **7,200**
- Towing Capacity - Standard **7,200**
- Weight Distribution - Automatic Trans - Front **55**
- Weight Distribution - Automatic Trans - Rear **45**

### **Basics**

- Brakes - Front **Disc**
- Brakes - Rear **Disc**
- Driveline Configuration **4WD**
- EPA Classification **Multipurpose Vehicle**
- Maximum Number of Doors **4**
- Steering **Rack & Pinion**
- Suspension - Front **SLA**
- Suspension - Rear **Multi-Link**
- Tires - Aspect Ratio **45**
- Tires - Construction **ZR**
- Tires - Spare Tire Type **Full Size**
- Tires - Type **P**
- Tires - Wheel Diameter **20**
- Tires - Width **295**
- Tops - Standard Top **HF**
- Vehicle Type **4-Dr Sport Utility**

### **Mobility**

- Body Opening Width **32.4**
- Open Door Angle **78**
- Open Door Trim to Body **31.2**
- Seat Cushion Height from Ground **33.4**
- Seat Cushion to Rocker Panel **9.4**
- Step-Out Height **1.5**
- Step-Out Width **9.2**
- Step-Over Height from Ground **20.5**

---

## WARRANTY

### Warranty

- Basic - Miles **36,000**
- Basic - Months **36**
- Powertrain - Miles **60,000**
- Powertrain - Months **60**
- Roadside Assistance - Miles **60,000**
- Roadside Assistance - Months **60**
- Rust-Through - Miles **Unlimited**
- Rust-Through - Months **60**

---

## POWERTRAIN

### Powertrain

- Displacement - Bore **4.09**
- Displacement - Cubic Centimeters **6,166**
- Displacement - Cubic Inches **376**
- Displacement - Stroke **3.58**
- Engine - Compression Ratio **9.5**
- Engine - Configuration **6.2L V8**
- Engine - Location **Front**
- Engine - Supercharged **Yes**
- Final Drive Ratio - Standard **3.7**
- Fuel Economy - City **11**
- Fuel Economy - Combined **13**
- Fuel Economy - Drive Range **418**
- Fuel Economy - Highway **17**
- Fuel System **Sequential Multi-Point Injection**
- Fuel Type **Gas**
- Performance - Horsepower **707**
- Performance - HP Rated RPM **6,000**
- Performance - Torque **645**
- Performance - Torque Rated RPM **4,800**
- Transmission - Automatic or Manual or Electrically Variable **Automatic**
- Transmission - Features Overdrive **Yes**
- Transmission - Number of Forward Speeds **8**
- Valvetrain - Configuration **OHV**
- Valvetrain - Number of Valves **16**

---

## ENGINE & TRANSMISSION

### Engine

- 6.2L V8 Supercharged Engine

---

# MECHANICAL FEATURES

## Transfer Cases

- Quadra-Trac® Active On Demand 4WD
- Selec-Track System

## Brakes

- Advanced Brake Assist
- Brembo® Yellow Performance Anti-Lock Brakes
- Rain Brake Support
- Ready-Alert Braking

## Battery

- 700-Amp Maintenance Free Battery

## Alternators

- 220-Amp Alternator

## Exhaust Systems

- Bright Quad Exhaust Tips

## Fuel Tanks

- 24.6-Gallon Fuel Tank

## Steering Systems

- Electric Power Steering

## Emissions

- 50 State Emissions

## Additional Mechanical Features

- Active Noise-Control System
- Configurable Drive Mode
- Engine Oil Cooler
- Headlamp Washer
- Heavy-Duty Engine Cooling
- High Speed Engine Controller
- Lock On Sync Tire Press Sensor
- Memory Driver Seat, Mirror and Radio
- Power Tilt / Telescope Steering Column
- Protective Coating and Remover
- R1234YF Air Conditioning Refrigerant
- Selectable Steering Modes
- SRT® Track Experience - Register at [driveSRT.com](http://driveSRT.com)
- Steering Wheel Mounted Shift Levers
- Tip Start

---

## EXTERIOR FEATURES

### Glass

- Acoustic Laminated Front Door Glass
- Acoustic Windshield
- Deep Tint Sunscreen Glass
- Rear Sunscreen Acoustic Laminate Glass
- Tinted Windshield Glass

### Tires

- 295/45ZR20 BSW All Season Tires

### Wheels

- 20-Inch x 10-Inch Forged Polished Face Wheels

### Exterior Mirrors

- Automatic-Dimming Exterior Passenger Mirror
- Body-Color Exterior Mirrors
- Driver's Auto-Dimming Exterior Mirror
- Exterior Mirrors with Memory
- Exterior Mirrors with Turn Signals
- Heated Exterior Mirrors
- Pwr Heat Mem Multi-Function Mirrors w/Man Fold-Away

### Doors

- Body-Color Door Handles
- Power Liftgate
- Tinted Front Door Glass

### Lighting

- Automatic Headlamp Leveling System
- Automatic Headlamps
- Automatic High Beam Headlamp Control
- Bi-Xenon HID Headlamps
- Driver and Passenger Lower LED Lamps
- Front and Rear Interior LED Lamps
- Glove Box Lamp
- Illuminated Entry
- LED Tail Lamps

### Bumpers & Fascias

- Body-Color Fascia with Gloss Black Insert

### Grilles

- Black Grille



---

### **Roof Racks & Rails**

- Black Roof Molding

### **Spoilers**

- Integrated Liftgate Rear Spoiler

### **Wiper Systems**

- Rain Sensitive Windshield Wipers
- Rear Window Wiper / Washer

### **Exterior Design**

- "Jeep" Badge
- "Supercharged" Sill Plate
- "Trackhawk" Badge
- Black Day Light Opening Moldings
- Black Headlamp Bezel Finish
- Black Lens Tail Lamps
- Body-Color Sill Extension
- Capless Fuel Fill
- Grand Cherokee "Supercharged" Badge
- Polished License Plate Brow
- Power Locking Fuel Filler Door

---

## **SEATING & TRIM**

### **Seat Features**

- 60 / 40 Split Rear Folding Seat
- Active Head Restraints
- Driver / Passenger Power 4-Way Lumbar Adjust
- Heated Front Seats
- Heated Second-Row Seats
- Pwr 8-Way Driver Seat w/Memory and 8-Way Pass Seat
- Ventilated Front Seats

---

## **AUDIO & UCONNECT® MULTIMEDIA**

### **Sound System Components**

- 1-Year SiriusXM® Guardian Service
- 5-Year SiriusXM® Traffic™ Service
- 5-Year SiriusXM® Travel Link Service
- 8.4-Inch Touchscreen Display
- Apple CarPlay® Capable
- Body-Color Shark Fin Antenna
- Dual USB Port - Charge-Only

- For Details, Visit [www.DriveUconnect.com](http://www.DriveUconnect.com)
- Google Android Auto Capable
- GPS Antenna Input
- HD Radio
- Integrated Voice Command with Bluetooth®
- Media Hub (2 USB, Aux)
- SiriusXM® Sat Radio w/ 1-Yr Sub Call 888-539-7474
- SiriusXM® Traffic Plus
- SiriusXM® Travel Link 5-Year Travel Link Sub
- Steering Wheel Mounted Audio Controls
- USB Host Flip

### **Speaker Systems**

- 506-Watt Amplifier
- 9-Amplified Speakers with Subwoofer

### **Sound Systems**

- Uconnect® 4C NAV with 8.4-Inch Display

### **Navigation Systems**

- GPS Navigation

---

## **INTERIOR FEATURES**

### **Consoles & Storage**

- Cargo Compartment Cover
- Cargo Tie Down Loops
- Cargo Trim Panel with Storage Net
- Full-Length Floor Console
- Overhead Console

### **Windows & Locks**

- Power Door Locks
- Power Front Windows w/ 1-Touch Up and Down Feature
- Rear Window Defroster

### **Floor Mats**

- Luxury Berber Floor Mats with Logo

### **Interior Design**

- 200 MPH Primary Speedometer
- 7.0-Inch LCD Instrument Cluster with Tachometer
- Aluminum Lithograph Shifter Bezel
- Aluminum Painted Steering Wheel Bezel
- Aluminum Pedals
- Floor Carpet

- Instrument Cluster with Performance Display Screen
- Instrument Panel Aludiam Linear Bezel
- Instrument Panel Light Black Chrome Bezel
- Iridium Silver Interior Accents
- Leather-Wrapped Steering Wheel
- Nappa Leather, Non-Laguna Door Trim
- Silver Thread Carbon Spears I/P and Doors

#### Additional Interior Features

- 115-Volt Auxiliary Power Outlet
- 12-Volt Auxiliary Power Outlet
- 12-Volt Auxiliary Rear Power Outlet
- Adaptive Cruise Control with Stop
- Air Filtering
- Heated Steering Wheel
- Hood Insulation
- Illuminated Cup Holders
- Leather-Wrapped Instrument Panel and Center Armrest
- Leather-Wrapped Shift Knob
- Non-Adjustable Pedals
- Passenger Assist Handles
- Power Accessory Delay
- Premium Insulation Group
- Sun Visors with Illuminated Vanity Mirrors
- Universal Garage Door Opener

## TOTAL OF ADDED OPTIONS

**\$13,0**

<b>PAYMENT SUMMARY</b>	<b>Buy</b>	<b>Lease</b>
Monthly Payment	\$1,681	\$1,220
MSRP*	\$86,200	\$86,200
Added Options	\$13,070	\$13,070
Destination Charges	\$1,445	\$1,445
Down Payment	-\$10,071 (10%)	-\$10,071 (10%)
Term Duration	60 Months	48 Months
Percentage Rate (APR)	4.28%	5.184%
Estimated Selling Price	\$90,643	-
Estimated Capitalized Costs	-	\$90,643

\*MSRP excludes destination, taxes, title and registration fees. Starting at price refers to the base model, optional equipment not included. A more expensive model may be shown. Pricing and offers may change at any time without notification. To get full pricing details, see your dealer.

