



2008Adult utilization diagnosis by CKD status

No-CKD CKD


ED



CVD_HOSP



INF_HOSP



0

10

20

30

40

50

60

% Diagnosis