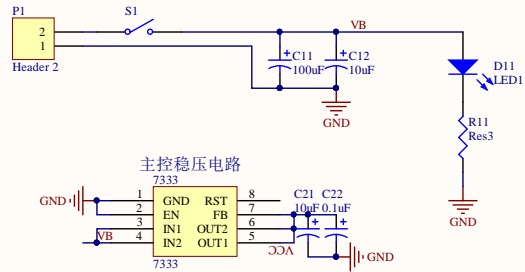
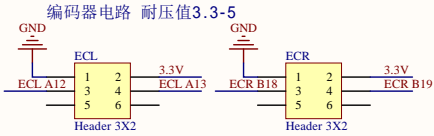
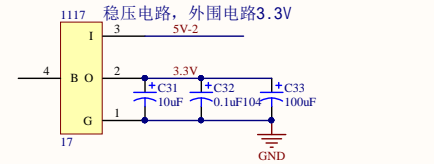


## 电源接口与芯片供电电路

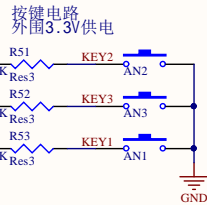
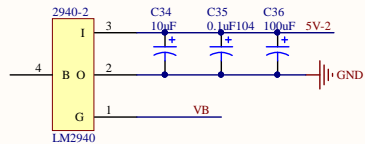
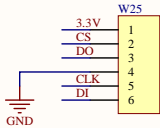


电容为贴片铝电容, 16V  
1000uF使用E型铝电容, 16V ↑, C7343封装  
10 uF使用C型铝电容, 16V ↑, C6032封装  
0.1uF使用A型铝电容, 16V ↑, C3216封装  
E型和D型封装仅有高度区别

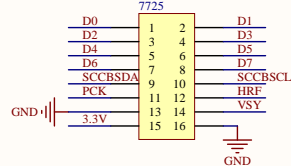
## 3.3V稳压与外围电路



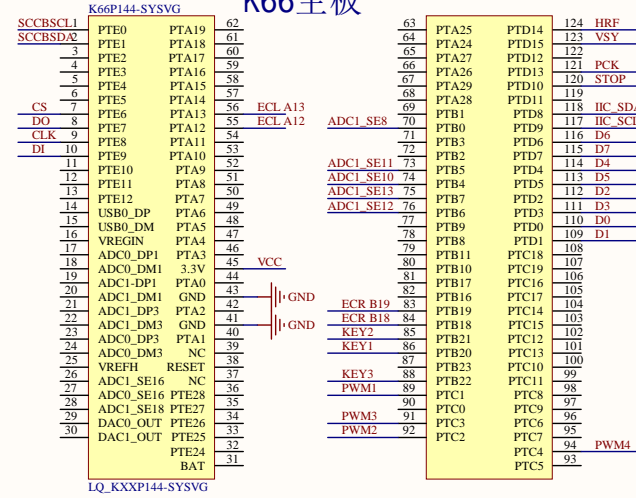
CSPE2 DOPE3 CLKPE4 DIPE5  
用于外接存储卡, W25芯片



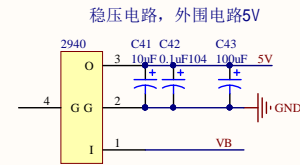
摄像头, 兼容龙邱家7725和034  
数据线位D0-D7  
SCCB在PTE 0 和PTE 1  
PCK-PTD13 SCL-PTE1  
HRF-PTD14 SDA-PTE0  
VSY-PTD15



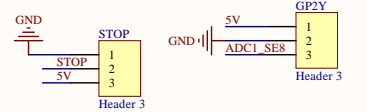
## K66主板



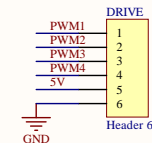
## 5V稳压与外围电路



霍尔元件工作电压3.3-5V  
磁铁检测外接, 对外供电5V,  
5V供电可以拓展电压比较器



### 驱动电路



### 电磁信号外接电路

