

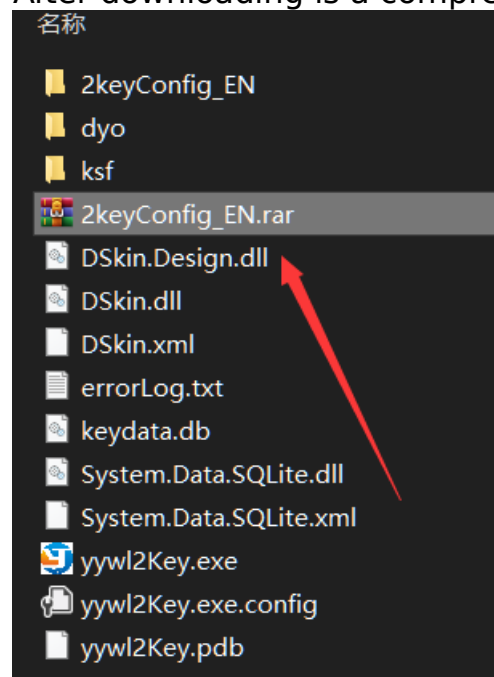


Hello guys, I'm going to explain the use of the 2-key keyboard. Keyboard is no need to drive, can be connected to use.

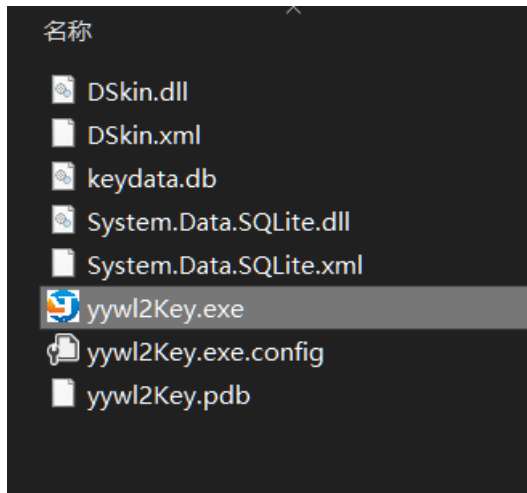
First download the configuration

software : [https://itytsoft.com/2keyConfig\\_EN.rar](https://itytsoft.com/2keyConfig_EN.rar)

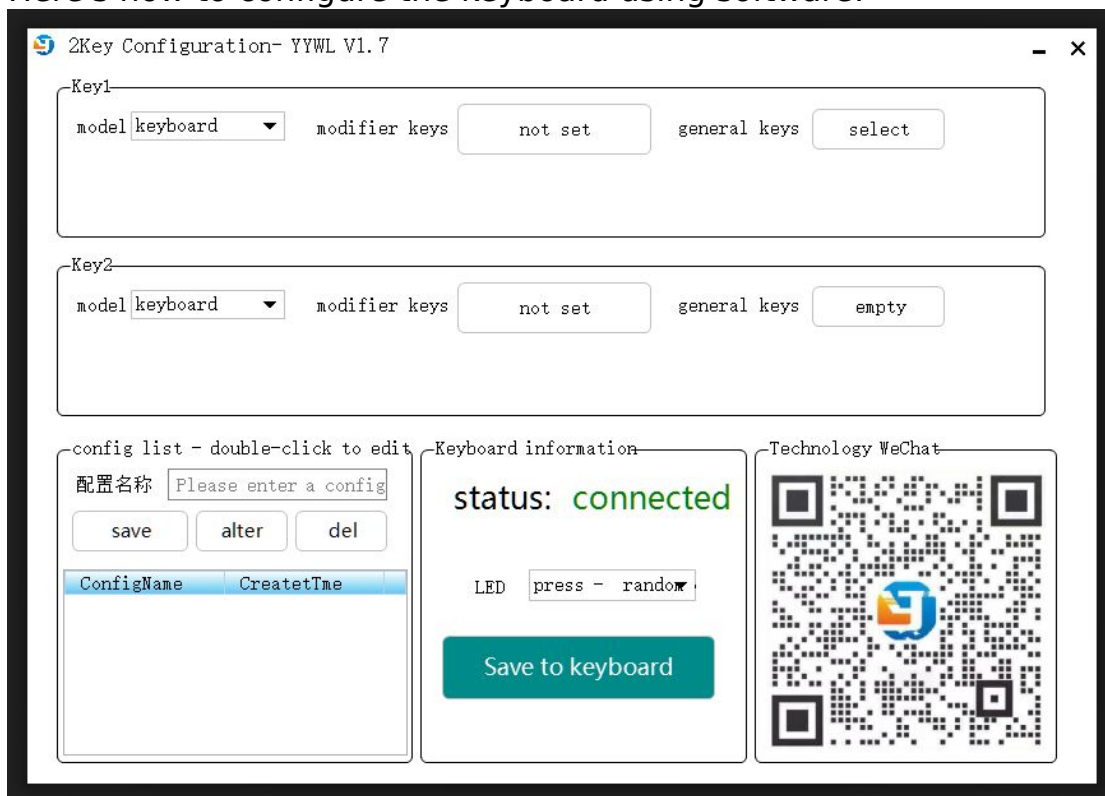
After downloading is a compressed package, right - click unzip.



After unpacking, double-click to enter the 2KEYCONFIG\_EN directory, double-click to run yywl2key.exe.



Here's how to configure the keyboard using software:



When the keyboard is connected to the computer, the status below the software will show that it is connected.

(Note: If it still shows no connection 10 seconds after connecting the computer, please restart the computer or change another USB port to try again)

There are four modes: keyboard and mouse multimedia multi-key mode.

Key1

model keyboard

- keyboard
- mouse
- multimedia
- multikey mode

The keyboard mode :

Multiple key combinations can be selected at the same time. Click "Select" and then click "Inverse".

modifier keys select

left ctrl left shift left alt left win

right ctrl right shift right alt right win

OK

Select key

key select

Keyboard layout with function keys (F1-F24), modifier keys, and a numeric keypad. An "OK" button is at the bottom.

Mouse mode :

Key2

model mouse

mouse not set

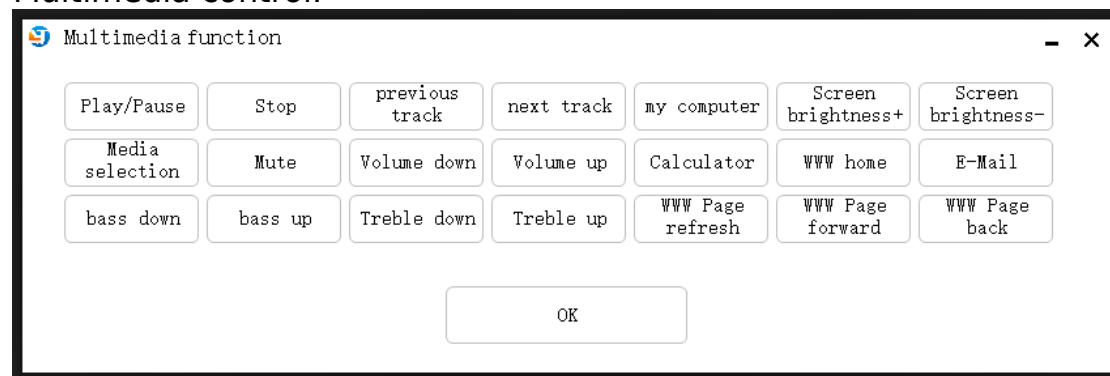
- not set
- Left key
- Right key
- Middle key

X: 0 Y: 0 scroll 0

Can set the left, middle and right mouse button, move and scroll wheel.

Note: Here the mouse moves X and Y to 1-128 and the opposite direction to 255-128 values. Take the current mouse coordinates as the starting point

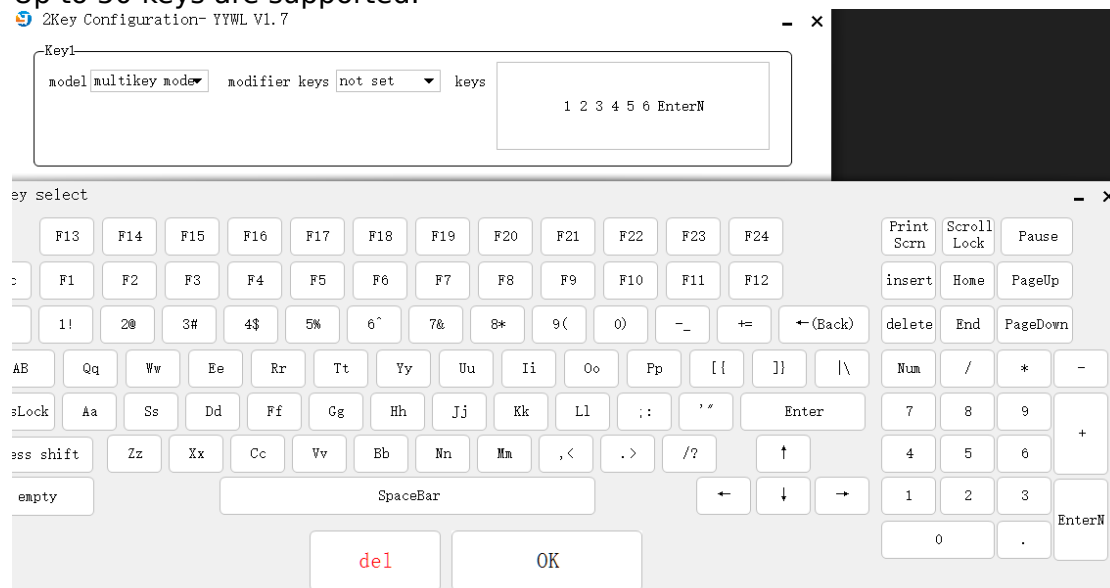
## Multimedia control:



## multikey mode:

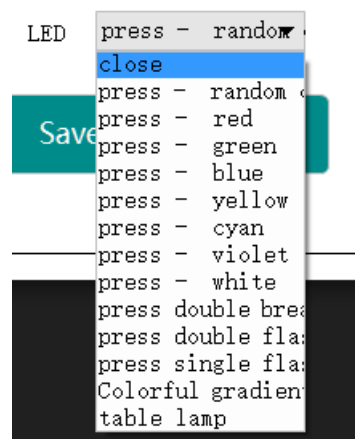
Click the keys you need to input one by one with the mouse.

Up to 50 keys are supported.



## LED:

There are a variety of light modes to choose from and you can turn them off if you don't need them



Finally is just below the save to the keyboard prompt save successful OK completed!

Warning: the configuration will take effect immediately after saving to the keyboard, no need to replugin.

After the completion of the configuration can turn off the software to run, the keyboard can be without software, software is just a configuration tool.

For more help, please scan the WeChat QR code below and contact our technician.

