

CREDIT CARD TRANSACTION REPORT

Total Revenue

23.44M

Total Interest

3.32M

Trans_Amount

18.88M

Trans_Cnt

4289

M

F

WEEK_START_DATE

All

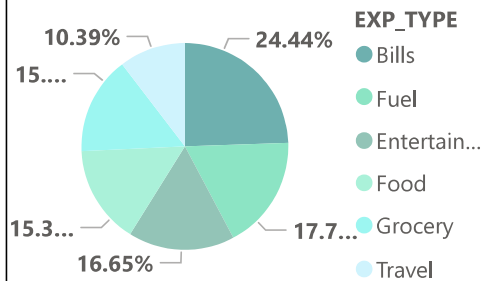
Q1

Q4

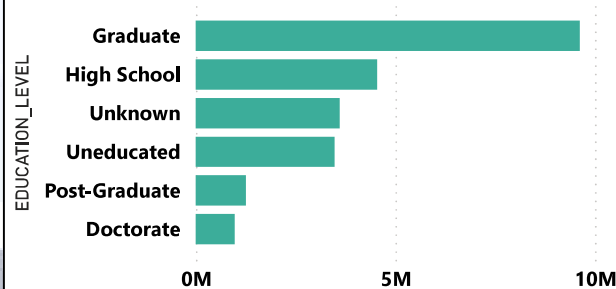
Q3

Q2

TotalRevenue By Exp



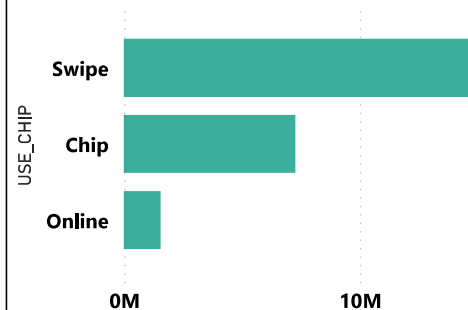
Total Revenue by Education



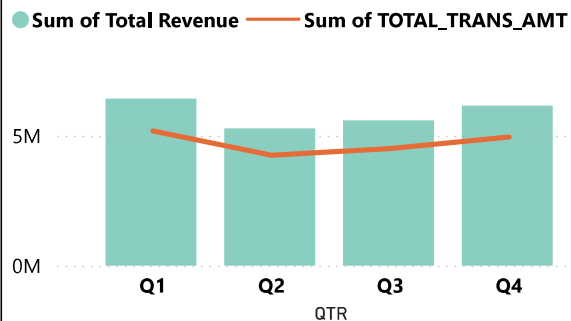
CARD_CATEGORY Total Revenue INTEREST_EARNED ANNUAL_FEES

CARD_CATEGORY	Total Revenue	INTEREST_EARNED	ANNUAL_FEES
Blue	1,98,07,514.79	27,84,152.79	11,44,655.00
Gold	9,34,131.82	1,44,414.82	22,355.00
Platinum	3,72,170.93	47,529.93	6,680.00
Silver	23,29,192.51	3,40,152.51	76,840.00
Total	2,34,43,010.05	33,16,250.05	12,50,530.00

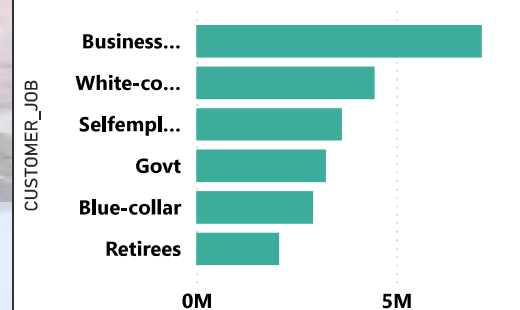
Total Revenue by Use Chip



QTR Revenue & Trans_Amt



Total Revenue by Job



Card Category by Late Fees

