

Revision	Description	Date	Drawn	Checked
V10A	Initial	2017-05-13	xxxzlzjxxx	

## Schematics Index:

- 01 COVER
- 02 GPIO ASSIGNMENT
- 03 MCU
- 04 DISPLAY&KEY
- 05 MOTOR
- 06 POWER

## BUG

## Schematics Block:

GPIO ASSIGNMENT

PIN1~PIN25

NUMBER	PIN	Define	Function
1	PTE0		
2	PTE1		
3	PTE2		
4	PTE3		
5	PTE4	UART3-TX	UART3
6	PTE5	UART3-RX	
7	PTE6		
8	VDD		
9	VSS		
10	USB0_DP		
11	USB0_DM		
12	VOOUT33		
13	VREGIN		
14	ADC0_DP1		
15	ADC0_DM1		
16	ADC1_DP1	WORK_VOLT	电压检测
17	ADC1_DM1		
18	PGA0_DP	SENSE1	电压检测
19	PGA0_DM	SENSE2	
20	PGA1_DP		
21	PGA1_DM		
22	VDDA		
23	VREFH	VREFH	参考源
24	VREFL	VREFL	
25	VSSA		

PIN26~PIN50

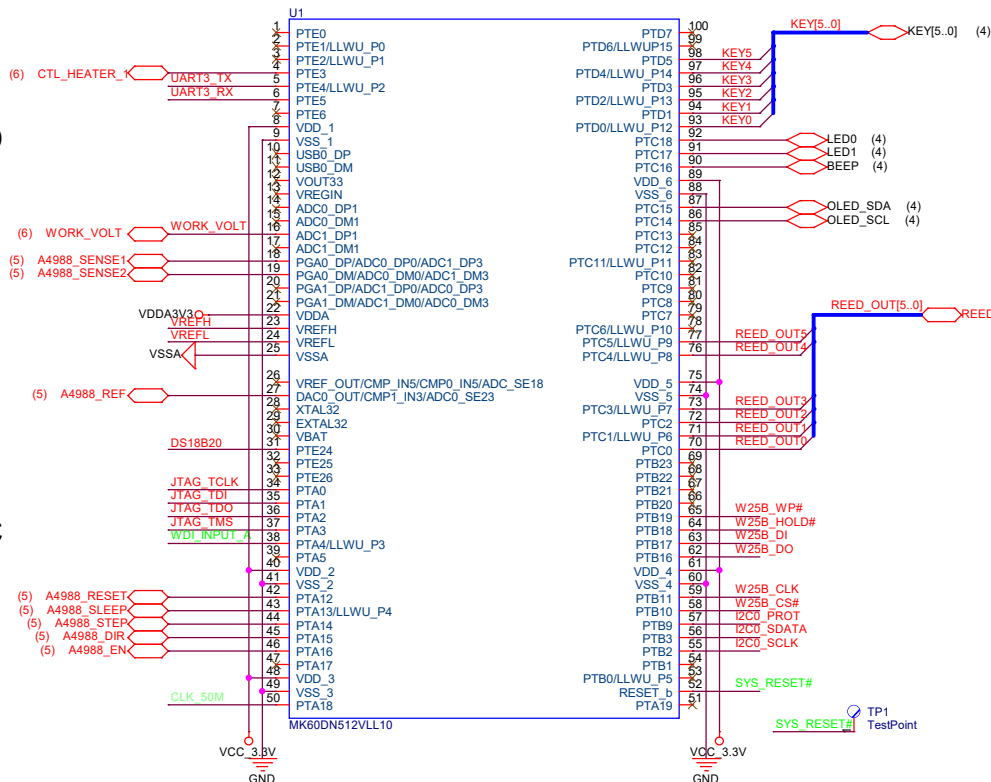
NUMBER	PIN	Define	Function
26	VREF_OUT		
27	DAC0_OUT	REF	参考电压
28	XTAL32		
29	EXTAL32		
30	VBAT		
31	PTE24	DS18B20	DS18B20
32	PTE25		
33	PTE26		
34	PTA0	JTAG_TCLK	JTAG
35	PTA1	JTAG_TDI	
36	PTA2	JTAG_TDO	
37	PTA3	JTAG_TMS	
38	PTA4	WDI_INPUT_A	看门狗
39	PTA5		
40	VDD		
41	VSS		
42	PTA12	RESET	步进电机
43	PTA13	SLEEP	
44	PTA14	STEP	
45	PTA15	DIR	
46	PTA16	EN	
47	PTA17		
48	VDD		
49	VSS		
50	PTA18	CLK_25M	时钟

PIN51~PIN75

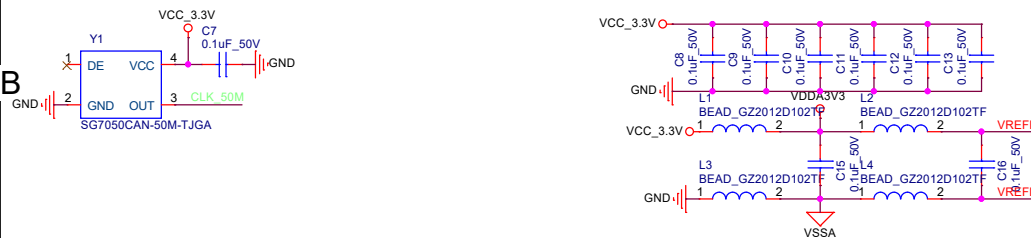
NUMBER	PIN	Define	Function
51	PTA19		
52	RESET_b	SYS_RESET#	系统复位
53	PTB0	RMIIO_MDIO	RMII
54	PTB1	RMIIO_MDC	
55	PTB2	IIC0_SCL	IIC0
56	PTB3	IIC0_SDA	
57	PTB9	IIC0_PORT	
58	PTB10	W25B_CS#	FLASH
59	PTB11	W25B_CLK	
60	VSS		
61	VDD		
62	PTB16	W25B_DO	FLASH
63	PTB17	W25B_DI	
64	PTB18	W25B_HOLD#	
65	PTB19	W25B_WP#	
66	PTB20		
67	PTB21		
68	PTB22		
69	PTB23		
70	PTC0	OUT0	霍尔开关
71	PTC1	OUT1	
72	PTC2	OUT2	
73	PTC3	OUT3	
74	VDD		
75	VSSA		

PIN76~PIN100

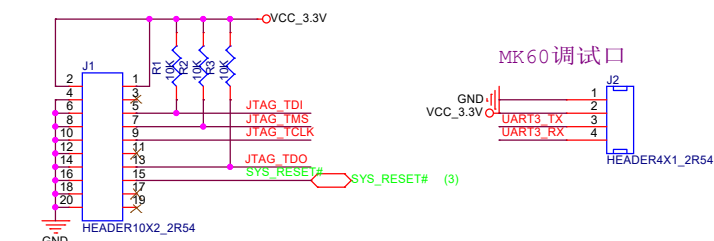
NUMBER	PIN	Define	Function
76	PTC4	OUT4	霍尔开关
77	PTC5	OUT5	
78	PTC6		
79	PTC7		
80	PTC8		
81	PTC9		
82	PTC10		
83	PTC11		
84	PTC12		
85	PTC13		
86	PTC14	SCL	OLED
87	PTC15	SDA	
88	VSS		
89	VDD		
90	PTC16	BEEP	蜂鸣器
91	PTC17	LED1	LED
92	PTC18	LED0	
93	PTD0	KEY0	按键
94	PTD1	KEY1	
95	PTD2	KEY2	
96	PTD3	KEY3	
97	PTD4	KEY4	
98	PTD5	KEY5	
99	PTD6		
100	PTD7		



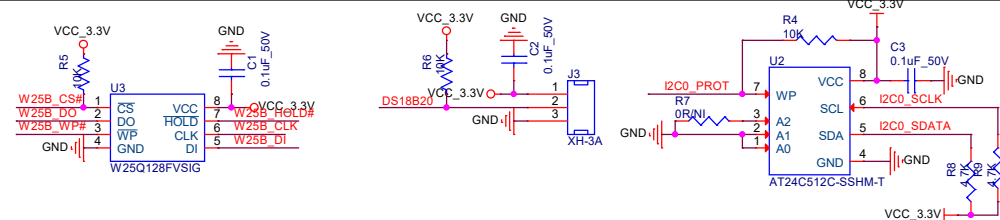
## 时钟电路



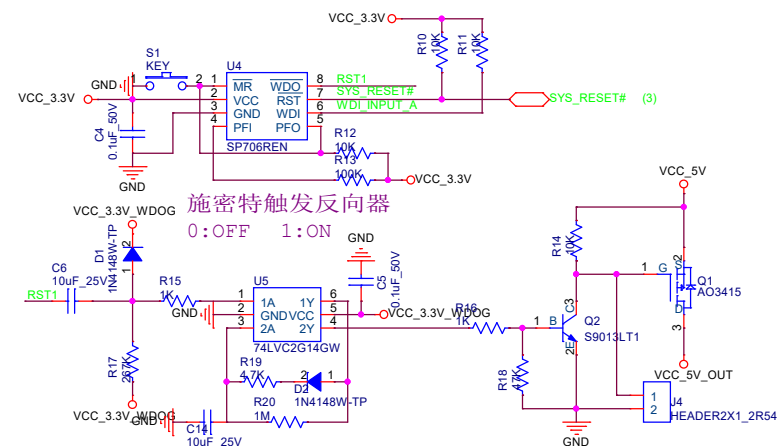
## JTAG、串口调试口、主机通信口



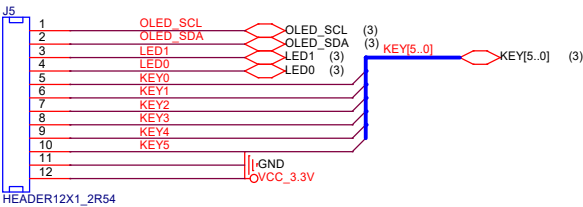
SPI FLASH、温度传感器、EEPROM



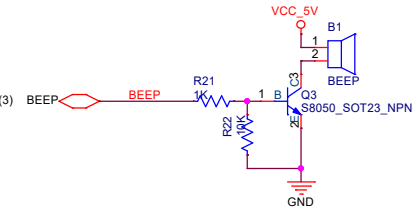
## 看门狗电路



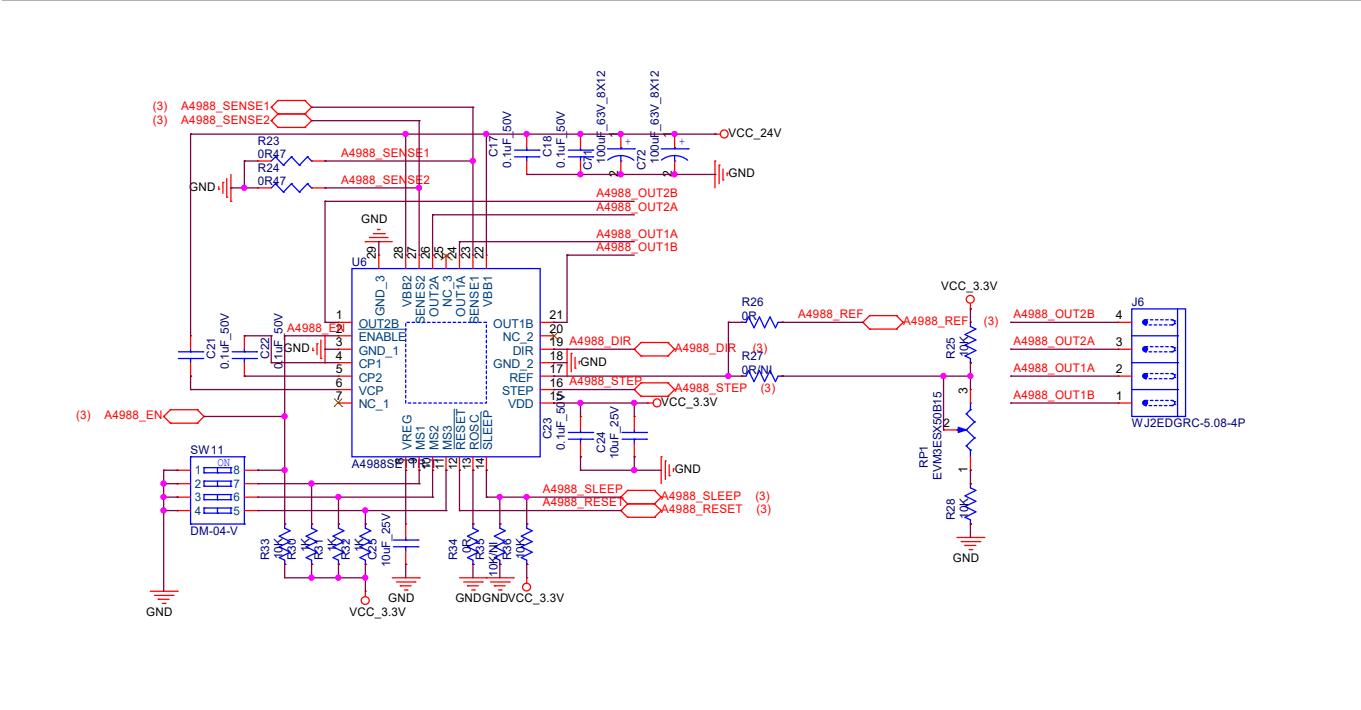
按键、显示接口



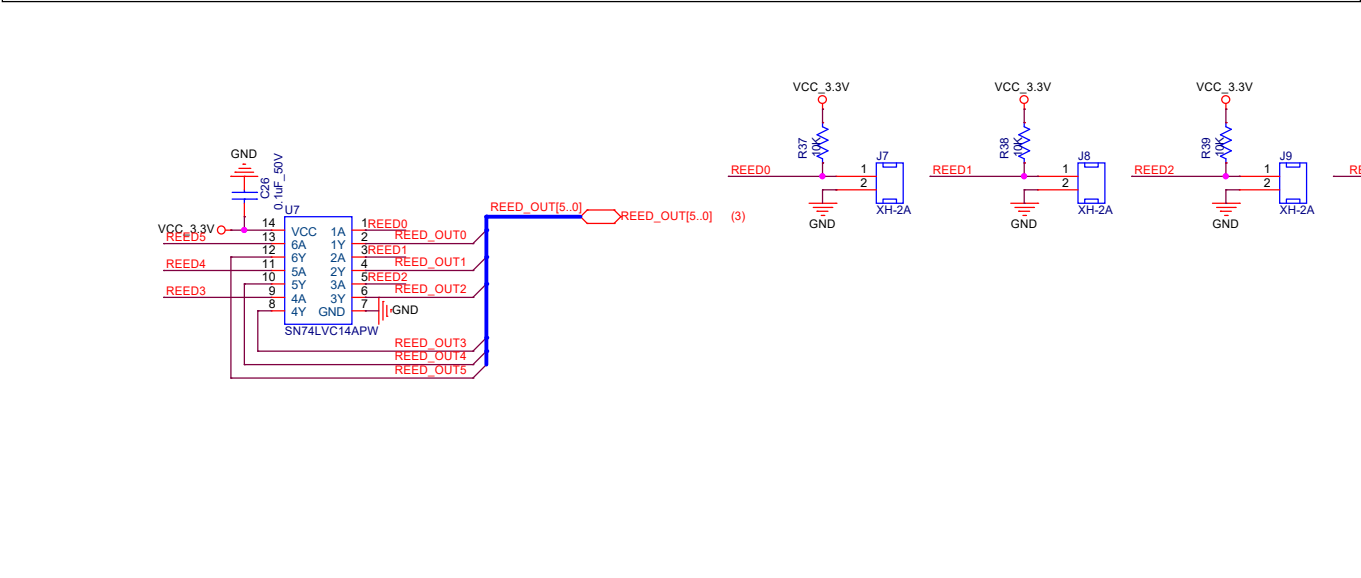
蜂鸣器



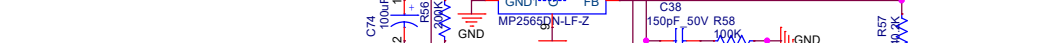

电机驱动电路
--------



干簧管
-----



电源输入



加热电阻
------

