

Sales Analysis by Product, Segment and Region

Ano

2013

2014

\$119 Mi

Total Revenue

\$9 Mi

Soma de Discounts

700

Sales Quantity

\$17 Mi

Total Profit

Segment

☐ Selecionar tudo

☐ Channel Partners

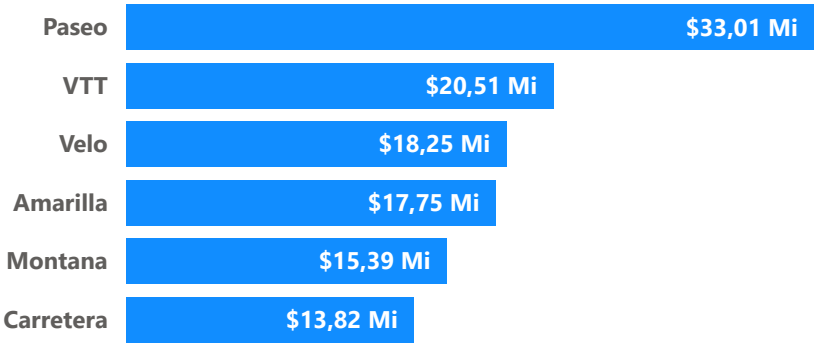
☐ Enterprise

☐ Government

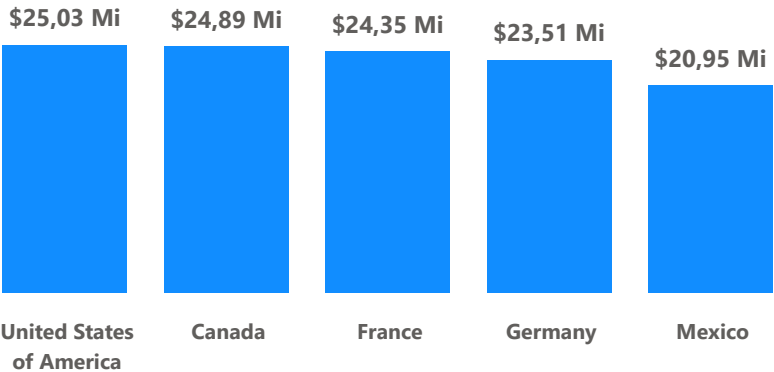
☐ Midmarket

☐ Small Business

Total Sales by Product



Total Sales por Country



Product

☐ Selecionar tudo

☐ Amarilla

☐ Carretera

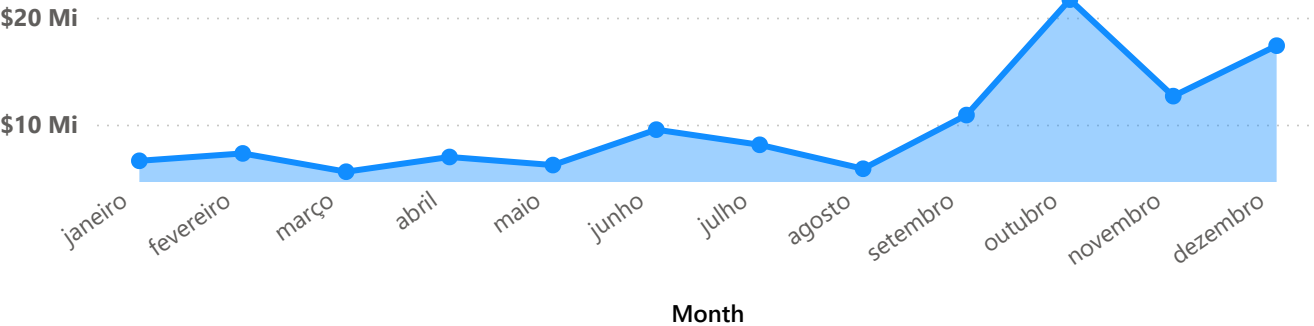
☐ Montana

☐ Paseo

☐ Velo

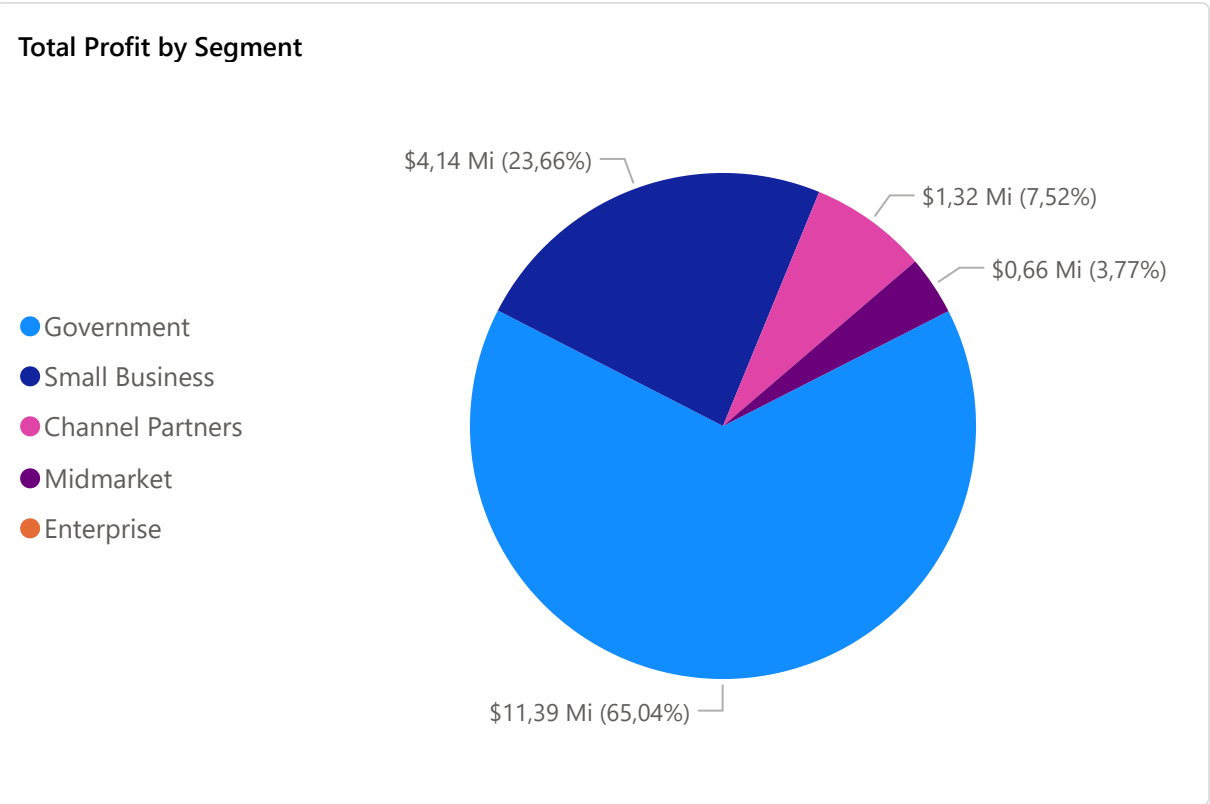
☐ VTT

Total Sales by Month



Product	Units Sold	Average Selling Price
Amarilla	155316	\$ 188.799
Carretera	146847	\$ 148.552
Montana	154198	\$ 165.493
Paseo	338238	\$ 163.421
Velo	162425	\$ 167.432
VTT	168782	\$ 188.183
Total	1125806	\$ 169.609

Distribuição de Lucro, Vendas e Unidade Vendidas por País e Segmento



Total Sales And Total de Units Sold by Country



Total Profit by Country

