



Overall



Vehicle Type



Revenue



Cancellation



Ratings

Date

7/1/2024



7/30/2024



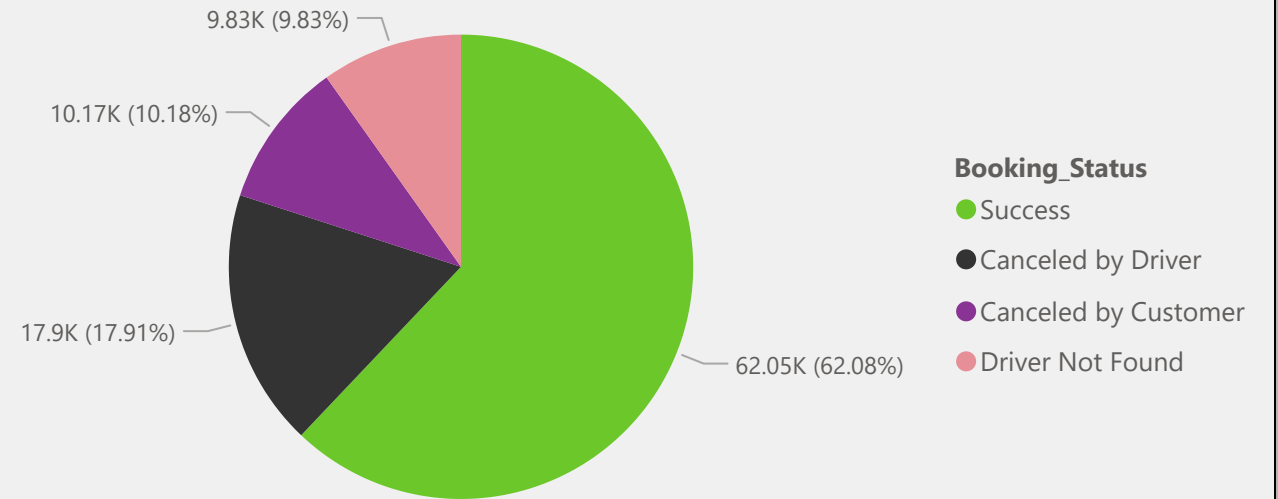
Total Bookings

99952

Total Booking Value

34M

Booking Status Breakdown



Ride Volume Over Time





Overall



Vehicle Type



Revenue



Cancellation



Ratings

7/1/2024



7/30/2024



Vehicle Type	Total Booking Value	Success Booking Value	Avg. Distance Travelled	Total Distance Travelled
 Prime Sedan	8.06M	5.07M	25.00	228K
 Prime SUV	7.68M	4.72M	24.91	217K
 Prime Plus	7.83M	4.88M	25.01	221K
 Mini	7.75M	4.75M	24.99	220K
 Auto	7.82M	4.87M	10.04	89K
 Bike	7.76M	4.84M	24.93	221K
 E-Bike	7.93M	4.90M	25.14	224K



Overall



Vehicle Type



Revenue

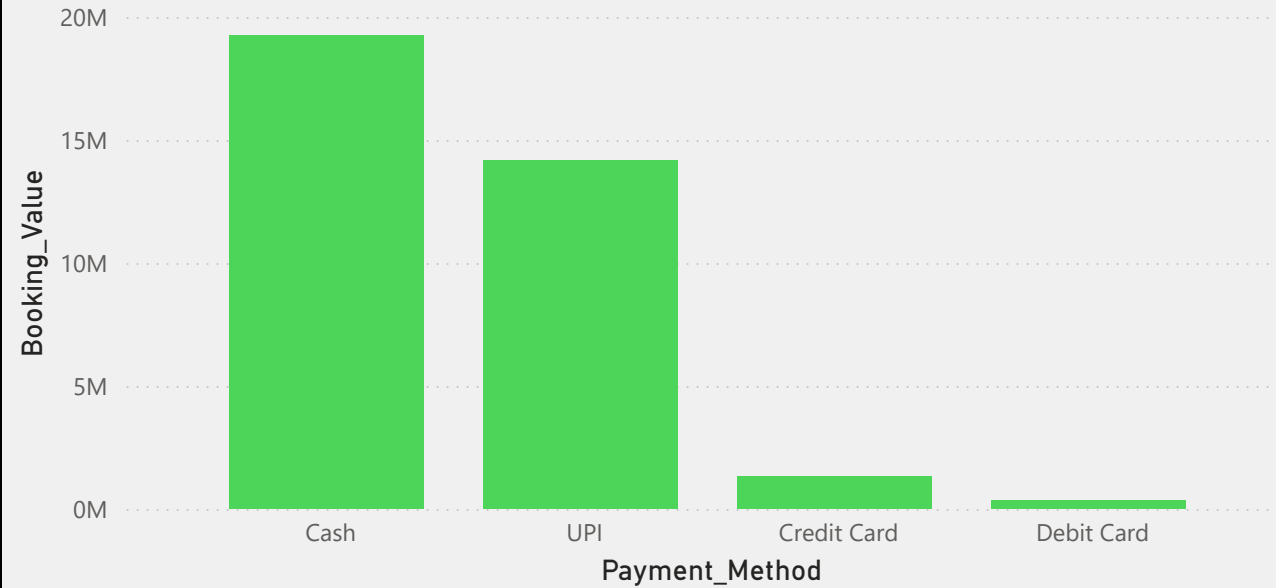


Cancellation



Ratings

Revenue by Payment Method



Date

7/1/2024



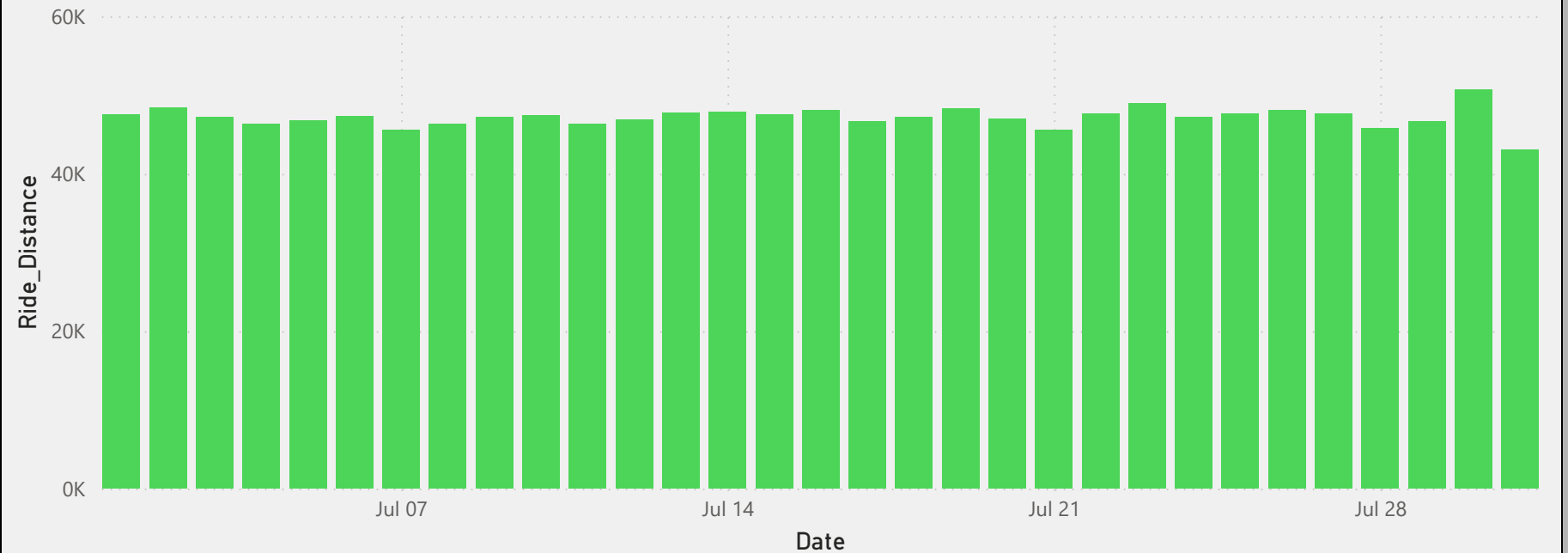
7/31/2024



Top 5 Customers

Customer_ID	Sum of Booking_Value
CID308763	6281
CID353074	6110
CID734557	6177
CID785112	8025
CID836942	6019
Total	32612

Ride Distance Distribution Per Day





Overall



Vehicle Type



Revenue



Cancellation



Ratings

Date

7/1/2024



7/31/2024



Total Bookings

103024

Succeeded Bookings

63967

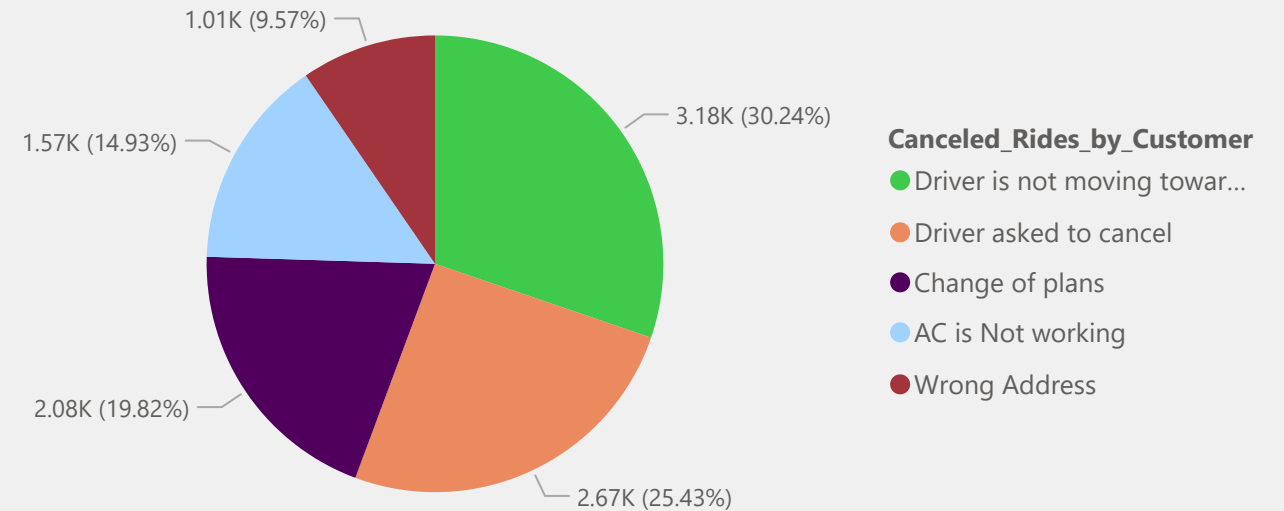
Cancelled Bookings

28933

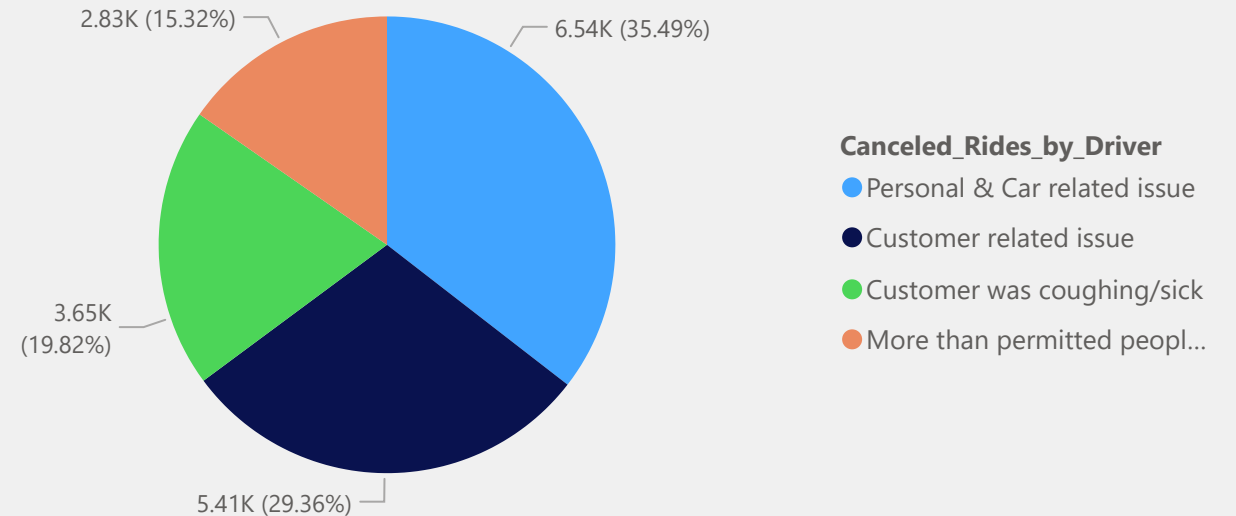
Cancellation Rate

28.08%

Cancelled Rides by Customers



Cancelled Rides by Drivers





Overall



Vehicle Type



Revenue



Cancellation



Ratings

Date

7/1/2024



7/31/2024



### Driver Ratings

Prime Sedan	Prime SUV	Prime Plus	Mini	Auto	Bike	E-Bike
3.99	4.01	4.00	3.99	4.00	3.98	4.01

### Customer Ratings

Prime Sedan	Prime SUV	Prime Plus	Mini	Auto	Bike	E-Bike
4.00	4.00	4.01	4.00	4.00	3.99	3.99